─ LCS100 Series



100W CONVECTION COOLED

The LCS series of regulated output convection cooled AC-DC power supplies are designed to provide a cost effective solution for industrial electronics, technology and household applications. Features include output voltage adjustment, a power 'ON' LED, low stand-by power consumption, output short circuit protection, over current and over voltage protection. Applications include auxiliary power sources, security installations, lighting control, smart home or office control systems, ticketing and vending applications.

Features

- 100W convection cooled
- ITE, industrial and household approvals
- Integrated connector cover
- Class B conducted & radiated emissions
- Input voltage range 85-264VAC
- 300VAC withstand voltage for 5s
- Output voltages from 5V to 48VDC
- Efficiency to 91%
- Short circuit, overvoltage & overload protection
- Conformal coating option
- -30°C to +70°C operating temperature
- 3 year warranty

AC-DC POWER SUPPLIES



Applications





Household

Instrumentatio







Industria Tectronia

Robotics

Technology

Dimensions

5.08" x 3.82" x 1.18" (129.0 x 97.0 x 30.0 mm)

Models & Ratings

Model Number(3)	Output Voltage		Output Current	Ripple & Noise	Efficiency ⁽²⁾	Maximum	Power
Model Number	Nominal	Adjustment Range ⁽⁴⁾	Output Current	pk to pk ⁽¹⁾	Efficiency	Capacitive Load	Power
LCS100US05	5.0V	4.5 - 5.5V	18.0A	100mV	86%	10000µF	90W
LCS100US12	12.0V	10.2 - 13.8V	8.5A	120mV	87%	6000µF	102W
LCS100US15	15.0V	13.5 - 18.0V	7.0A	120mV	87%	3300µF	105W
LCS100US24	24.0V	21.6 - 28.8V	4.5A	150mV	90%	2200µF	108W
LCS100US36	36.0V	32.4 - 39.6V	2.8A	200mV	90%	1000μF	101W
LCS100US48	48.0V	43.2 - 52.8V	2.3A	200mV	91%	470µF	110W

Notes:

- 1. Ripple & noise measured with 20MHz bandwidth and $47\mu F$ electrolytic capacitor in parallel with $0.1\mu F$ ceramic capacitor.
- 2. Typical efficiencies measured at 230VAC full load.
- 3. Add suffix -E to model number to specify conformal coating option, MOQ applies, please contact sales.
- 4. Output power rating must not be exceeded.

─ LCS100 Series

Input

Characteristic	Minimum	Typical	Maximum	Units	Notes & Conditions
	85	115/230	264	VAC	Derate output power linearly from 100% at 115VAC to 80% at 85VAC
Input Voltage - Operating	120		373	VDC	Alternative input. Not to be used in addition to AC input. DC input not included in safety approvals, external DC rated fuse required. Derate output power linearly from 100% at 163VDC to 80% at 120VDC
Input Frequency	47	50/60	63	Hz	
Surge Withstand	300VAC for maximum 5s				
Innut Coment Full Load		3.0		^	115VAC
Input Current - Full Load		1.5		A	230VAC
No Load Input Power			0.3	W	
Inrush Current		35		٨	115VAC cold start at 25°C ambient
inrush Current		65		А	230VAC cold start at 25°C ambient
Earth Leakage Current			0.75	mA	230VAC/50Hz (Typ)
Input Protection	T6.3A / 250VAC Internal fuse fitted in line				

Output

Characteristic	Minimum	Typical	Maximum	Units	Notes & C	onditions
Output Voltage	5		48	VDC	See Models & Ratings table	
1 ::: 10		±2		0/ 5.41.1-	Full land	LCS100US05
Initial Set Accuracy	t Accuracy % Full load ±1	Full load	All other models			
Voltage Adjustment			±10	%		
Minimum Load	0			А	No minimum load required	
Start Up Delay			1	S	115/230VA	C full load
Hold He Time		10			115VAC	
Hold Up Time		55		ms	230VAC	
Drift			±0.03	%	After 20 minutes warm up, 230VAC, 0°C to 50°C	
Line Regulation			±0.5	%	100-264VAC, full load	
Lood Domilation			±1	0/	% 0-100% load	LCS100US05
Load Regulation			±0.5	%0		All other models
Transient Response			10	%	Recovery within 1% in less than 3ms for a 50-75% and 75-50% los step	
Ripple & Noise				mV pk-pk	See Models and Ratings table	
Over/Undershoot			10	%	Full load	
			7.5		LCS100US05	605
			19.2		LCS100US	612
			24.0		LCS100US	
Overvoltage Protection			38.4	VDC	LCS100US	Auto recovery S24
			57.6		LCS100US	536
			60.0		LCS100US	648
Overload Protection	110		200	%	Nominal o	utput current, auto recovery
Temperature Coefficient		±0.03		%/°C		
Short Circuit Protection			5	s	Trip and re	start, auto recovery

Contract Contract ← LCS100 Series

General

Characteristic	Minimum	Typical	Maximum	Units	Notes & Conditions	
Efficiency		90		%	230VAC Full load (see Models & Ratings table)	
Isolation: Input to Output	4000			VAC		
Input to Ground	2000			VAC	Class I construction	
Output to Ground	1250			VAC		
Switching Frequency		65		kHz		
Power Density			4.36	W/in³		
Mean Time Between Failure	300			khrs	MIL-HDBK-217F, Notice 2 +25°C GB	
		0.77 (350)			LCS100US05	
Weight		0.67 (305)	lb(g) All other models			
Case Material	Aluminium chassis with vented galvanized steel cover					
Conformal Coating Option	Acrylic resin, UL94V-0 rated, certified (UL No. E351072), minimum 30µm coating thickness. Add suffix -E to part number					

Environmental

Characteristic	Minimum	Typical	Maximum	Units	Notes & Conditions	
Operating Temperature	-30		+70	°C	See derating curve	
Storage Temperature	-40		+85	°C		
Cooling	Natural convection	Natural convection				
Humidity	5		90	%RH	Non-condensing	
Operating Altitude			5000	m		
Shock and Vibration	Tested according to EN60068-2-27, 10 - 500Hz, 5g (1H) for each X,Y and Z plane					

EMC: Emissions

Phenomenon	Standard	Test Level	Notes & Conditions
Conducted	EN55032	Class B	
Radiated	EN55032	Class B	
Harmonic Current	EN61000-3-2	Class A	

EMC: Immunity

Phenomenon	Standard	Test Level	Criteria	Notes & Conditions
ESD Immunity	EN61000-4-2	3	А	Contact ±6kV / Air ±8kV
Radiated Immunity	EN61000-4-3	3	А	10V/m
EFT	EN61000-4-4	3	А	±2kV
Surge	EN61000-4-5	Installation class 4	А	Line to line ±2kV, line to ground ±4kV
Conducted	EN61000-4-6	3	А	10Vrms
Dips	EN61000-4-11	Dip. 100% (0VAC), 10ms Dip. 100% (0VAC), 20ms Dip. 60% (88VAC), 200ms Dip. 30% (154VAC), 500ms Dip. 20% (176VAC), 5000ms	А	
Interrupt		Int. 100% (0VAC), 5000ms	В	0%, 70%

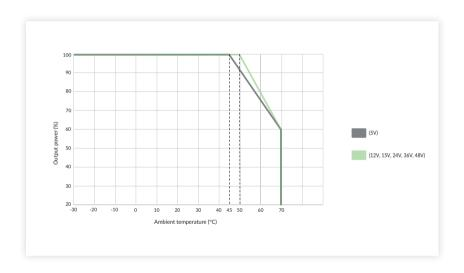
Contract Contract ← LCS100 Series

Safety Approvals

Safety Agency	Standard	Notes & Conditions
UL	UL62368-1	Information Technology
TUV	EN62368-1, EN60335, EN61558	Information Technology and Household
CE	Meets all applicable directives	
UKCA	Meets all applicable legislation	

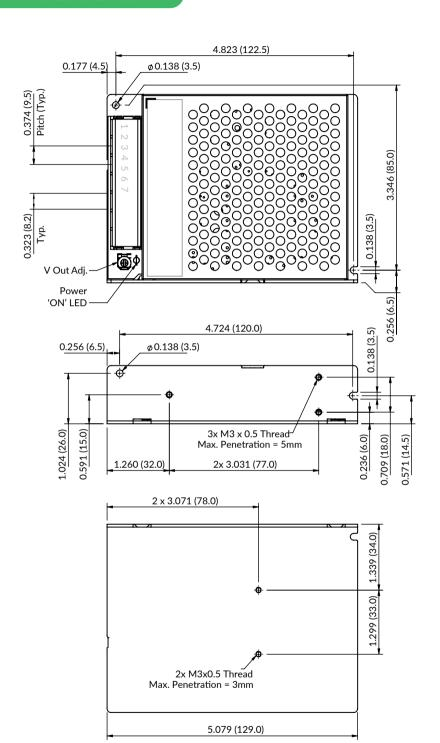
Application Notes

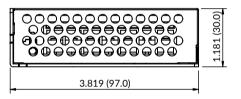
Temperature Derating



─ LCS100 Series

Mechanical Details





Pin-Out			
Pin	Function		
1	AC(L)		
2	AC(N)		
3			
4	-Vo		
5	-Vo		
6	+Vo		
7	+Vo		

Connector torque: M3.5, 0.8Nm

Notes:

- 1. All dimensions are in inches (mm).
- 2. Tightening torque: M3, 0.4Nm fixings
- 3. General tolerances: ±0.039 (±1.00)
- 4. Chassis must be connected to protective earth.