

TE5® > Fast Acting Fuse > 395 Series


395 Series, TE5® Fast-Acting Fuse











Description

The 395 Series TE5® Fuses are fast-acting type, 125V and are designed in accordance to UL 248-14.

Features

- RoHS-compliant, Leadfree and Halogen-free
- Reduced PCB space requirements
- Direct solderable or plug-in versions
- Low internal resistance
- · Shock safe casing

- Vibration resistant
- Available from 0.05A to 6.3A
- Listed to UL/CSA/NMX 248-1 and UL/CSA/NMX 248-14
- Conforms to DENAN's Appendix 3 for the Japanese Market

Agency Approvals

Agency	Agency File Number	Ampere Range		
, (ÚL	E67006	0.05A-6.3A		
PS	JET1896-31007-1005	1A - 5A		

Applications

- · Battery chargers
- Consumer Electronics
- Power supplies
- Industrial controllers

Additional Information



Datasheet



Resources



Samples

Electrical Characteristics

% of Ampere Rating	Opening Time	
200%	60 Seconds, Max.	

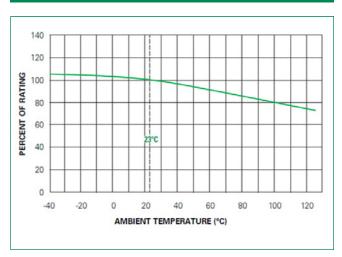
Electrical Characteristics

Amp	Rated	Voltage	Breaking	Nominal Cold Resistance	Voltage Drop	Power Dissipation	Melting Integral	Agency Approvals	
Code	Current	Rating	Capacity	(Ohms)	1.0×l _N max. (mV)	1.0×I _N max. (mW)	10×I _N max. (A²s)	, u j	ŶŜ E
0050	50mA	125V		8.1290	1600	85	0.0001	Х	-
0063	63mA	125V	_	4.6900	1300	85	0.0001	Х	-
0080	80mA	125V		3.6500	1200	100	0.0002	X	-
0100	100mA	125V		7.4910	1100	110	0.0013	X	-
0125	125mA	125V		6.1970	1350	160	0.0019	X	-
0160	160mA	125V		4.2850	1000	150	0.0037	X	-
0200	200mA	125V		2.9780	950	210	0.0075	X	-
0250	250mA	125V		2.3100	900	225	0.0130	X	-
0315	315mA	125V		1.7220	800	255	0.0260	X	-
0400	400mA	125V		0.2200	230	95	0.0150	X	-
0500	500mA	125V	100A	0.1570	220	110	0.0250	X	-
0630	630mA	125V	@125 VAC	0.1180	210	135	0.0450	X	-
0800	800mA	125V		0.0970	200	160	0.0680	X	-
1100	1.00A	125V		0.0710	190	190	0.1300	X	X
1125	1.25A	125V		0.0635	180	225	0.2000	X	X
1160	1.60A	125V		0.0492	170	275	0.3900	X	X
1200	2.00A	125V		0.0412	160	450	0.5300	X	X
1250	2.50A	125V		0.0305	150	375	1.1000	X	X
1315	3.15A	125V		0.0247	140	445	1.9000	X	X
1400	4.00A	125V		0.0193	130	520	3.2000	X	X
1500	5.00A	125V		0.0139	120	600	6.1000	X	X
1630	6.30A	125V		0.0116	115	850	9.7000	X	-

- 1. 1.00 means the number one with two decimal places. 1,000 means the number one thousand
- 2. Resistance is measured at 10% of rated current, 25°C.

TE5® > Fast Acting Fuse > 395 Series

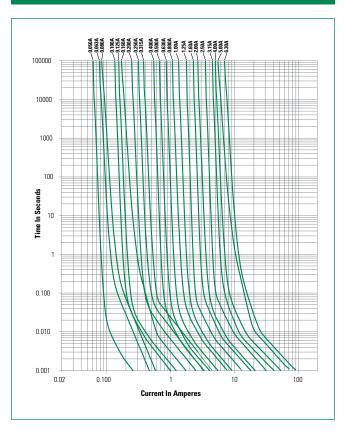
Temperature Re-rating Curve



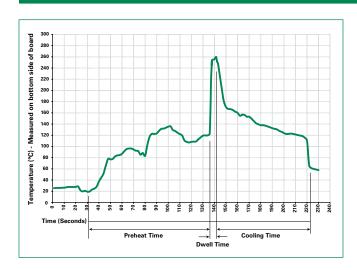
Note:

1. Rerating depicted in this curve is in addition to the standard derating of 25% for continuous operation.

Average Time Current Curves



Soldering Parameters - Wave Soldering



Recommended Process Parameters:

Wave Parameter	Lead-Free Recommendation
Preheat: (Depends on Flux Activation Temperature)	(Typical Industry Recommendation)
Temperature Minimum:	100°C
Temperature Maximum:	150°C
Preheat Time:	60-180 seconds
Solder Pot Temperature:	260°C Maximum
Solder Dwell Time:	2-5 seconds

Recommended Hand-Solder Parameters:

Solder Iron Temperature: 350°C +/- 5°C Heating Time: 5 seconds max.

Note: These devices are not recommended for IR or Convection Reflow process.

Radial Lead Fuses

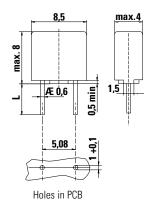
TE5® > Fast Acting Fuse > 395 Series

Product Characteristics

Materials	Base/Cap: Thermoplastic Polyamide PA 6.6, UL 94 V-0 Round Pins: Copper, Tin-plated	
Lead Pull Strength	10 N (IEC 60068-2-21)	
Solderability	260°C, ≤ 3s. (Wave) 350°C, ≤ 1s. (Soldering Iron)	
Soldering Heat Resistance	260°C, 10s. (IEC 60068-2-20) 350°C, 3s. (Soldering Iron)	

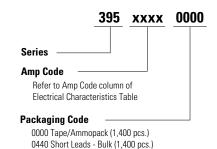
Operating Temperature	-40°C to +125°C (Consider re-rating)		
Climatic Category	-40°C to +85°C/21 days (IEC 60068-1,-2-1,-2-2,-2-78)		
Stock Conditions	+10°C to +60°C RH ≤ 75% yearly average, without dew, maximum value for 30 days-95%		
Vibration Resistance	24 cycles at 15 min. each (IEC 60068-2-6) 10 - 60Hz at 0.75mm amplitude 60 - 2000Hz at 10g acceleration		

Dimensions



Long Leads (L=18.8mm) Short Leads (L=4.3mm)

Part Numbering System



Packaging

Packaging Option	kaging Option Packaging Specification		Quantity & Packaging Code	Taping Width			
395 Series							
Tape and Ammopack	N/A	1,400	0000	N/A			
Short Leads	N/A	1,400	0440	N/A			

Disclaimer Notice - Littelfuse products are not designed for, and shall not be used for, any purpose (including, without limitation, automotive, military, aerospace, medical, life-saving, life-sustaining or nuclear facility applications, devices intended for surgical implant into the body, or any other application in which the failure or lack of desired operation of the product may result in personal injury, death, or property damage) other than those expressly set forth in applicable Littelfuse product documentation. Warranties granted by Littelfuse shall be deemed void for products used for any purpose not expressly set forth in applicable Littelfuse documentation. Littelfuse shall not be liable for any claims or damages arising out of products used in applications not expressly intended by Littelfuse as set forth in applicable Littelfuse documentation. The sale and use of Littelfuse products is subject to Littelfuse Terms and Conditions of Sale, unless otherwise agreed by Littelfuse. Information furnished is believed to be accurate and reliable. However, users should independently evaluate the suitability of and test each product selected for their own applications. Littelfuse products are not designed for, and may not be used in, all applications. Read complete Disclaimer Notice at www.littelfuse.com/disclaimer-electronics.