SFH 2270R

TOPLED® Reverse Gullwing

High Precision Ambient Light Photodiode





Applications

- Industrial Automation (Machine Controls, Light
 Measurement Levelling Barriers, Vision Controls)

Features:

- Package: black epoxy
- Qualifications: The product qualification test plan is based on the guidelines of AEC-Q101-REV-C, Stress Test Qualification for Automotive Grade Discrete Semiconductors.
- ESD: 2 kV acc. to ANSI/ESDA/JEDEC JS-001 (HBM, Class 2)
- Nearly perfect match with Human Eye Sensitivity (V)
- Black coloured TOPLED[®]-package
- Low leakage current

Ordering Information

Туре	Photocurrent 1)	Photocurrent typ.	Ordering Code
	$E_{e} = 0.01 \text{ mW/cm}^{2}; \lambda = 560 \text{ nm};$ V _R = 1 V	$E_{e} = 0.01 \text{ mW/cm}^{2}; \lambda = 560 \text{ nm}; V_{R} = 1$	V
	I _P	l _P	
SFH 2270R	≥ 4.8 nA	5.6 nA	Q65110A9911

Note: corresponds to an illuminance of app. 55 lx



Maximum Ratings $T = 25 \,^{\circ}C$

$T_A = 25 \text{ °C}$			
Parameter	Symbol		Values
Operating Temperature	T _{op}	min.	-40 °C
	- 1-	max.	100 °C
Storage temperature	T _{stg}	min.	-40 °C
	0.9	max.	100 °C
Reverse voltage	V _R	max.	2 V
ESD withstand voltage acc. to ANSI/ESDA/JEDEC JS-001 (HBM, Class 2)	V_{ESD}	max.	2 kV



Characteristics

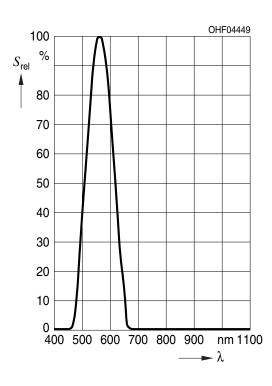
Τ,	=	25	°C
·Α			-

Parameter	Symbol	Values	
Recommended operating range for illuminance	E	typ.	5 100000 lx
Wavelength of max sensitivity	$\lambda_{_{Smax}}$	typ.	560 nm
Spectral range of sensitivity	λ _{10%}	typ.	480 650 nm
Photocurrent $E_v = 1000 \text{ Ix}$; Std. Light A; $V_R = 1 \text{ V}$	۱ _Р	typ.	0.1 µA
Radiant sensitive area	А	typ.	0.16 mm ²
Dimensions of active chip area	L x W	typ.	0.4 x 0.4 mm x mm
Half angle	φ	typ.	60 °
Dark current V _R = 1 V	۱ _R	typ. max.	0.005 nA 0.15 nA
Rise time V _R = 1 V; R _L = 50 kΩ; I _P = 4 μA; white LED	t _r	typ.	6 µs
Fall time $V_R = 1 \text{ V}; \text{ R}_L = 50 \text{ k}\Omega; \text{ I}_P = 4 \mu\text{A}; \text{ white LED}$	t _r	typ.	6 µs
Capacitance V _R = 0 V; f = 1 MHz; E = 0	C ₀	typ.	42 pF
Temperature coefficient of short-circuit current	TC	typ.	0.17 % / K



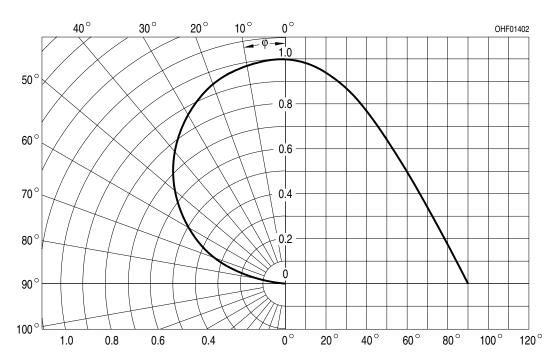
Relative Spectral Sensitivity²⁾

 $S_{rel} = f(\lambda)$



Directional Characteristics²⁾

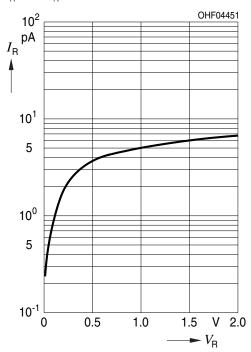
 $S_{rel} = f(\phi)$





Dark Current ²⁾

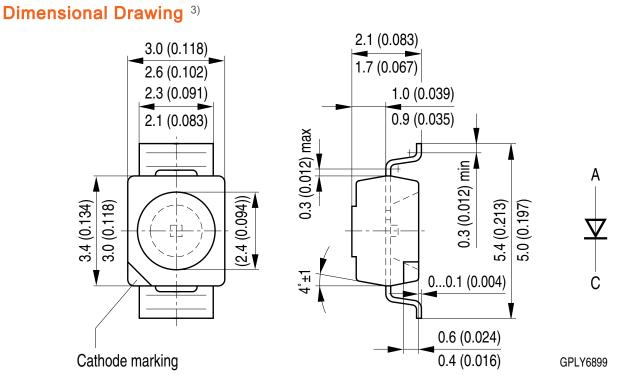
 $I_R = f(V_R); E = 0$



Capacitance ²⁾

C = f (V_R); f = 1MHz; E = 0; T_A = 25°C OHF04450 45 рF C ↓ 35 30 25 20 15 10 5 0 10⁻³ 10⁻² 10⁻¹ 10⁰ V 10¹ - V_R





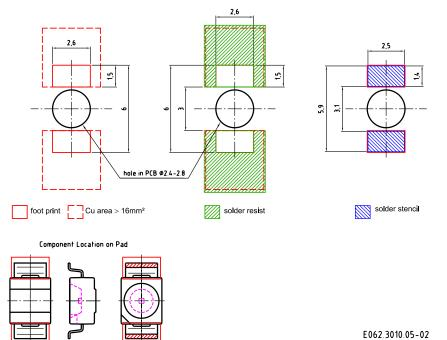
Further Information:

Approximate Weight:	35.0 mg
Package marking:	Cathode

Package marking:



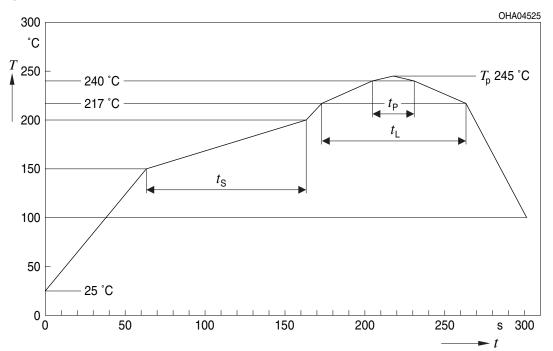
Recommended Solder Pad ³⁾





Reflow Soldering Profile

Product complies to MSL Level 3 acc. to JEDEC J-STD-020E



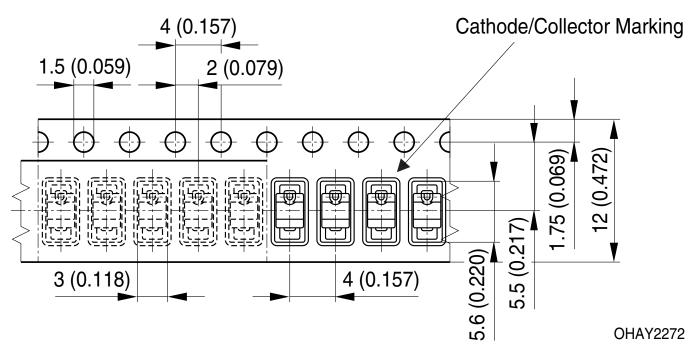
Profile Feature	Symbol Pb-Free (SnAgCu) As			sembly Unit	
		Minimum	Recommendation	Maximum	
Ramp-up rate to preheat ^{•)} 25 °C to 150 °C			2	3	K/s
Time t _s T _{smin} to T _{smax}	t _s	60	100	120	S
Ramp-up rate to peak ^{*)} T_{smax} to T_{p}			2	3	K/s
Liquidus temperature	TL		217		°C
Time above liquidus temperature	t		80	100	S
Peak temperature	T _P		245	260	°C
Time within 5 °C of the specified peak temperature T_p - 5 K	t _P	10	20	30	S
Ramp-down rate* T _P to 100 °C			3	6	K/s
Time 25 °C to T _P				480	S

All temperatures refer to the center of the package, measured on the top of the component

* slope calculation DT/Dt: Dt max. 5 s; fulfillment for the whole T-range

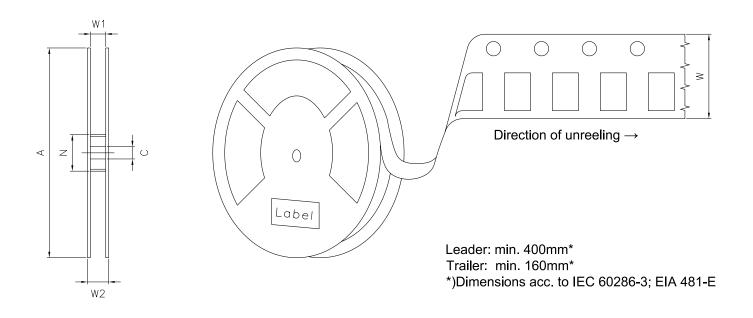


Taping ³⁾





Tape and Reel ⁴⁾

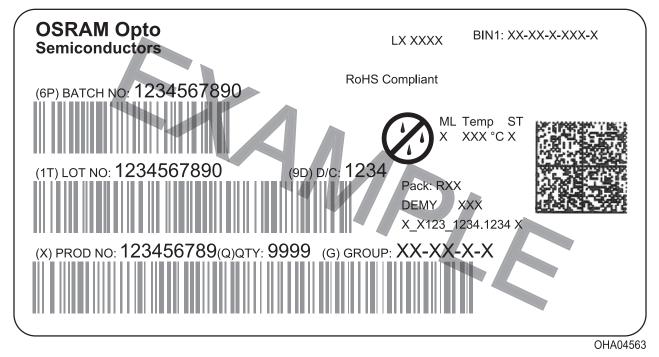


Reel Dimensions

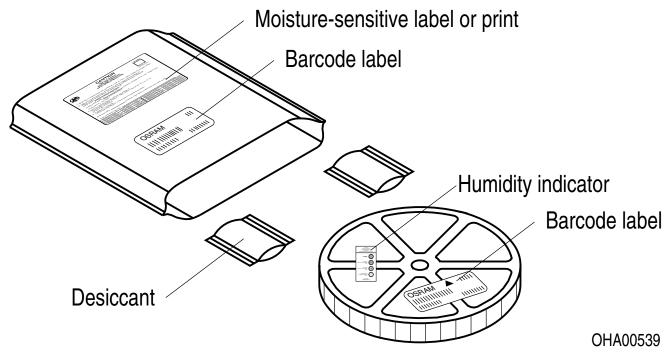
А	W	N _{min}	W ₁	$W_{2 \max}$	Pieces per PU
180 mm	12 + 0.3 / - 0.1 mm	60 mm	12.4 + 2 mm	18.4 mm	2000
330 mm	12 + 0.3 / - 0.1 mm	60 mm	12.4 + 2 mm	18.4 mm	8000



Barcode-Product-Label (BPL)



Dry Packing Process and Materials ³⁾



Moisture-sensitive product is packed in a dry bag containing desiccant and a humidity card according JEDEC-STD-033.



Notes

Depending on the mode of operation, these devices emit highly concentrated visible and non visible light which can be hazardous to the human eye. Products which incorporate these devices have to follow the safety precautions given in IEC 60825-1.

Subcomponents of this device contain, in addition to other substances, metal filled materials including silver. Metal filled materials can be affected by environments that contain traces of aggressive substances. Therefore, we recommend that customers minimize device exposure to aggressive substances during storage, production, and use. Devices that showed visible discoloration when tested using the described tests above did show no performance deviations within failure limits during the stated test duration. Respective failure limits are described in the IEC60810.

For further application related information please visit www.osram-os.com/appnotes



Disclaimer

Attention please!

The information describes the type of component and shall not be considered as assured characteristics. Terms of delivery and rights to change design reserved. Due to technical requirements components may contain dangerous substances.

For information on the types in question please contact our Sales Organization.

If printed or downloaded, please find the latest version on the OSRAM OS website.

Packing

Please use the recycling operators known to you. We can also help you – get in touch with your nearest sales office. By agreement we will take packing material back, if it is sorted. You must bear the costs of transport. For packing material that is returned to us unsorted or which we are not obliged to accept, we shall have to invoice you for any costs incurred.

Product and functional safety devices/applications or medical devices/applications

OSRAM OS components are not developed, constructed or tested for the application as safety relevant component or for the application in medical devices.

OSRAM OS products are not qualified at module and system level for such application.

In case buyer – or customer supplied by buyer – considers using OSRAM OS components in product safety devices/applications or medical devices/applications, buyer and/or customer has to inform the local sales partner of OSRAM OS immediately and OSRAM OS and buyer and /or customer will analyze and coordinate the customer-specific request between OSRAM OS and buyer and/or customer.



Glossary

- ¹⁾ **Photocurrent:** The photocurrent values are measured (by irradiating the devices with a homogenous light source and applying a voltage to the device) with a tolerance of ±11 %.
- ²⁾ Typical Values: Due to the special conditions of the manufacturing processes of semiconductor devices, the typical data or calculated correlations of technical parameters can only reflect statistical figures. These do not necessarily correspond to the actual parameters of each single product, which could differ from the typical data and calculated correlations or the typical characteristic line. If requested, e.g. because of technical improvements, these typ. data will be changed without any further notice.
- ³⁾ **Tolerance of Measure:** Unless otherwise noted in drawing, tolerances are specified with ±0.1 and dimensions are specified in mm.
- ⁴⁾ **Tape and Reel:** All dimensions and tolerances are specified acc. IEC 60286-3 and specified in mm.



Revision History			
Version	Date	Change	
1.5	2020-12-10	Schematic Transportation Box Dimensions of Transportation Box Ordering Information	



SFH 2270R

Published by OSRAM Opto Semiconductors GmbHEU RoHS and China RoHS compliant productLeibnizstraße 4, D-93055 RegensburgEU RoHS and China RoHS compliant productwww.osram-os.com © All Rights Reserved.此产品符合欧盟 RoHS 指令的要求;

按照中国的相关法规和标准,不含有毒有害物质或元素。



e