

SPECIFICATION

Part No. : **ISA.01.A.301111**

Product Name : Wide-band Omni-directional Low Profile 400~470MHz Adhesive

Glass Mount Antenna

For ISM/ TETRA/CDMA 450/ SCADA Family Radio Service/General Mobile Radio Service/Bio-Medical Telemetry

Features : 239mm x 42mm x 11mm 1.5dBi gain, 35%+ efficiency Omni-Directional Stable Wide-band response from 400Mhz to 470MHz Semi-Flexible, Low profile IP67 Waterproof Housing Standard 3 meters RG174 cable Automotive Approved 3M Adhesive SMA (M) Connector ROHS Compliant





1. Introduction

The ISA.01 is an Omni-directional wide-band low profile 400MHz to 470MHz antenna for internal or external applications adhesive mounted on glass.

Its applications are in the automotive industry and telematics. At only 10.5mm thick and 42mm in width, its semi-flexible properties and strong 3M automotive approved double-sided adhesive allows for convenient glass installation. ISA.01 antenna offers exceptionally stable peak gain and efficiency across a very wide bandwidth, tuned to operate optimally on glass, which makes it a unique low frequency solution in low profile form. Unlike our competitors, Taoglas shows full performance data for our antennas. The ISA.01 shows real gain figures and radiation patterns INCLUDING cable losses, tested in state of the art low frequency anechoic chambers. We have invested heavily in research to create a uniquely wide-band UHF antenna with minimum 70MHz bandwidth that can replace expensive externally mounted antenna solutions. The wide-band compared to other narrow-band 20MHz antennas delivers more stable performance in a range of diverse on-glass environments with more resistance to detuning. All low frequency UHF antennas need to be tuned to suit their mounting conditions. For this reason this antenna is tuned to be mounted on glass. (i.e. excluding plastic or metal mounting), so is ideal for vehicles or building windows.

The standard cable is the RG174.

Cable length and connector type are fully customizable

The antenna can be customized for other low frequency bands for a minimum order quantity. Please contact your local sales office. For mounting applications on plastic please use ISA.06. For mounting directly on metal please use our FW series whip antennas.



2. Specification

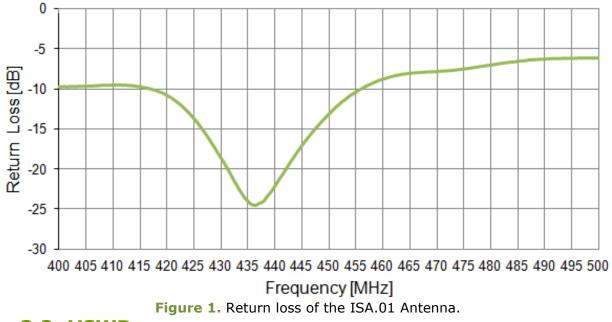
ISM				
Frequency	410MHz	433MHz	450MHz	470MHz
Peak Gain *(dBi)	0.5	1.5	0.8	0
Average Gain *(dB)	-5.0	-4.3	-5.0	-5.0
Efficiency *(%)	30	35	30	30
Return Loss * (dB)	-10.0	<-15.0	-10.0	-8.0
Polarization	Linear			
Impedance	50Ω			
MECHANICAL				
Antenna Dimensions	239*42*10.5mm			
Cable	3m RG174 standard, customizable cable length			
Connector	SMA (M) standard, fully customizable			
Casing	TPR			
Waterproof	Outside Casing – IP65 Internal PCB Antenna - IP67			
ENVIRONMENTAL				
Operation Temperature	-40°C ~ +85°C			
Storage Temperature	-40°C ~ +85°C			
* all measurements were conducted with 3m RG174 cable				

all measurements were conducted with 3m RG174 cable

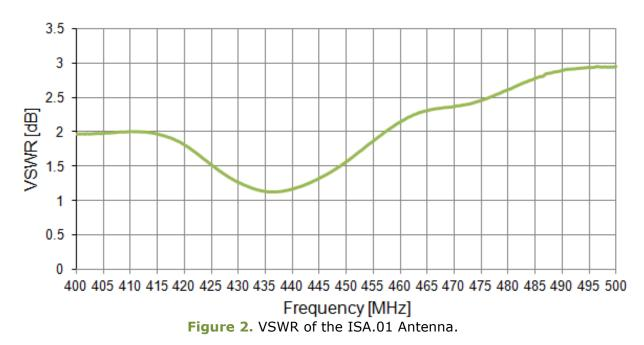


3. Antenna Characteristics

3.1 Return Loss

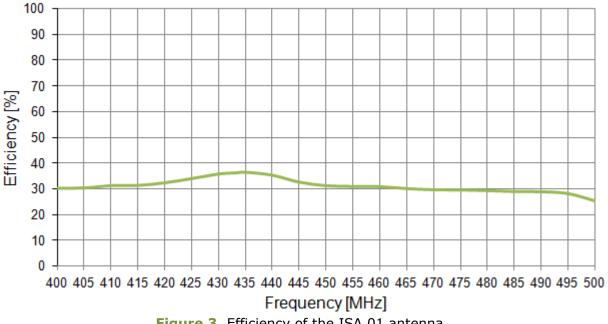


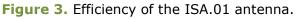


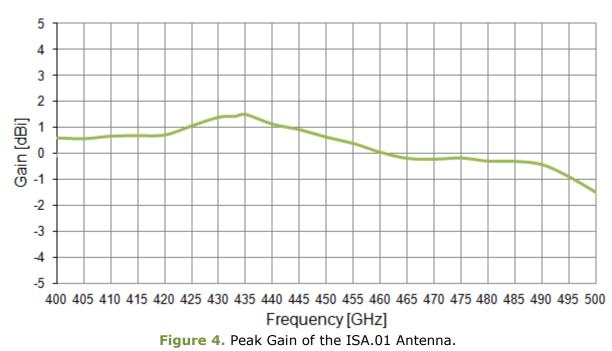




3.3 **Efficiency**

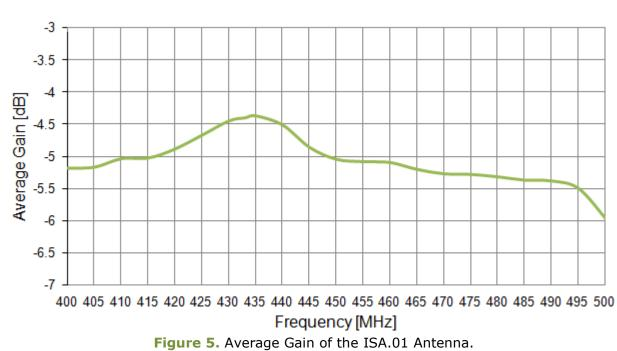






3.4 Peak Gain





3.5 Average Gain



4. 3D Radiation pattern

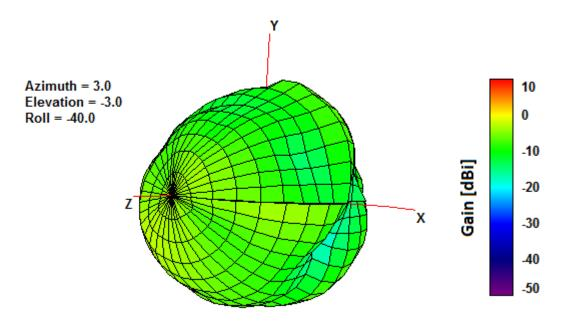
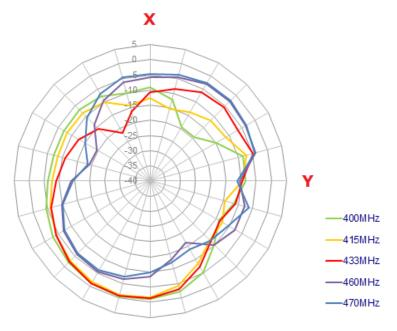


Figure 6. 3D Radiation Pattern at 433 MHz of the ISA.01 Antenna.

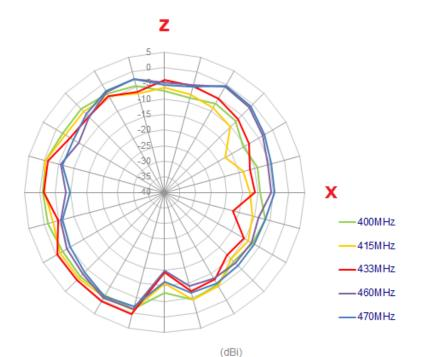


5. 2D Radiation patterns 5.1 XY Plane Radiation



(dBi)

5.2 XZ Plane Radiation





5.3 YZ Plane Radiation

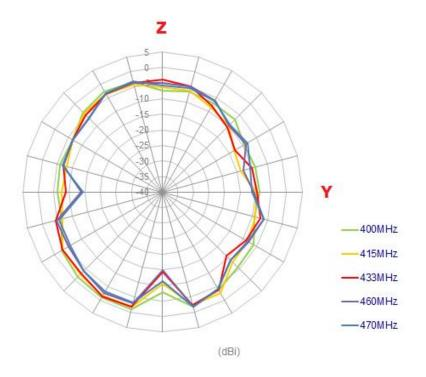


Figure 7. 2D Radiation Pattern of the ISA.01 Antenna.



6 ISO NO: ED#-12-8-0567 5 4 3 2 1 REV ZONE DESCRIPTION ENG APPROVED ISSUED DATE <Release> ALL Initial Design Joanna 2012/09/20 Jason Amend P/N Sandy Joanna 2014/04/29 ∕₽ 82 G ALL Molify the hausing material & takenance (ICR-18-8-017) 2018/12/17 G Rachel A Joey Top View Side View 41.8±2.5 10.5±1.5 F 2 (1)SMA(M) ST Ε Ε 4 9±3.5 38. 8.4±0.35 1/4"-365UN\$-2B D D HEX 00 6.1±1.5▲ Detail A Scale:4:1 🛦 С С 6 J<u>0</u>±180 4 $\langle \cdot \rangle$ В OTY B Nome P/N Material Finish Housing-Top 0001129000020 TPU Black 1 Щ 0010128000020A 3M Double Side Adh 3M 1600T 11 White Line 2 1 "A" 3 Heat Shrink Tube 001315C020000A A PE Black 1 **A**17 ISA.01 Label 0010121010017A 4 **Gloss Silver PET** Silver 1 5 SMA(M)ST 20021260000024 Brass Au Platea 1 RG174 Coaxial Cable 301315C000000A PVC Black 1 6 UNLESS OTHERWISE SPECFIED TOLERANCES ON: DATE: 2012/09/20 MAT'L: REV TAOGLAS. UNIT: mm FINISH: TW D .X± 0.2 .XX± 0.1 .XX± 0.05 С Α (X.± 0.5 SCALE: 1/2TITLE. : 400~470Mhz I—Bar Adhesive 0.3 DRAWN BY: CUSTOMERS SIGNATURE / DATE APPROVED BY: CHECKED BY: Antenna with 3M RG-174 SMA(M) Joanna Wayne Jason PART NO. : ISA.01.A.301111 4 3 6 5 2



Taoglas makes no warranties based on the accuracy or completeness of the contents of this document and reserves the right to make changes to specifications and product descriptions at any time without notice. Taoglas reserves all rights to this document and the information contained herein.

Reproduction, use or disclosure to third parties without express permission is strictly prohibited.

Copyright © Taoglas Ltd.