

SPECIFICATION

Part No. : **MA303.A.LB.002**

Product Name : MA303 SAUCER Magnetic Mount

GPS/GLONASS and Cellular 2G/3G 2in1

Combination Antenna

Features : IP65 – Water Resistant

- GPS/GLONASS - High gain LNA up to 31dB

- Cellular 2G/3G - 850/900/1800/1900/2100 MHz

Low Profile, Robust and Stylish Design

Magnetic Mounted

IP65 Rated

58.15mm x 56.2mm x 16.8mm

Cable: 1 meter RG174 Connector: SMA(M)

RoHS & REACH Compliant





1. Introduction

The MA303 SAUCER antenna is a combination small form factor high performance GPS/GLONASS and 2G/3G Cellular GSM/GPRS/CDMA/ PCS/DCS/ WCDMA/UMTS antenna to simplify remote monitoring and fleet management worldwide.

It comes with magnetic mount as standard. An internal O-ring meets IP-65 waterproof standards. With the strongest GPS/GLONASS and Cellular antenna design team in the industry and rigorous testing Taoglas offers guaranteed performance with your system and your environment. A front end SAW helps prevent LNA compression and burn out from nearby high power wireless transmissions. It also reduces radiated spurious emission failures in certification. An integrated strain resist helps prevent cable damage from accidental tension on the cable.

The standard MA303 version comes with 1 metres RG174 cable and SMA(M) connectors for both GPS/GLONASS and Cellular feeds. Cables and connectors are customizable upon request. Due to typical RF losses, 1 metre cable length is optimal, it is not recommended to use longer than 3 metre cables. Contact your regional Taoglas sales office for more details.

Features

GPS/GLONASS

- High LNA Gain up to 31 dB
- Antenna Gain -1 dB
- Miniaturized to 56.2 x 16.8 mm
- Low Noise Figure 2.8 dB typ. for GPS

3.2 dB typ. for GLONASS

Ultra-Low Power Consumption 7~10mA typ. (at 3.3V DC)

Cellular

- Advanced 2G/3G cellular antenna GSM/GPRS/CDMA/PCS/DCS/WCDMA/UMTS/HSPA
- GSM850: 824~896MHz, GSM900: 880~960MHz,
- DCS: 1710~1880MHz, DCS: 1850~1990MHz
- UMTS/WCDMA/HSPA: 1920~2170MHz

Other

- IP65 Water Resistant due to Internal O-Ring Structure
- Quality textured covert design. Low profile.
- ABS housing
- Optional cables and connectors
- ROHS Compliant



2. Specification

2G/3G Antenna									
	GSM850	GSM900	DCS	PCS	WCDMA I / UMTS				
Frequency (MHz)	824~894	880~960	1710~1880	1850~1990	1920~2170				
In Free Space									
Peak Gain (dBi) *	-1.48	-3.01	1.36	0.94	1.04				
Average Gain (dBi) *	-5.21	-6.54	-3.63	-4.46	-4.37				
Efficiency (%)*	30.75	'5 22.19		35.91	36.71				
On 30cmX30cm Ground Plane									
Peak Gain (dBi) *	-0.08	-0.43	-1.32	0.43	-0.28				
Average Gain (dBi) *	-6.05	-6.65	-7.96	-6.82	-6.81				
Efficiency (%)*	25.43	22.10	0 16.03 21.		22.03				
	On the Glass Base								
Peak Gain (dBi) *	-2.56	-2.56 -3.31 1.24 0.32							
Average Gain (dBi) *	-6.63	-7.66	-3.88	-4.48	-4.31				
Efficiency (%)*	21.76	17.45	40.96	35.85	37.66				
Return loss (dB) *			< -5						
Polarization		Linear							
Impedance	50Ω								
Cable	1m RG174 standard, fully customizable								
Connector	SMA(M), standard, fully customizable								
Maximum Input Power	5W								



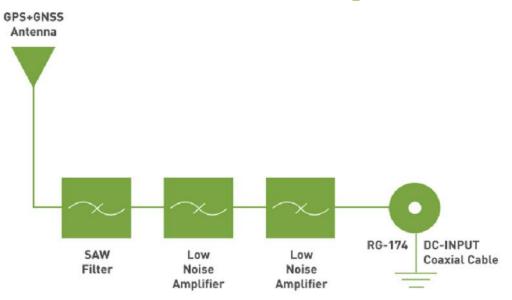
	GPS-GLONASS						
Center Frequency	GPS:1575.42±3 MHz GLONASS:1602±3 MHz						
Gain	-1 dBic typ.						
VSWR	1.92:1 Max						
Impedance	50Ω						
Antenna Patch Size	25x25x4mm						
Cable	1m RG174 standard, fully customizable						
Connector	SMA(M), standard, fully customizable						
LNA Electrical Properties							
Center Frequency fc	GPS:1575.42±3 MHz GLONASS:1602±3 MHz						
Impedance	50 Ω Nominal						
VSWR	< 1.92:1						
Return Loss	10 dB Min.						
Gain	31 dB Min. @3.3V						
DC Power Input	3.3V						
Noise Figure @3.3V	1.5dB						
Power Consumption	1~18mA						

MECHANICAL								
Antenna Dimensions	nsions 58.15mm x 56.2mm x 16.8mm							
Casing	UV Resistant ABS							
Waterproof	IP65							
O-Ring	Embedded for Waterproof							
Weight	130g							
Mounting	Magnetic							
Magnetic Puling Force	Horizontal :1.07kgf Vertical : 1.58kgf							
ENVIRONMENTAL								
Operation Temperature	-40°C to 85°C							
Storage Temperature	-40°C to 90°C							
Humidity	Non-condensing 65°C 95% RH							



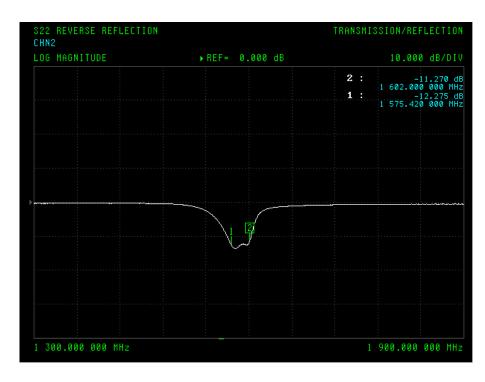
3. GPS/GLONASS Antenna

3.1 GPS/GLONASS Antenna Block Diagram






3.2 GPS/GLONASS Antenna Return Loss

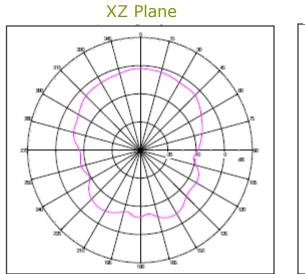


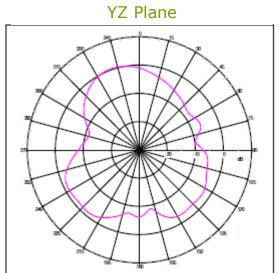


3.3 GPS/GLONASS Antenna Radiation Patterns



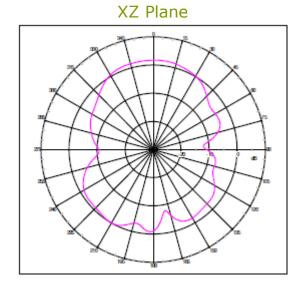
1575.42MHz

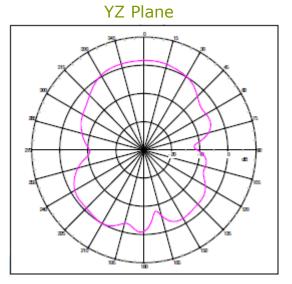






1602MHz



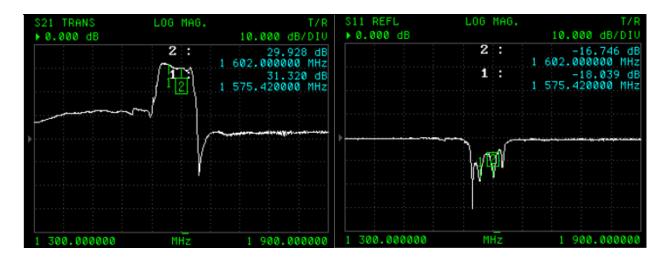


3.4 GPS/GLONASS Antenna Gain Chart

Frequency(MHz)	Gain @Zenith(dBic)	Efficiency (%)
1575.42	-0.2	40
1602	1.0	60



3.5 GPS/GLONASS LNA S21 & S22 Parameter Results

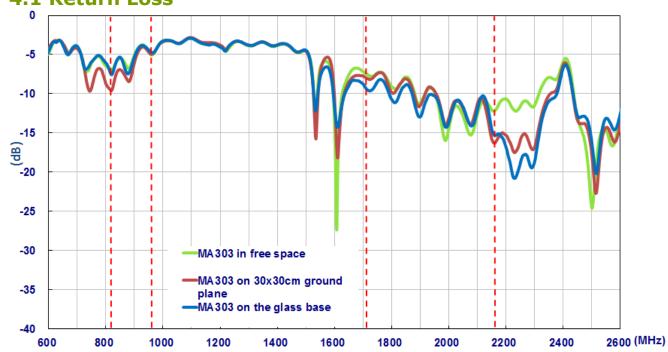


Test Item	Test Result				
Gain @3.3V	31 dB@ 1575.42 MHz 29dB@1602MHz				
Return Loss @3.3V	<-10dB				
Noise Figure @3.3V	2.8 dB@ 1575.42 MHz 3.2dB@1602MHz				
Current consumption @3.3V	7~10 mA				

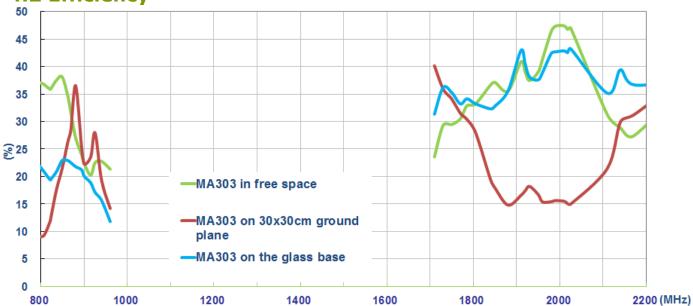


4. Cellular Antenna

4.1 Return Loss

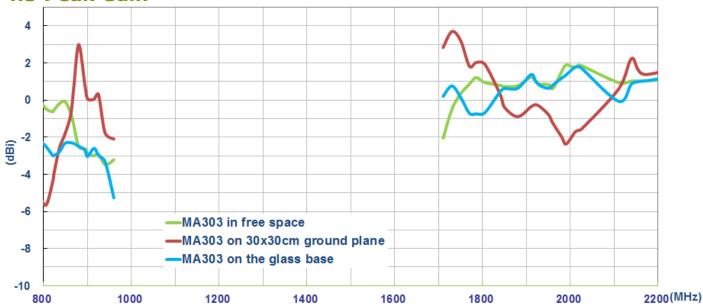


4.2 Efficiency





4.3 Peak Gain




4.4 Average Gain







4.5 Measurement SetupWe measured the MA303 antenna in ETS Anechoic Chamber, there are three different measured methods as follows,



In Free Space



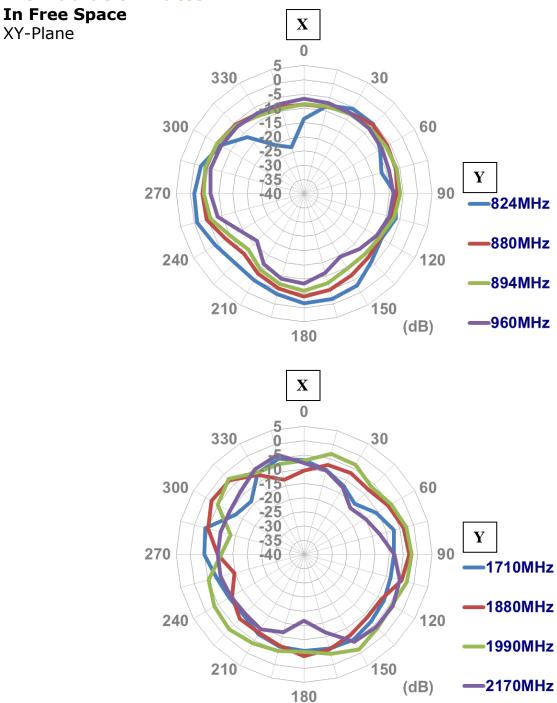
On 30cmX30cm Ground Plane



On the Glass Base

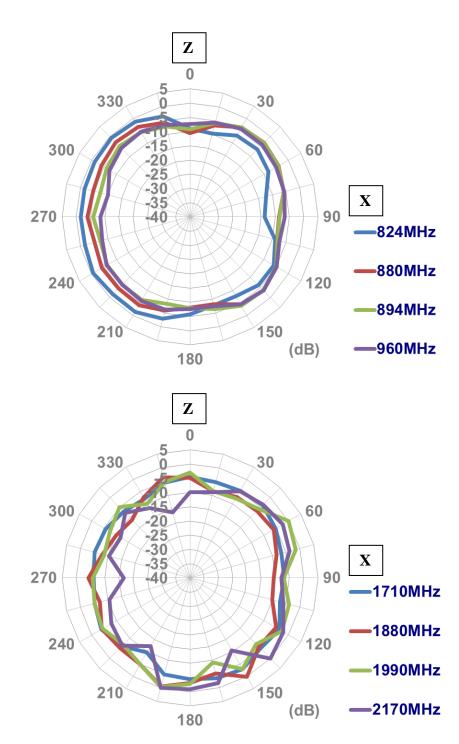


4.6 Radiation Pattern



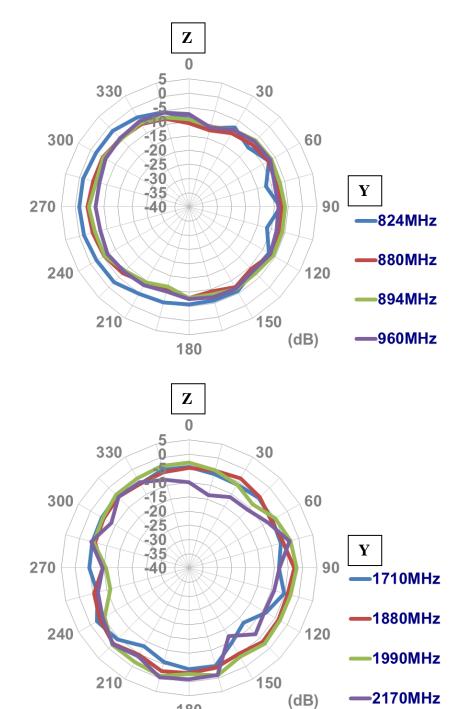






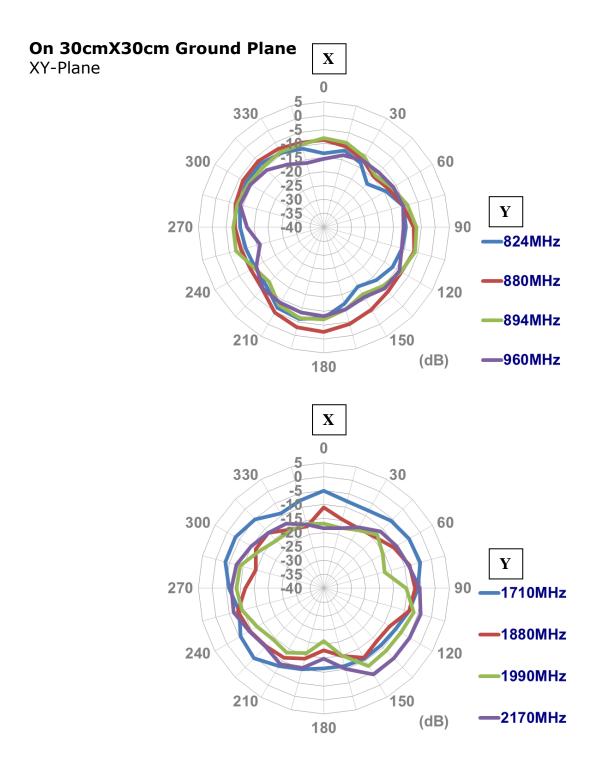






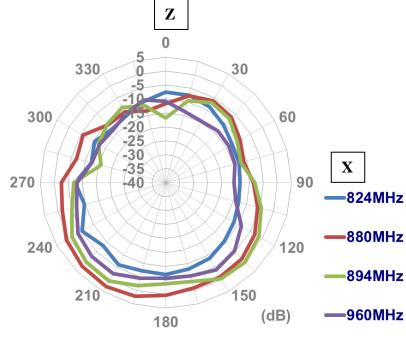
180

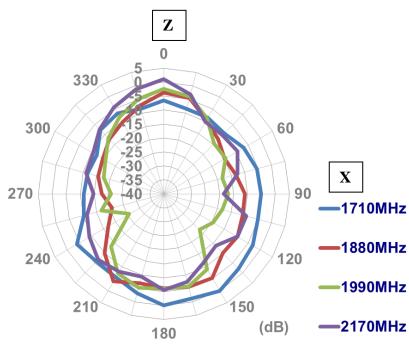






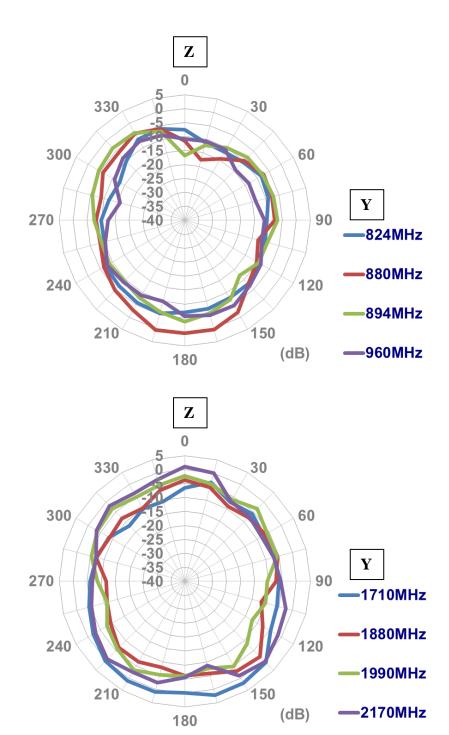




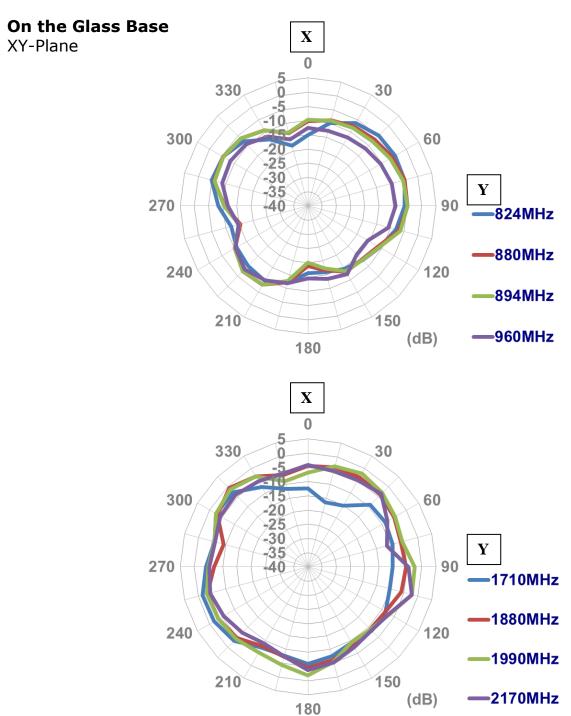








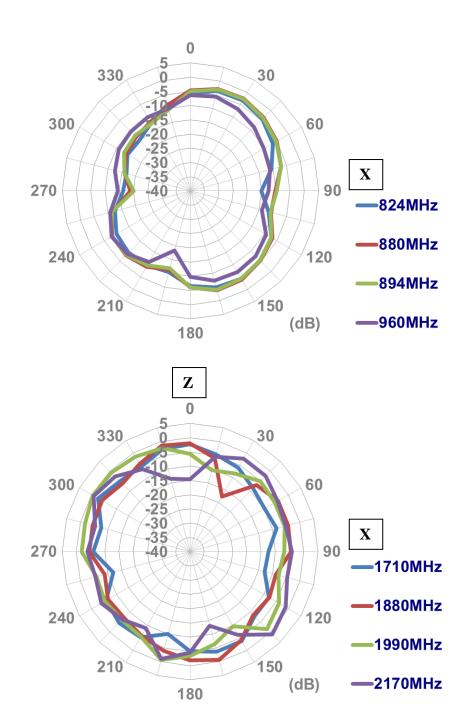






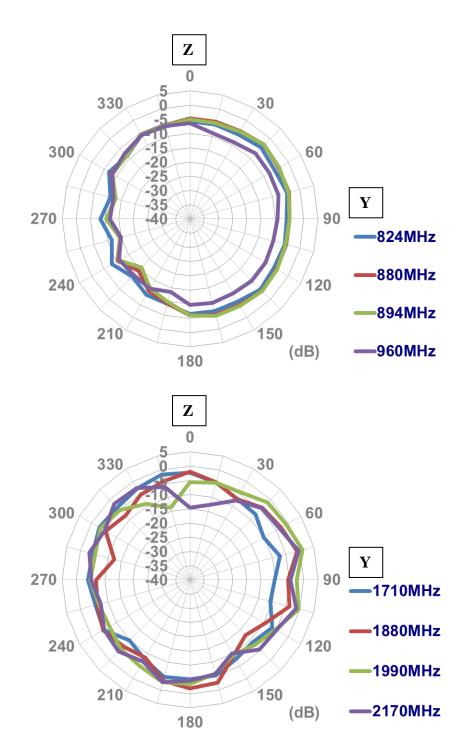
 \mathbf{Z}

XZ-Plane



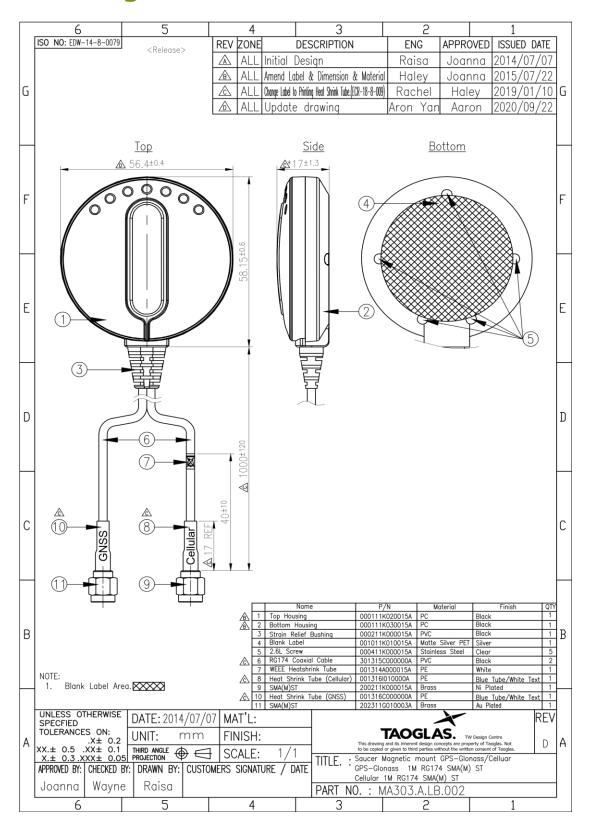






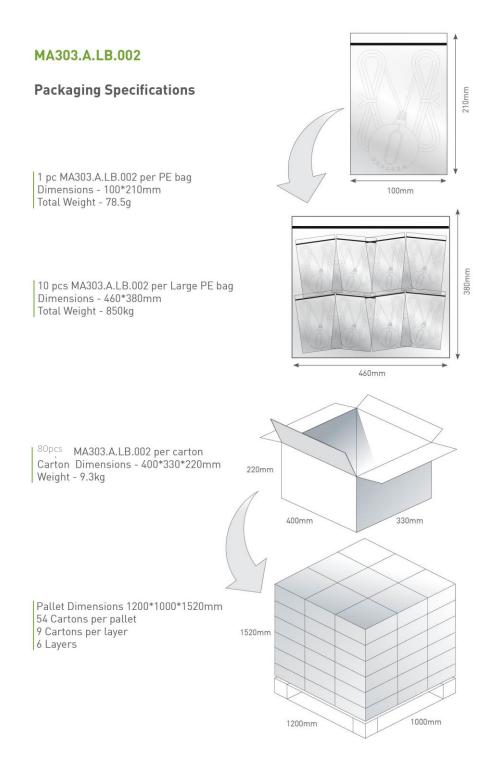


5. Drawing





6. Packaging





7. Magnetic Pulling Force

7.1 Testing Setup







7.2 Testing Results

7.2.1 Horizontal Pull Force Magnetic Bond Break Test

Distance(mm)	0.5	1.0	1.5	2.0	2.5	3.0	3.5	4.0	4.5	5.0
Pulling force(Kgf)	0.10	0.17	0.28	0.33	0.38	0.40	0.47	0.58	0.68	0.77
Distance(mm)	5.5	6.0	6.5	7.1	7.5	8.0	8.5	9.0	9.5	10.0
Pulling force(Kgf)	0.82	0.89	0.98	1.07	0.94	0.94	0.94	0.93	0.96	0.95

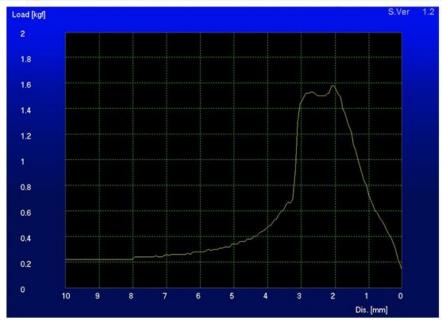


Maximum Force : 1.07kgf



7.2.2 Vertical Pull Force Magnetic Bond Break Test

Distance(mm)	0.5	1.0	1.5	2.1	2.5	3.0	3.5	4.0	4.5	5.0
Pulling force(Kgf)	0.47	0.72	1.19	1.58	1.50	1.45	0.62	0.47	0.38	0.34
Distance(mm)	5.5	6.0	6.5	7.0	7.5	8.0	8.5	9.0	9.5	10.0
Pulling force(Kgf)	0.30	0.28	0.26	0.26	0.24	0.23	0.22	0.22	0.22	0.22



Maximum Force: 1.58kgf

Taoglas makes no warranties based on the accuracy or completeness of the contents of this document and reserves the right to make changes to specifications and product descriptions at any time without notice. Taoglas reserves all rights to this document and the information contained herein.

Reproduction, use or disclosure to third parties without express permission is strictly prohibited.

© Taoglas