# IndustrialNet<sup>™</sup> M12 X-Code to RJ45 **Panel Mount Adapters**

# SPECIFICATION SHEET

**ICAM12XRJS** 

ICAM12X90RJS

ISX6004AYL-LED

IndustrialNet<sup>™</sup> M12 X-Code to RJ45 Panel Mount Adapters

IndustrialNet<sup>™</sup> Category 6 S/FTP

Copper Cable – Flame Retardant, Halogen-Free

4-pair. color red: ISX6004ARD-LED

Straight

adapter:

adapter:

90° angled

4-pair, color

yellow:

# specifications

Electrical/mechanical

performance:

IEC compliance:

IP compliance:

UL compliance:

Configuration:

Cable Access:

Packaging:

status:

RoHS compliancy

Temperature rating:

M12 X-code to RJ45 industrial adapters shall be applicable for use in manufacturing as well as other industrial environments and shall meet or exceed the requirements of the ANSI/TIA-568-C.2 Category 6A, ISO 11801 Class E<sub>A</sub>, IEC 61076-2-109 and ODVA Ethernet/IP^, PROFINET, and CC-Link standards. The adapter is available in straight and angled versions. The adapter shall incorporate an ingress protection rating of IP20 on the RJ45 side and IP67 on the M12 side when mated.

1 unit per polyethylene bag, 15 units per carton

# technical information

<u></u> PRQFU <sup>®</sup> NET	°CC-Link





on the M12 side when mated.	IndustrialNet <sup>™</sup> Category 5e SF/ UTP Copper Cable – TPE Jacket
A A	<i>CM 4-pair,</i> <i>color teal:</i> ISFCH5C04ATL-XG
formation	IndustrialNet <sup>™</sup> Category 6A/6/5e RJ45 Field Terminable Plug
Exceeds channel requirements of ANSI/TIA-568-C.2 Category 6A and ISO 11801 Class $E_A$ at swept frequencies up to 500 MHz;	Field terminable plug: ISPS688FA
meets the requirements of the ODVA EtherNet/IP <sup>^</sup> , PROFINET and CC-Link standards	IndustrialNet <sup>™</sup> M12 X-Code Field Terminable Plug
Meets IEC 61076-2-109	Field terminable plug: ISPS6A88MFA
Rated IP20 (RJ45) and IP67 (M12 side)	1.2
Compliant	IndustrialNet <sup>™</sup> Category 5e Shielded 600 V-Rated Patch Cords
Compliant	CM/CMX, color Teal: ISTPHCH1MTL*
Operating -25°C to 80°C (-13°F to 176°F)	IndustrialNet <sup>™</sup> DIN Rail Mount Patch Panel
Storage -40°C to 85°C (-40°F to 185°F)	<i>8-port:</i> CDPP8RG
Connector 1 - RJ45 Jack, Connector 2 - M12 Jack	Mini-Com <sup>®</sup> DIN Rail Mount Adapter
Angled/Straight	1-port: CADIN1IG**

## key features and benefits

PA UL V0 housing with 360° shielding:	Ensures secure data transmission in high noise (EMI/RFI) environments for optimal performance
Field attachable:	Can be terminated without any special tools for fast installation
Suitable for harsh environments:	Withstands light wash down situations and operates in an extended temperature range for use in demanding applications

\* For other lengths, change the length designation (1M) of the part number to the desired length (0.3M, 0.6M, 2M, 3M, 5M, or 10M); to designate color, replace TL (Teal) suffix with BL (Black), RD (Red), or YL (Yellow). For example, the part number of a 2-meter teal patch cord is ISTPHCH2MTL.

\*\* For standard colors other than International Gray, replace IG in part number with BL (Black), EI (Electric Ivory), IW (Off White), or WH (White).

^EtherNet/IP is a trademark of ODVA

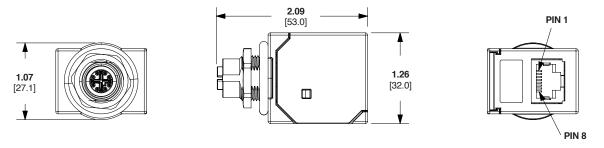
## applications

The IndustrialNet<sup>™</sup> M12 X-Code to RJ45 Panel Mount Adapter connects the M12 industrial Ethernet with the RJ45 network. A key component to the overall industrial Ethernet application, the adapter is the interface that protects the integrity of the Ethernet data transfer from the switch or PLC out to the devices or up to the horizontal plant backbone. The adapter is fully shielded for use in high noise (EMI/RFI) environments and is appropriate for data transmissions up to 10 Gb/s per IEEE802.3an.

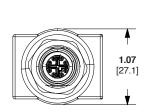
# IndustrialNet<sup>™</sup> M12 X-Code to RJ45 Panel Mount Adapters

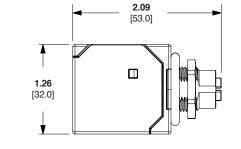
## Dimensions

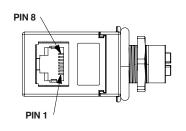
### ICAM12XRJS - Industrial M12 X-Code, 8 pin Female to RJ45 Cat 6A Jack Straight



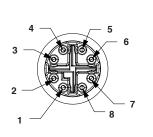
#### ICAM12X90RJS - Industrial M12 X-Code, 8 pin Female to RJ45 Cat 6A Jack 90-Degree



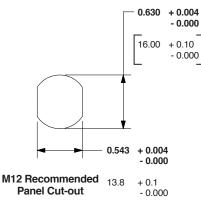


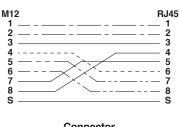


#### Pin Assignments and Recommended M12 Panel Cut-Out



**Pin Assignments** Front View





Connector Diagram

Dimensions are in inches. [Dimensions in brackets are metric.]

WORLDWIDE SUBSIDIARIES AND SALES OFFICES

PANDUIT AUSTRALIA PTY. LTD. Victoria, Australia

PANDUIT US/CANADA PANDUIT EUROPE LTD. Phone: 800.777.3300 London, UK Phone: 44.20.8601.7200

PANDUIT SINGAPORE PTE. LTD. Republic of Singapore Phone: 65.6305.7575

PANDUIT JAPAN Tokyo, Japan Phone: 81.3.6863.6000

PANDUIT LATIN AMERICA Guadalajara, Mexico Phone: 52.33.3777.6000

Phone: 61.3.9794.9020

For a copy of Panduit product warranties, log on to www.panduit.com/warranty



Visit us at www.panduit.com/ia

iai@panduit.com

©2019 Panduit Corp. ALL RIGHTS RESERVED. COSP413--WW-ENG 3/2019