
J Series[®] 2835 6-V, 9-V & 18-V LEDs



PRODUCT DESCRIPTION

J Series[®] LEDs extend Cree's industry-leading portfolio of lighting-class LEDs to a broader set of applications. The J Series 2835 LEDs combine high efficacy and excellent value in a reliable package. The J Series 2835 LEDs are optimized for low-density lighting applications where high efficacy and smooth appearance are critical, such as downlights, troffers, and panel lights.

FEATURES

- Industry-compatible size : 2.8 x 3.5 x 0.7 mm
- 6-V, 9-V & 18-V configurations
- Flux binned at 25 °C, chromaticity binned at 85 °C
- 6500 K-2200 K ANSI CCTs available
- 70, 80 & 90 CRI minimum available at 6500 K-2700 K
- 80 & 90 CRI minimum available at 2200 K
- · RoHS and REACh compliant
- UL[®] recognized component (E495478)

PRODUCT SUMMARY	
------------------------	--

	Power Test		Test	Typical	4000 K	4000 K, 70 CRI		3000 K, 80 CRI	
Product	Class	Temperature	Current	Forward Voltage	Typical Flux	Typical Efficacy	Typical Flux	Typical Efficacy	Maximum Current
JK2835 6-V P Class	1.0 W	25 °C	150 mA	6.07 V	162 lm	178 LPW	146 lm	160 LPW	240 mA
JK2835B 6-V W Class	1.0 W	25 °C	150 mA	6.35 V	143 lm	150 LPW	131 lm	138 LPW	200 mA
JK2835B 9-V W Class	1.0 W	25 °C	100 mA	9.15 V	139 lm	152 LPW	124 lm	136 LPW	120 mA
JK2835 18-V X Class	1.0 W	25 °C	50 mA	18.2 V	132 lm	145 LPW	119 lm	131 LPW	60 mA



J Series[®] Products are sold exclusively by Cree Venture LED Company Limited ("Cree Venture"), regardless of geography. Any orders for J Series Products that are submitted to Cree LED or any of its other subsidiaries will be directed to Cree Venture for acknowledgment and order fulfillment.

Cree LED / 4400 Silicon Drive / Durham, NC 27703 USA / +1.919.313.5330 / www.cree-led.com

© 2019-2021 Cree LED. The information in this document is subject to change without notice. Cree[®] and the Cree logo are registered trademarks, and the Cree LED logo is a trademark, of Wolfspeed, Inc. J Series[®] is a registered trademark of Cree LED. UL[®] and the UL logo are registered trademarks of UL LLC. J Series products are marketed by Cree LED for the benefit of Cree Venture LED Company Limited.

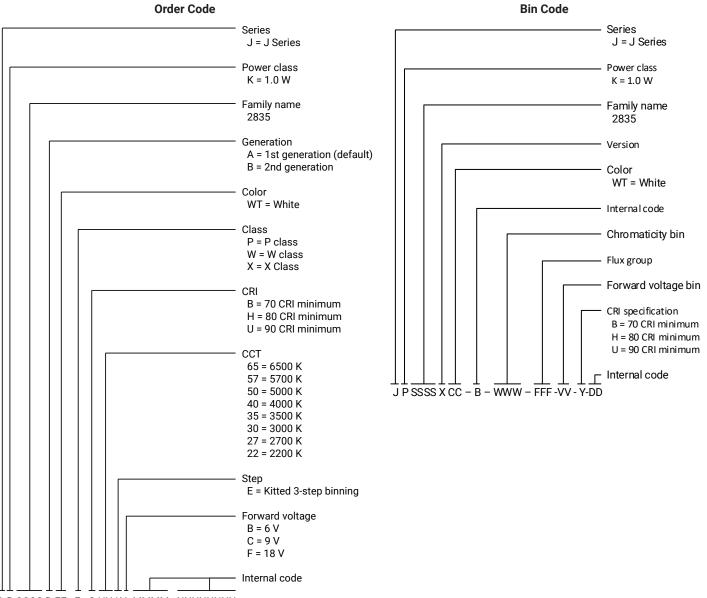
TABLE OF CONTENTS

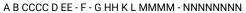
Order Code & Bin Code Formats	3
Characteristics - JK2835 6-V P Class	4
Operating Limits - JK2835 6-V P Class	4
Flux Characteristics, Order Codes and Bins - JK2835 6-V	
P Class	5
Relative Luminous Flux vs. Current - JK2835 6-V P Class	6
Electrical Characteristics - JK2835 6-V P Class	6
Relative Chromaticity vs. Current - JK2835 6-V P Class	7
Relative Chromaticity vs. Temperature - JK2835 6-V P Class	7
Characteristics - JK2835B 6-V W Class	8
Operating Limits - JK2835B 6-V W Class	8
Flux Characteristics, Order Codes and Bins - JK2835B 6-V	
W Class	9
Relative Luminous Flux vs. Current - JK2835B 6-V W Class 1	0
Electrical Characteristics - JK2835B 6-V W Class 1	0
Relative Chromaticity vs. Current - JK2835B 6-V W Class 1	1
Relative Chromaticity vs. Temperature - JK2835B 6-V W Class . 1	1
Characteristics - JK2835B 9-V W Class 1	2
Operating Limits - JK2835B 9-V W Class	2
Flux Characteristics, Order Codes and Bins - JK2835B 9-V	
W Class	3
Relative Luminous Flux vs. Current - JK2835B 9-V W Class 1	4
Electrical Characteristics - JK2835B 9-V W Class 1	4
Relative Chromaticity vs. Current - JK2835B 9-V W Class 1	5
Relative Chromaticity vs. Temperature - JK2835B 9-V W Class . 1	5
Characteristics - JK2835 18-V X Class 1	6
Operating Limits - JK2835 18-V X Class 1	6
Flux Characteristics, Order Codes and Bins - JK2835 18-V	
X Class	7
Relative Luminous Flux vs. Current - JK2835 18-V X Class 1	8
Electrical Characteristics - JK2835 18-V X Class 1	8
Relative Chromaticity vs. Current - JK2835 18-V X Class 1	9
Relative Chromaticity vs. Temperature - JK2835 18-V X Class 1	9
Relative Spectral Power Distribution 2	0
Relative Luminous Flux vs. Junction Temperature 2	1
Typical Spatial Distribution 2	1
Performance Groups - Luminous Flux 2	2
Performance Groups - Forward Voltage 2	3
Performance Groups - Chromaticity 2	4

33
34
36
37
39

ORDER CODE & BIN CODE FORMATS

Order codes and bin codes for J Series 2835 LEDs are configured in the following manner:



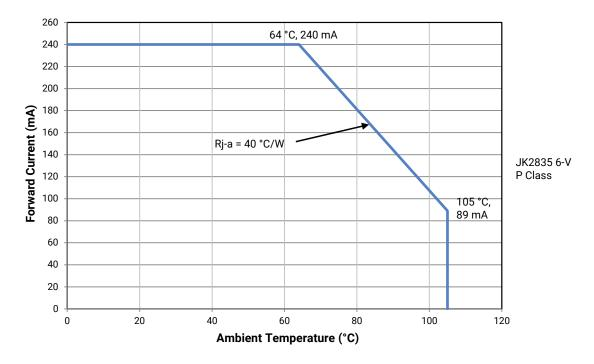


CHARACTERISTICS - JK2835 6-V P CLASS

Characteristics	Unit	Minimum	Typical	Maximum
Thermal resistance, junction to solder point	°C/W		12	
Viewing angle (FWHM)	degrees		120	
Temperature coefficient of voltage	mV/°C		-1.7	
ESD withstand voltage (JEDEC JS-001-2012)	V		Class 2	
DC forward current	mA			240
Reverse voltage	V			5
Forward voltage (@ 150 mA, 25 °C)	V		6.07	6.4
LED junction temperature	°C			125
Operating temperature	°C	-40		105

OPERATING LIMITS - JK2835 6-V P CLASS

The maximum forward current is determined by the thermal resistance between the LED junction and ambient.



FLUX CHARACTERISTICS, ORDER CODES AND BINS - JK2835 6-V P CLASS (I_F = 150 mA, T_i = 25 °C)

The following table provides order codes for J Series JK2835 6-V P Class LEDs. For a complete description of the order code nomenclature, please see the Order Code and Bin Code Formats section (page 3). For definitions of the chromaticity kits, please see the Performance Groups - Chromaticity section (page 24).

Nominal CCT	Minimum CRI [¢]	Minimum Flux (lm) @ 25 °C	Typical Flux (lm) @ 25 °C	Typical Flux (lm) @ 85 °C*	Kitted 3-Step Order Code**
	70	155	162	146	JK2835AWT-P-B65EB0000-N0000001
6500 K	80	145	154	138	JK2835AWT-P-H65EB0000-N0000001
	90	125	131	118	JK2835AWT-P-U65EB0000-N0000001
	70	155	162	146	JK2835AWT-P-B57EB0000-N0000001
5700 K	80	145	154	138	JK2835AWT-P-H57EB0000-N0000001
	90	125	131	118	JK2835AWT-P-U57EB0000-N0000001
	70	155	162	146	JK2835AWT-P-B50EB0000-N0000001
5000 K	80	145	154	138	JK2835AWT-P-H50EB0000-N0000001
	90	125	131	118	JK2835AWT-P-U50EB0000-N0000001
	70	155	162	146	JK2835AWT-P-B40EB0000-N0000001
4000 K	80	145	154	138	JK2835AWT-P-H40EB0000-N0000001
	90	125	131	118	JK2835AWT-P-U40EB0000-N0000001
	70	150	156	140	JK2835AWT-P-B35EB0000-N0000001
3500 K	80	145	150	135	JK2835AWT-P-H35EB0000-N0000001
	90	120	127	114	JK2835AWT-P-U35EB0000-N0000001
	70	145	152	137	JK2835AWT-P-B30EB0000-N0000001
3000 K	80	140	146	131	JK2835AWT-P-H30EB0000-N0000001
	90	115	124	111	JK2835AWT-P-U30EB0000-N0000001
	70	140	146	131	JK2835AWT-P-B27EB0000-N0000001
2700 K	80	135	140	126	JK2835AWT-P-H27EB0000-N0000001
	90	110	119	107	JK2835AWT-P-U27EB0000-N0000001

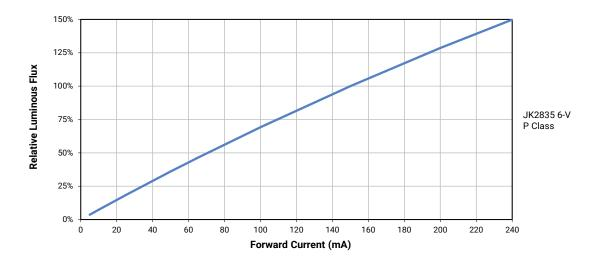
Notes:

- Cree Venture maintains a tolerance of ±7% on flux and power measurements, ±0.005 on chromaticity (CCx, CCy) measurements and ±2 on CRI measurements. See the Measurements section (page 34).
- Cree Venture J Series 2835 LED order codes specify only a minimum flux bin and not a maximum. Cree Venture may ship reels in flux bins higher than the minimum specified by the order code without advance notice. Shipments will always adhere to the chromaticity restrictions specified by the order code.
- CRI R9 minimum is 0 for 80 CRI minimum LEDs and 50 for 90 CRI minimum LEDs, with a ±3 tolerance.
- * Flux values @ 85 °C are calculated and for reference only.
- ** Contact your Cree sales representative for kitted 3-step order code details.

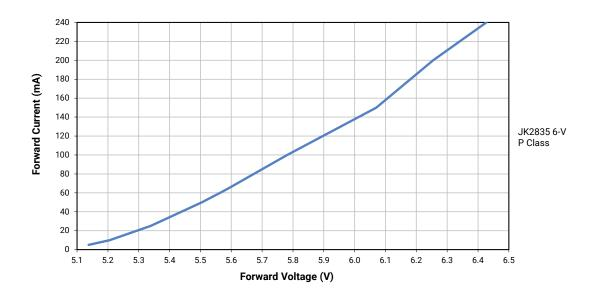
© 2019-2021 Cree LED. The information in this document is subject to change without notice. Cree® and the Cree logo are registered trademarks, and the Cree LED logo is a trademark, of Wolfspeed, Inc. J Series® is a registered trademark of Cree LED. UL® and the UL logo are registered trademarks of UL LLC. J Series products are marketed by Cree LED for the benefit of Cree Venture LED Company Limited.



RELATIVE LUMINOUS FLUX VS. CURRENT - JK2835 6-V P CLASS

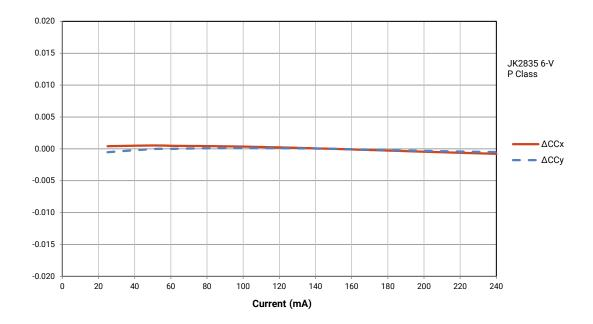


ELECTRICAL CHARACTERISTICS - JK2835 6-V P CLASS

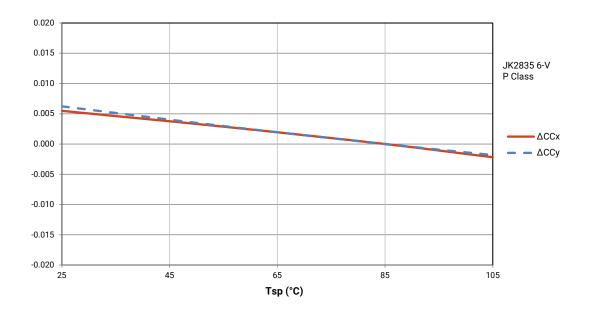




RELATIVE CHROMATICITY VS. CURRENT - JK2835 6-V P CLASS



RELATIVE CHROMATICITY VS. TEMPERATURE - JK2835 6-V P CLASS



© 2019-2021 Cree LED. The information in this document is subject to change without notice. Cree® and the Cree logo are registered trademarks, and the Cree LED logo is a trademark, of Wolfspeed, Inc. J Series® is a registered trademark of Cree LED. UL® and the UL logo are registered trademarks of UL LLC. J Series products are marketed by Cree LED for the benefit of Cree Venture LED Company Limited.

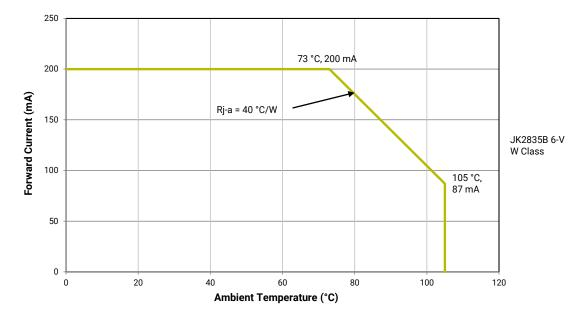
CLJ-DS43 REV 3A

CHARACTERISTICS - JK2835B 6-V W CLASS

Characteristics	Unit	Minimum	Typical	Maximum
Thermal resistance, junction to solder point	°C/W		20	
Viewing angle (FWHM)	degrees		120	
Temperature coefficient of voltage	mV/°C		-3.3	
ESD withstand voltage (JEDEC JS-001-2012)			Class 2	
DC forward current	mA			200
Reverse voltage	V			5
Forward voltage (@ 150 mA, 25 °C)	V		6.35	6.6
LED junction temperature	°C			125
Operating temperature	°C	-40		105

OPERATING LIMITS - JK2835B 6-V W CLASS

The maximum forward current is determined by the thermal resistance between the LED junction and ambient.



FLUX CHARACTERISTICS, ORDER CODES AND BINS - JK2835B 6-V W CLASS (I_F = 150 mA, T_i = 25 °C)

The following table provides order codes for J Series JK2835B 6-V W Class LEDs. For a complete description of the order code nomenclature, please see the Order Code and Bin Code Formats section (page 3). For definitions of the chromaticity kits, please see the Performance Groups - Chromaticity section (page 24).

Nominal CCT	Minimum CRI [¢]	Minimum Flux (lm) @ 25 °C	Typical Flux (lm) @ 25 °C	Typical Flux (lm) @ 85 °C*	Kitted 3-Step Order Code**
	70	135	143	125	JK2835BWT-W-B65EB0000-N0000001
6500 K	80	130	137	120	JK2835BWT-W-H65EB0000-N0000001
	90	110	118	103	JK2835BWT-W-U65EB0000-N0000001
	70	135	143	125	JK2835BWT-W-B57EB0000-N0000001
5700 K	80	130	137	120	JK2835BWT-W-H57EB0000-N0000001
	90	110	118	103	JK2835BWT-W-U57EB0000-N0000001
	70	135	143	125	JK2835BWT-W-B50EB0000-N0000001
5000 K	80	130	137	120	JK2835BWT-W-H50EB0000-N0000001
	90	110	118	103	JK2835BWT-W-U50EB0000-N0000001
	70	135	143	125	JK2835BWT-W-B40EB0000-N0000001
4000 K	80	130	137	120	JK2835BWT-W-H40EB0000-N0000001
	90	110	118	103	JK2835BWT-W-U40EB0000-N0000001
	70	135	139	122	JK2835BWT-W-B35EB0000-N0000001
3500 K	80	125	133	117	JK2835BWT-W-H35EB0000-N0000001
	90	105	113	99	JK2835BWT-W-U35EB0000-N0000001
	70	130	136	119	JK2835BWT-W-B30EB0000-N0000001
3000 K	80	125	131	115	JK2835BWT-W-H30EB0000-N0000001
	90	105	111	97	JK2835BWT-W-U30EB0000-N0000001
	70	125	130	114	JK2835BWT-W-B27EB0000-N0000001
2700 K	80	120	125	110	JK2835BWT-W-H27EB0000-N0000001
	90	100	107	94	JK2835BWT-W-U27EB0000-N0000001

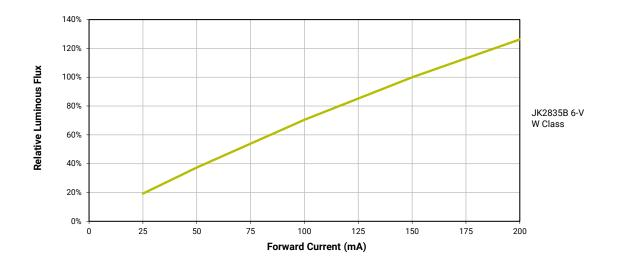
Notes:

- Cree Venture maintains a tolerance of ±7% on flux and power measurements, ±0.005 on chromaticity (CCx, CCy) measurements and ±2 on CRI measurements. See the Measurements section (page 34).
- Cree Venture J Series 2835 LED order codes specify only a minimum flux bin and not a maximum. Cree Venture may ship reels in flux bins higher than the minimum specified by the order code without advance notice. Shipments will always adhere to the chromaticity restrictions specified by the order code.
- CRI R9 minimum is 0 for 80 CRI minimum LEDs and 50 for 90 CRI minimum LEDs, with a ±3 tolerance.
- * Flux values @ 85 °C are calculated and for reference only.
- ** Contact your Cree sales representative for kitted 3-step order code details.

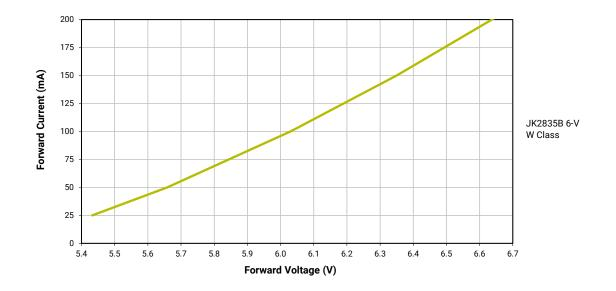
© 2019-2021 Cree LED. The information in this document is subject to change without notice. Cree® and the Cree logo are registered trademarks, and the Cree LED logo is a trademark, of Wolfspeed, Inc. J Series® is a registered trademark of Cree LED. UL® and the UL logo are registered trademarks of UL LLC. J Series products are marketed by Cree LED for the benefit of Cree Venture LED Company Limited.



RELATIVE LUMINOUS FLUX VS. CURRENT - JK2835B 6-V W CLASS

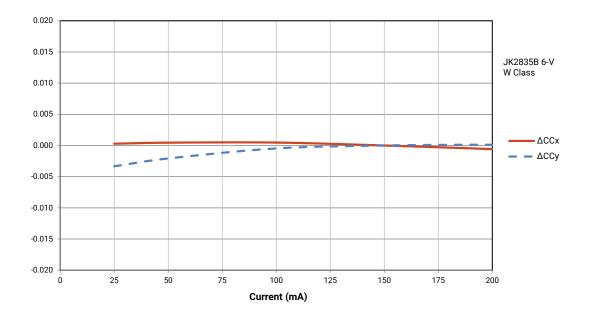


ELECTRICAL CHARACTERISTICS - JK2835B 6-V W CLASS

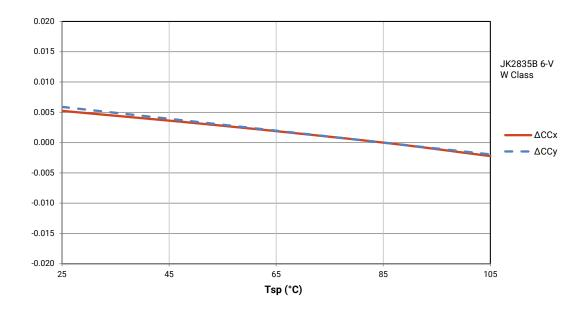




RELATIVE CHROMATICITY VS. CURRENT - JK2835B 6-V W CLASS



RELATIVE CHROMATICITY VS. TEMPERATURE - JK2835B 6-V W CLASS

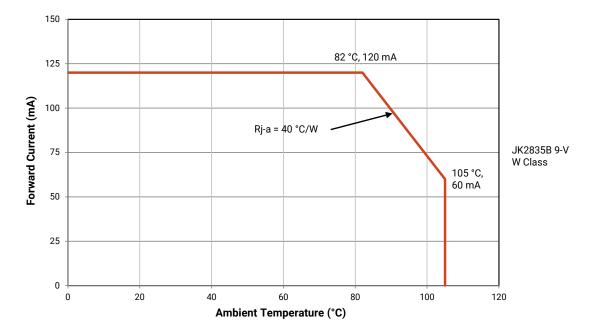


CHARACTERISTICS - JK2835B 9-V W CLASS

Characteristics	Unit	Minimum	Typical	Maximum
Thermal resistance, junction to solder point	°C/W		18.5	
Viewing angle (FWHM)	degrees		120	
Temperature coefficient of voltage	mV/°C		-5.1	
ESD withstand voltage (JEDEC JS-001-2012)			Class 2	
DC forward current	mA			120
Reverse voltage	V			5
Forward voltage (@ 100 mA, 25 °C)	V		9.15	9.6
LED junction temperature	°C			125
Operating temperature	°C	-40		105

OPERATING LIMITS - JK2835B 9-V W CLASS

The maximum forward current is determined by the thermal resistance between the LED junction and ambient.



FLUX CHARACTERISTICS, ORDER CODES AND BINS - JK2835B 9-V W CLASS (I_F = 100 mA, T_i = 25 °C)

The following table provides order codes for J Series JK2835B 9-V W Class LEDs. For a complete description of the order code nomenclature, please see the Order Code and Bin Code Formats section (page 3). For definitions of the chromaticity kits, please see the Performance Groups - Chromaticity section (page 24).

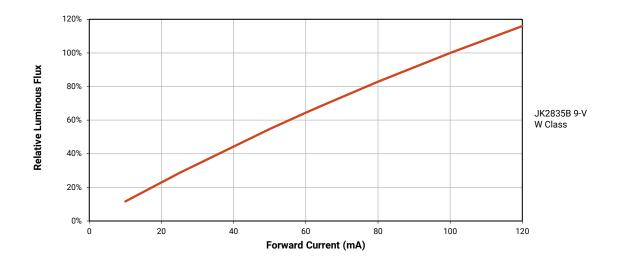
Nominal CCT	Minimum CRI [¢]	Minimum Flux (lm) @ 25 °C	Typical Flux (lm) @ 25 °C	Typical Flux (lm) @ 85 °C*	Kitted 3-Step Order Code**
	70	135	139	121	JK2835BWT-W-B65EC0000-N0000001
6500 K	80	125	132	115	JK2835BWT-W-H65EC0000-N0000001
	90	105	112	97	JK2835BWT-W-U65EC0000-N0000001
	70	135	139	121	JK2835BWT-W-B57EC0000-N0000001
5700 K	80	125	132	115	JK2835BWT-W-H57EC0000-N0000001
	90	105	112	97	JK2835BWT-W-U57EC0000-N0000001
	70	135	139	121	JK2835BWT-W-B50EC0000-N0000001
5000 K	80	125	132	115	JK2835BWT-W-H50EC0000-N0000001
	90	105	112	97	JK2835BWT-W-U50EC0000-N0000001
	70	135	139	121	JK2835BWT-W-B40EC0000-N0000001
4000 K	80	125	132	115	JK2835BWT-W-H40EC0000-N0000001
	90	105	112	97	JK2835BWT-W-U40EC0000-N0000001
	70	130	134	117	JK2835BWT-W-B35EC0000-N0000001
3500 K	80	120	129	112	JK2835BWT-W-H35EC0000-N0000001
	90	100	108	94	JK2835BWT-W-U35EC0000-N0000001
	70	125	131	114	JK2835BWT-W-B30EC0000-N0000001
3000 K	80	115	124	108	JK2835BWT-W-H30EC0000-N0000001
	90	100	104	90	JK2835BWT-W-U30EC0000-N0000001
	70	120	125	109	JK2835BWT-W-B27EC0000-N0000001
2700 K	80	115	120	104	JK2835BWT-W-H27EC0000-N0000001
	90	95	101	88	JK2835BWT-W-U27EC0000-N0000001
2200 K	80	100	104	90	JK2835BWT-W-H22EC0000-N0000001
2200 K	90	80	86	75	JK2835BWT-W-U22EC0000-N0000001

Notes:

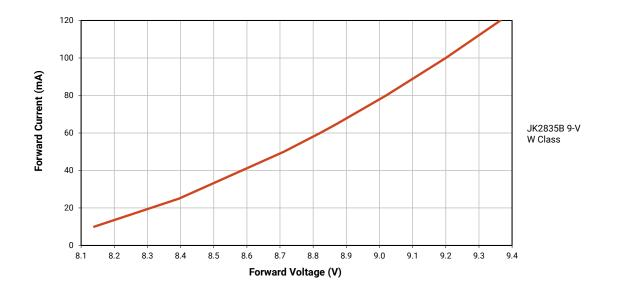
- Cree Venture maintains a tolerance of ±7% on flux and power measurements, ±0.005 on chromaticity (CCx, CCy) measurements and ±2 on CRI measurements. See the Measurements section (page 34).
- Cree Venture J Series 2835 LED order codes specify only a minimum flux bin and not a maximum. Cree Venture may ship reels in flux bins higher than the minimum specified by the order code without advance notice. Shipments will always adhere to the chromaticity restrictions specified by the order code.
- CRI R9 minimum is 0 for 80 CRI minimum LEDs and 50 for 90 CRI minimum LEDs, with a ±3 tolerance.
- * Flux values @ 85 °C are calculated and for reference only.
- ** Contact your Cree sales representative for kitted 3-step order code details.



RELATIVE LUMINOUS FLUX VS. CURRENT - JK2835B 9-V W CLASS

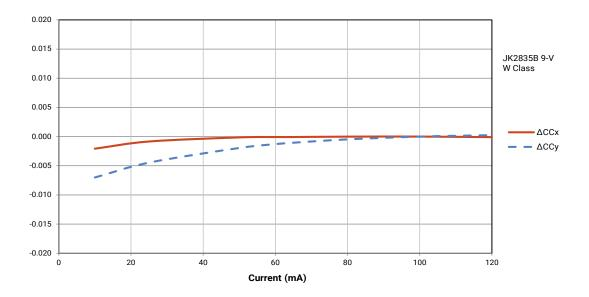


ELECTRICAL CHARACTERISTICS - JK2835B 9-V W CLASS

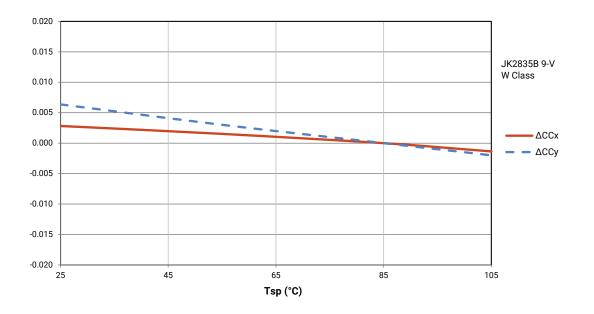




RELATIVE CHROMATICITY VS. CURRENT - JK2835B 9-V W CLASS



RELATIVE CHROMATICITY VS. TEMPERATURE - JK2835B 9-V W CLASS

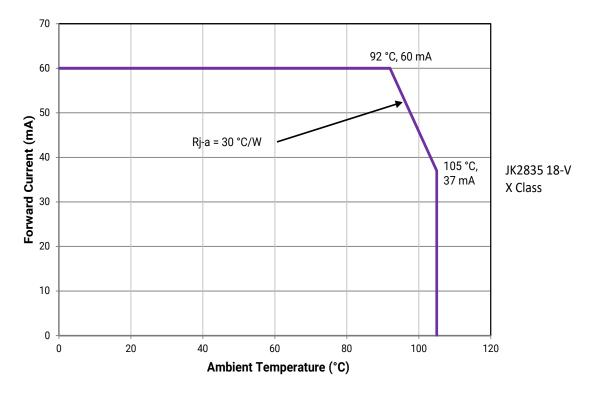


CHARACTERISTICS - JK2835 18-V X CLASS

Characteristics	Unit	Minimum	Typical	Maximum
Thermal resistance, junction to solder point	°C/W		22	
Viewing angle (FWHM)	degrees		120	
Temperature coefficient of voltage	mV/°C		-9.6	
ESD withstand voltage (JEDEC JS-001-2012)			Class 2	
DC forward current	mA			60
Reverse voltage	V			5
Forward voltage (@ 50 mA, 25 °C)	V		18.2	19.0
LED junction temperature	°C			125
Operating temperature	°C	-40		105

OPERATING LIMITS - JK2835 18-V X CLASS

The maximum forward current is determined by the thermal resistance between the LED junction and ambient.



FLUX CHARACTERISTICS, ORDER CODES AND BINS - JK2835 18-V X CLASS (I_F = 50 mA, T_i = 25 °C)

The following table provides order codes for J Series JK2835 18-V X Class LEDs. For a complete description of the order code nomenclature, please see the Order Code and Bin Code Formats section (page 3). For definitions of the chromaticity kits, please see the Performance Groups - Chromaticity section (page 24).

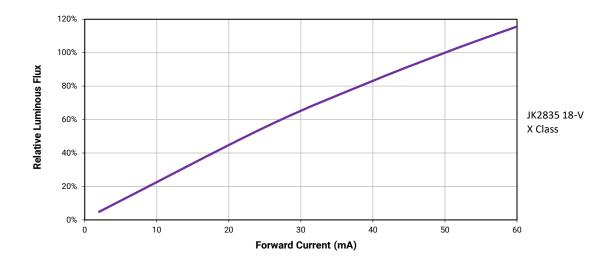
Nominal CCT	Minimum CRI [¢]	Minimum Flux (lm) @ 25 °C	Typical Flux (lm) @ 25 °C	Typical Flux (lm) @ 85 °C*	Kitted 3-Step Order Code**
	70	125	132	115	JK2835AWT-X-B65EF0000-N0000001
6500 K	80	120	126	110	JK2835AWT-X-H65EF0000-N0000001
	90	100	107	93	JK2835AWT-X-U65EF0000-N0000001
	70	125	132	115	JK2835AWT-X-B57EF0000-N0000001
5700 K	80	120	126	110	JK2835AWT-X-H57EF0000-N0000001
	90	100	107	93	JK2835AWT-X-U57EF0000-N0000001
	70	125	132	115	JK2835AWT-X-B50EF0000-N0000001
5000 K	80	120	126	110	JK2835AWT-X-H50EF0000-N0000001
	90	100	107	93	JK2835AWT-X-U50EF0000-N0000001
	70	125	132	115	JK2835AWT-X-B40EF0000-N0000001
4000 K	80	120	126	110	JK2835AWT-X-H40EF0000-N0000001
	90	100	107	93	JK2835AWT-X-U40EF0000-N0000001
	70	120	128	112	JK2835AWT-X-B35EF0000-N0000001
3500 K	80	115	122	106	JK2835AWT-X-H35EF0000-N0000001
	90	95	104	91	JK2835AWT-X-U35EF0000-N0000001
	70	120	125	109	JK2835AWT-X-B30EF0000-N0000001
3000 K	80	110	119	104	JK2835AWT-X-H30EF0000-N0000001
	90	95	101	88	JK2835AWT-X-U30EF0000-N0000001
	70	115	121	105	JK2835AWT-X-B27EF0000-N0000001
2700 K	80	110	115	100	JK2835AWT-X-H27EF0000-N0000001
	90	90	97	84	JK2835AWT-X-U27EF0000-N0000001
2200 K	80	90	97	84	JK2835AWT-X-H22EF0000-N0000001
2200 K	90	75	82	71	JK2835AWT-X-U22EF0000-N0000001

Notes:

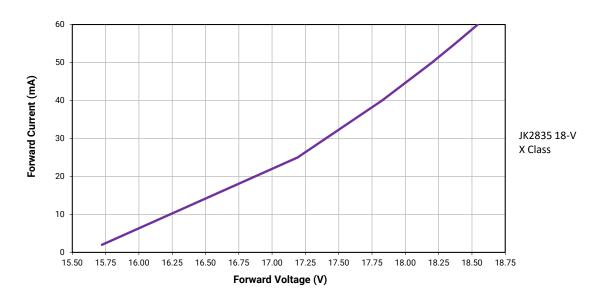
- Cree Venture maintains a tolerance of ±7% on flux and power measurements, ±0.005 on chromaticity (CCx, CCy) measurements and ±2 on CRI measurements. See the Measurements section (page 34).
- Cree Venture J Series 2835 LED order codes specify only a minimum flux bin and not a maximum. Cree Venture may ship reels in flux bins higher than the minimum specified by the order code without advance notice. Shipments will always adhere to the chromaticity restrictions specified by the order code.
- CRI R9 minimum is 0 for 80 CRI minimum LEDs and 50 for 90 CRI minimum LEDs, with a ±3 tolerance.
- * Flux values @ 85 °C are calculated and for reference only.
- ** Contact your Cree sales representative for kitted 3-step order code details.



RELATIVE LUMINOUS FLUX VS. CURRENT - JK2835 18-V X CLASS

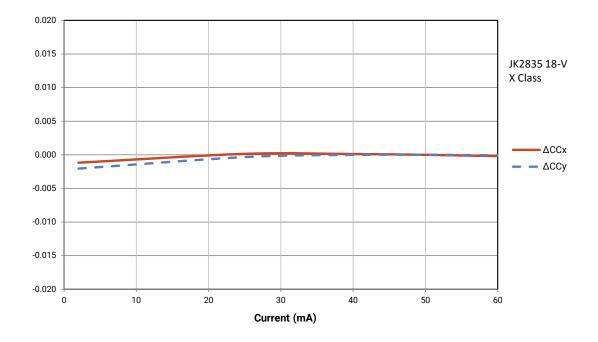


ELECTRICAL CHARACTERISTICS - JK2835 18-V X CLASS

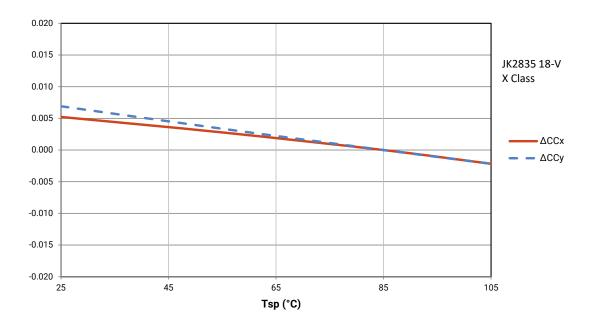




RELATIVE CHROMATICITY VS. CURRENT - JK2835 18-V X CLASS

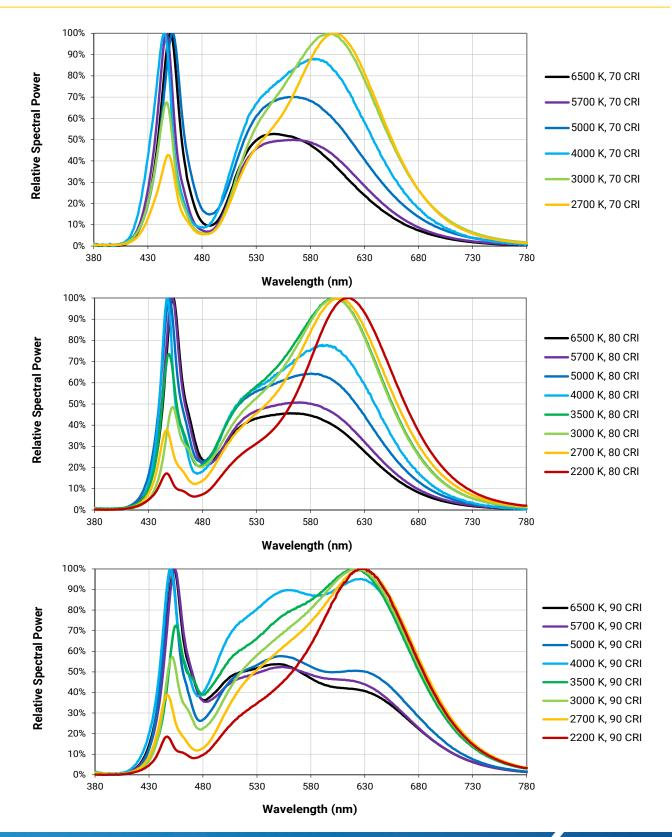


RELATIVE CHROMATICITY VS. TEMPERATURE - JK2835 18-V X CLASS



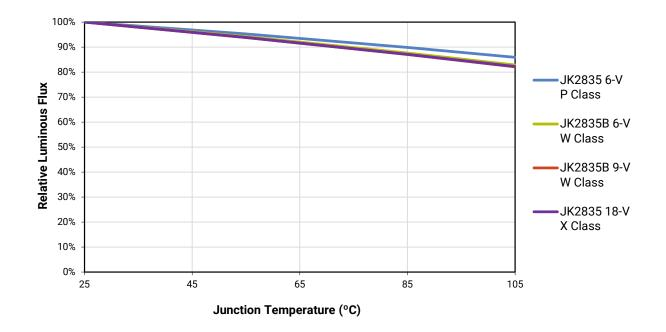


RELATIVE SPECTRAL POWER DISTRIBUTION

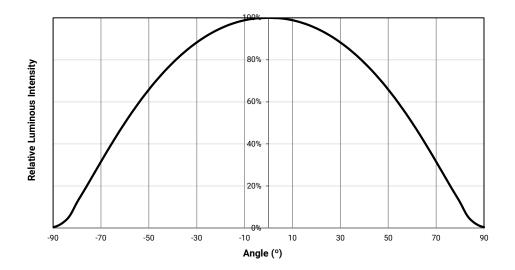




RELATIVE LUMINOUS FLUX VS. JUNCTION TEMPERATURE



TYPICAL SPATIAL DISTRIBUTION





PERFORMANCE GROUPS - LUMINOUS FLUX (T_j = 25 °C)

J Series JK2835 and JK2835B LEDs are tested for luminous flux at the following current levels.

LED	Tested For Luminous Flux At
JK2835 6-V P Class	150 mA
JK2835B 6-V W Class	150 mA
JK2835B 9-V W Class	100 mA
JK2835 18-V X Class	50 mA

Once tested, J Series JK2835 and JK2835B LEDs are placed into one of the following luminous-flux groups.

Group Code	Minimum Luminous Flux (Im)	Maximum Luminous Flux (Im)
F4	75	80
G2	80	85
G4	85	90
H2	90	95
H4	95	100
J2	100	105
J4	105	110
K2	110	115
K4	115	120
L2	120	125
L4	125	130
M2	130	135
M4	135	140
N2	140	145
N4	145	150
P2	150	155
P4	155	160
Q2	160	165
Q4	165	170

PERFORMANCE GROUPS - FORWARD VOLTAGE (T_i = 25 °C)

J Series 2835 LEDs are tested for forward voltage and placed into one of the following voltage bins.

The following voltage bins are indicated in the Forward Voltage Bin field in the bin code for JK2835 6-V P Class and JK2835B 6-V W Class LEDs.

Voltage Bin	Minimum Forward Voltage (V)	Maximum Forward Voltage (V)
BP	5.8	6.0
BQ	6.0	6.2
BR	6.2	6.4
BS	6.4	6.6

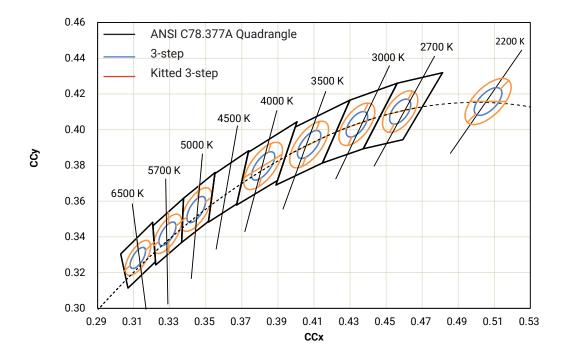
The following voltage bins are indicated in the Forward Voltage Bin field in the bin code for JK2835B 9-V W Class LEDs.

Voltage Bin	Minimum Forward Voltage (V)	Maximum Forward Voltage (V)
CF	8.7	9.0
CG	9.0	9.3
СН	9.3	9.6

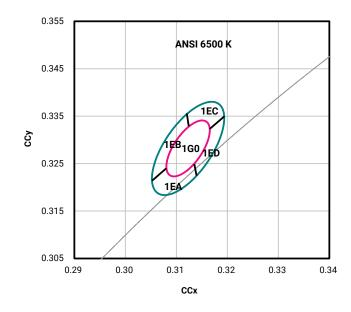
The following voltage bins are indicated in the Forward Voltage Bin field in the bin code for JK2835 18-V X Class LEDs.

Voltage Bin	Minimum Forward Voltage (V)	Maximum Forward Voltage (V)
FU	17.5	18.0
FV	18.0	18.5
FW	18.5	19.0

J Series 2835 LEDs are tested for chromaticity and placed into one of the regions defined by the following bounding coordinates.

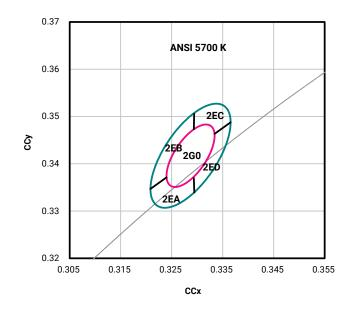






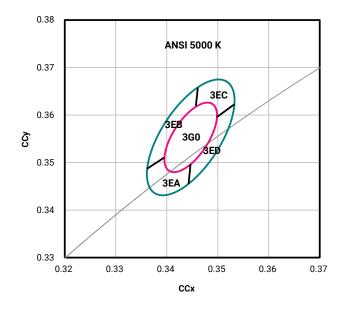
сст	CCT MacAdam Ellinco	MacAdam Ellipse Included Bins		AseAdam Ellinsa Included Bins Center Point		Major Axis	Minor Axis	Rotation Angle (°)
		x	у	а	b	Kotation Aligie ()		
	3-step	1G0	0.3123	0.3282	0.00669	0.00285	58.57	
6500 K	Kitted 3-step	1G0, 1EA, 1EB, 1EC, 1ED	0.3123	0.3282	0.01115	0.00475	58.57	





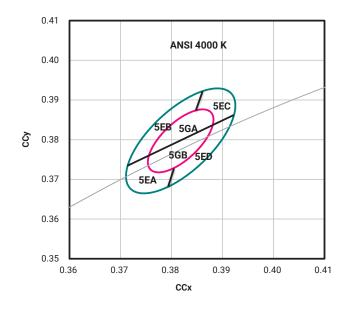
сст	MacAdam Ellipse Included Bins	Cente	r Point	Major Axis	Minor Axis	Rotation Angle (°)	
		x	у	а	b	Kotation Angle ()	
	3-step	2G0	0.3287	0.3417	0.00746	0.00320	59.09
5700 K	Kitted 3-step	2G0, 2EA, 2EB, 2EC, 2ED	0.3287	0.3417	0.01243	0.00533	59.09





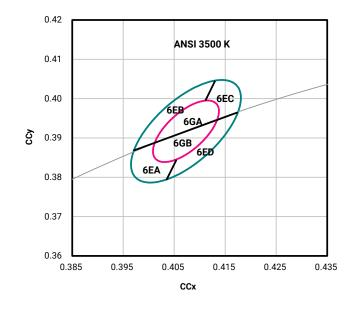
сст	CCT MagAdam Ellinga	MacAdam Ellipse Included Bins		Cente	r Point	Major Axis	Minor Axis	Rotation Angle (°)
CCT MacAuam Empse	MacAdam Empse		x	у	а	b	Notation Angle ()	
	3-step	3G0	0.3447	0.3553	0.00822	0.00354	59.62	
5000 K	Kitted 3-step	3G0, 3EA, 3EB, 3EC, 3ED	0.3447	0.3553	0.01370	0.00590	59.62	





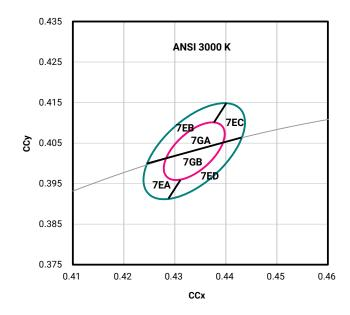
сст	T MacAdam Ellipse Includ	Included Bins	Cente	r Point	Major Axis	Minor Axis	Rotation Angle (°)
CCT MacAdam Empse		x	у	а	b		
	3-step	5GA, 5GB	0.3818	0.3797	0.00939	0.00402	53.72
4000 K	Kitted 3-step	5GA, 5GB, 5EA, 5EB, 5EC, 5ED	0.3818	0.3797	0.01565	0.00670	53.72





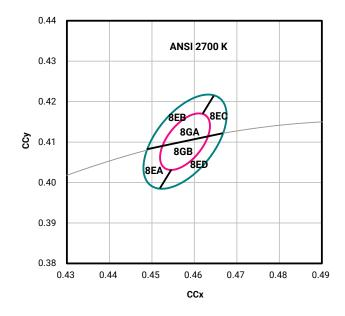
сст	CT MacAdam Ellipse Incl	Included Bins	Cente	r Point	Major Axis	Minor Axis	Rotation Angle (°)
		x	у	а	b	Notation Angle ()	
	3-step	6GA, 6GB	0.4073	0.3917	0.00927	0.00414	53.22
3500 K	Kitted 3-step	6GA, 6GB, 6EA, 6EB, 6EC, 6ED	0.4073	0.3917	0.01545	0.00690	53.22





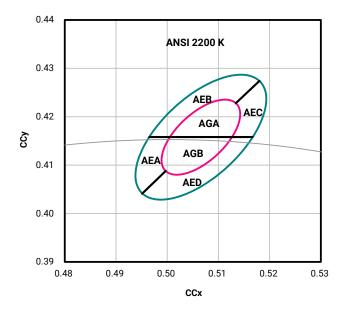
сст	MacAdam Ellinco Included Bine	CT MacAdam Ellipse Included Bins		Major Axis	Minor Axis	Rotation Angle (°)	
CCT MacAdam Empse		x	У	а	b	Notation Angle ()	
	3-step	7GA, 7GB	0.4338	0.4030	0.00834	0.00408	53.22
3000 K	Kitted 3-step	7GA, 7GB, 7EA, 7EB 7EC, 7ED	0.4338	0.4030	0.01390	0.00680	53.22





сст	MacAdam Ellinoa Included Dina	MacAdam Ellipse Included Bins		Major Axis	Minor Axis	Rotation Angle (°)	
CCT MacAdam Empse		x	у	а	b	Kotation Angle ()	
	3-step	8GA, 8GB	0.4578	0.4101	0.00810	0.00420	53.70
2700 K	Kitted 3-step	8GA, 8GB, 8EA, 8EB, 8EC, 8ED	0.4578	0.4101	0.01350	0.00700	53.70



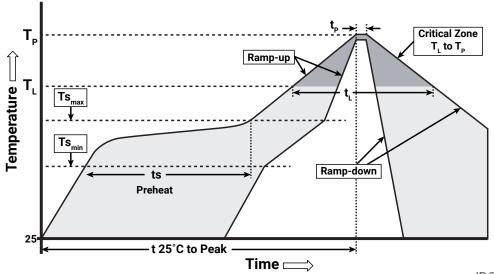


сст	MacAdam Ellipse	Included Bins	Center Point		Major Axis	Minor Axis	Rotation Angle (°)
			x	у	а	b	
	3-step	AGA, AGB	0.5066	0.4158	0.0098	0.0048	45.5
2200 K	Kitted 3-step	AGA, AGB, AEA, AEB, AEC, AED	0.5066	0.4158	0.0163	0.0080	45.5

REFLOW SOLDERING CHARACTERISTICS

In testing, Cree Venture has found J Series 2835 LEDs to be compatible with JEDEC J-STD-020C, using the parameters listed below. As a general guideline, Cree Venture recommends that users follow the recommended soldering profile provided by the manufacturer of the solder paste used, and therefore it is the lamp or luminaire manufacturer's responsibility to determine applicable soldering requirements.

Note that this general guideline may not apply to all PCB designs and configurations of reflow soldering equipment.



IPC/JEDEC J-STD-020C

Profile Feature	Lead-Free Solder
Temperature Min. (Ts _{min})	150 °C
Temperature Max. (Ts _{max})	200 °C
Time (ts) from Ts_{min} to Ts_{max}	60-120 seconds
Ramp-Up Rate (T_L to T_p)	3 °C/second
Liquidus Temperature (T_L)	217 °C
Time (t_L) Maintained Above T_L	60-150 seconds
Peak Package Body Temperature (Tp)	260 °C max.
Time (tp) Within 5 $^\circ\mathrm{C}$ of the Specified Classification Temperature (Tc)	30 seconds max.
Ramp-Down Rate $(T_p to T_L)$	6 °C/second max.
Time 25 °C to Peak Temperature	8 minutes max.

Note: All temperatures refer to the topside of the package, measured on the package body surface.

NOTES

Measurements

The luminous flux, radiant power, chromaticity, forward voltage and CRI measurements in this document are binning specifications only and solely represent product measurements as of the date of shipment. These measurements will change over time based on a number of factors that are not within Cree Venture's control and are not intended or provided as operational specifications for the products. Calculated values are provided for informational purposes only and are not intended or provided as specifications.

Pre-Release Qualification Testing

Please read the J Series Reliability Overview for the details of the pre-release qualification testing for J Series LEDs.

Lumen Maintenance

Cree Venture uses standardized IES LM-80-08 and TM-21-11 methods for collecting long-term data and extrapolating LED lumen maintenance. For information on the specific LM-80 data sets available for this LED, refer to the public J Series LM-80 results document.

Please read the Thermal Management application note for details on how thermal design, ambient temperature, and drive current affect the LED junction temperature.

Moisture Sensitivity

Cree Venture recommends keeping J Series 2835 LEDs in the provided, resealable moisture-barrier packaging (MBP) until immediately prior to soldering. Unopened MBP that contains J Series 2835 LEDs does not need special storage for moisture sensitivity.

Once the MBP is opened, J Series 2835 LEDs should be handled and stored as MSL 3 per JEDEC J-STD-033, meaning they have limited exposure time before damage to the LED may occur during the soldering operation. The table on the right specifies the maximum exposure time in days depending on temperature and humidity conditions. LEDs with exposure time longer than the specified maximums must be baked according to the baking conditions listed below.

Moisture Sensitivity	Toma	Maximum Percent Relative Humidity				
Level	Temp.	50%	60%	70%	80%	90%
Level 3	35 °C	8	5	1	0.5	0.5
Level 3	30 °C	11	7	1	1	1
Level 3	25 °C	14	10	2	1	1
Level 3	20 °C	20	13	2	1	1

Baking Conditions

It is not necessary to bake all J Series 2835 LEDs. Only the LEDs that meet all of the following criteria must be baked:

- 1. LEDs that have been removed from the original MBP.
- 2. LEDs that have been exposed to a humid environment longer than listed in the Moisture Sensitivity section above.
- 3. LEDs that have not been soldered.

LEDs should be baked at 60 °C for 24 hours. LEDs may be baked in the original reels. Remove LEDs from the MBP before baking. Do not bake parts at temperatures higher than 60 °C. This baking operation resets the exposure time as defined in the Moisture Sensitivity section above.

NOTES - CONTINUED

RoHS Compliance

The levels of RoHS restricted materials in this product are below the maximum concentration values (also referred to as the threshold limits) permitted for such substances, or are used in an exempted application, in accordance with EU Directive 2011/65/EC (RoHS2), as implemented January 2, 2013. RoHS Declarations for this product can be obtained from your Cree representative or from the Product Ecology section of the Cree website.

REACh Compliance

REACh substances of very high concern (SVHCs) information is available for this product. Since the European Chemical Agency (ECHA) has published notice of their intent to frequently revise the SVHC listing for the foreseeable future, please contact a Cree representative to insure you get the most up-to-date REACh SVHC Declaration. REACh banned substance information (REACh Article 67) is also available upon request.

UL® Recognized Component

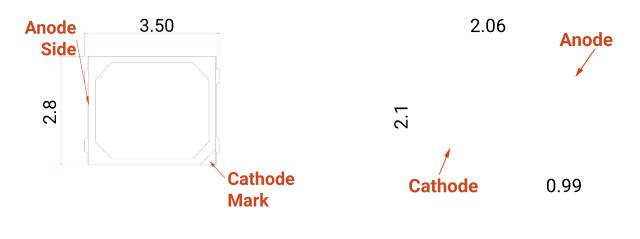
This product meets the requirements to be considered a UL Recognized Component with Level 4 enclosure consideration. The LED package or a portion thereof has been investigated as a fire and electrical enclosure per ANSI/UL 8750.

Vision Advisory

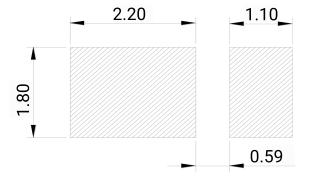
WARNING: Do not look at an exposed lamp in operation. Eye injury can result. For more information about LEDs and eye safety, please refer to the J Series LED Eye Safety application note.

MECHANICAL DIMENSIONS

Thermal vias, if present, are not shown on these drawings. All measurements are ± 0.1 mm unless otherwise indicated.



0.70



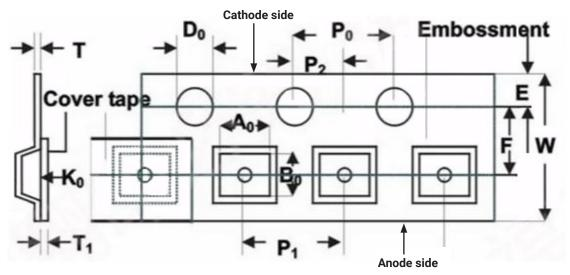
All measurements are ±0.1 mm unless otherwise indicated.

Recommended Solder Pad




TAPE & REEL

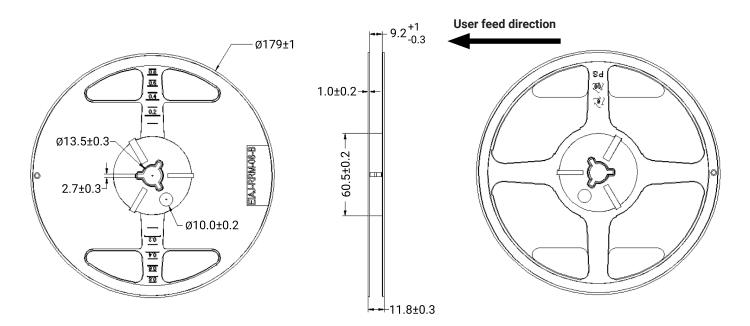
All Cree Venture carrier tapes conform to EIA-481D, Automated Component Handling Systems Standard. All dimensions in mm.



Symbol	Specification	Symbol	Specification
W	8.00 ± 0.10	A ₀	3.00 ± 0.10
Е	1.75 ± 0.10	B ₀	3.70 ± 0.10
F	3.50 ± 0.05	K _o	1.05 ± 0.10
D	1.55 ± 0.10		
P	4.00 ± 0.10		
P ₁	4.00 ± 0.10		
P ₂	2.00 ± 0.05		
Т	0.20 ± 0.05		
T1	0.05 ± 0.01		



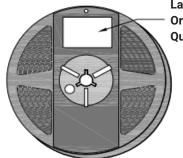
TAPE & REEL- CONTINUED



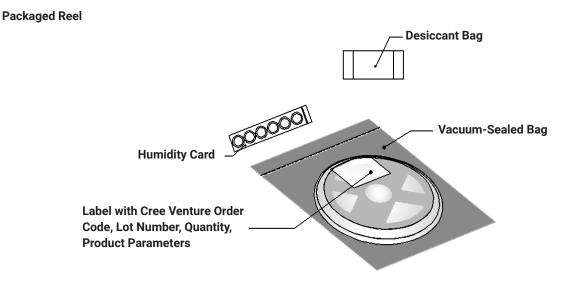


PACKAGING

Unpackaged Reel



Label with Cree Venture Order Code, Lot Number, Quantity, Product Parameters

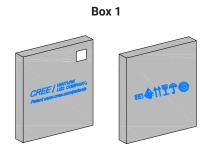


PACKAGING - CONTINUED

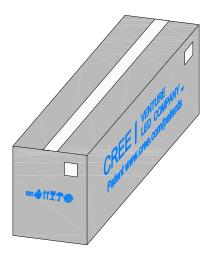
J Series 2835 LEDs are packaged in boxes for shipment. Box sizes and the number of reels per box are as follows.

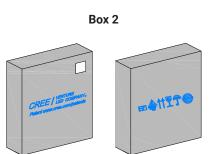
Вох	Box Dimensions	Maximum Number of Reels per Box
1	250 x 210 x 30 mm	2
2	250 x 210 x 50 mm	4
3	530 x 230 x 275 mm	42
4	530 x 443 x 275 mm	84

Each box has at least one label (shown as a white square in the diagrams below) showing the order code, lot number, quantity, and product parameters.









Box 4

