

## **SPECIFICATION**

Part No. : **CGGBP.25.4.A.02** 

Product Name : Embedded 25mm

GPS/GLONASS/Galileo/BeiDou Patch Antenna,

1561/1575/1602MHz

Feature : 25\*25\*4mm Ceramic patch

High Gain (up to 3.5dBi)

Excellent stability on the three GNSS systems

Optimized radiation patterns

Pin Mount

**RoHS Compliant** 





### 1. Introduction

This 25mm square embedded ceramic GPS/GLONASS/Galileo/BeiDou patch antenna's wide band of operation leads to excellent gain and radiation pattern stability on all four common commercial GNSS systems worldwide.

Compared to using a smaller antenna, this will translate into the GNSS system having much higher location accuracy, improved reliability of lock in urban areas, better signal reception, with more satellites acquired and a quicker time to first fix.

The patch is mounted via pin and double-sided adhesive.



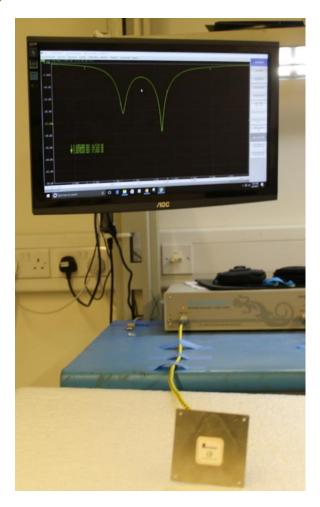
# **Specification**

ELECTRICAL					
	BeiDou	GPS/Galileo	GLONASS		
Frequency	1561.098MHz ± 2.046MHz	1575.42 ± 1.023MHz	1602 ± 5MHz		
VSWR	2.52	2.2	2.07		
Efficiency	82.15	85.45	79.76		
Peak Gain	4.96	4.99	5.48		
Average Gain	-0.854	-0.683	-0.377		
Centre Frequency	1582MHz ± 3MHz				
Impedance	50 Ω				
MECHANICAL					
Dimensions	25 x 25 x 4mm				
Material	Ceramic				
Pin Diameter	0.9mm				
Pin Length	2.4mm				
ENVIRONMENTAL					
Operation Temperature	-40°C to 85°C				
Storage Temperature	-40°C to 105°C				
Humidity	Non-condensing 65°C 95% RH				



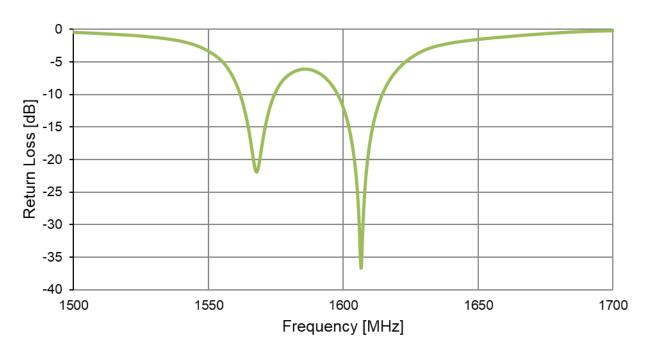
## 3. Antenna Characteristics

## 3.1. Test Setup

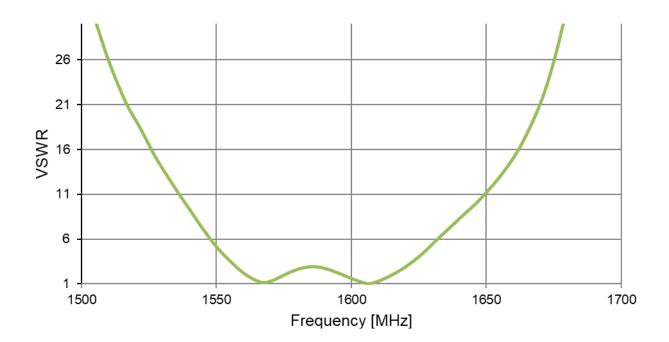




#### 3.2. Return Loss

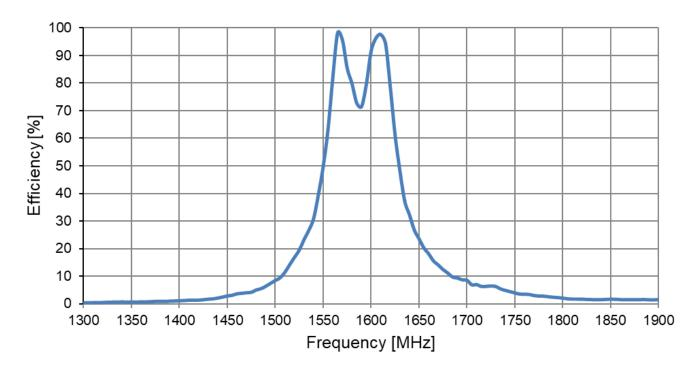


### **3.3. VSWR**

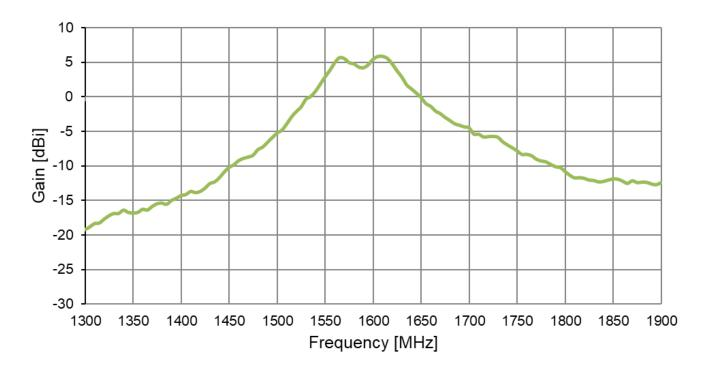




### 3.4. Efficiency

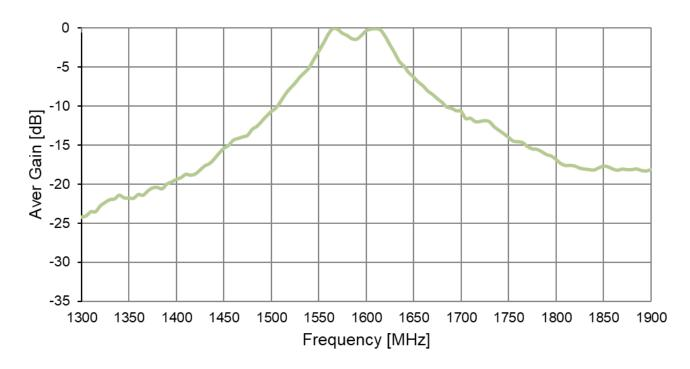


#### 3.5. Peak Gain

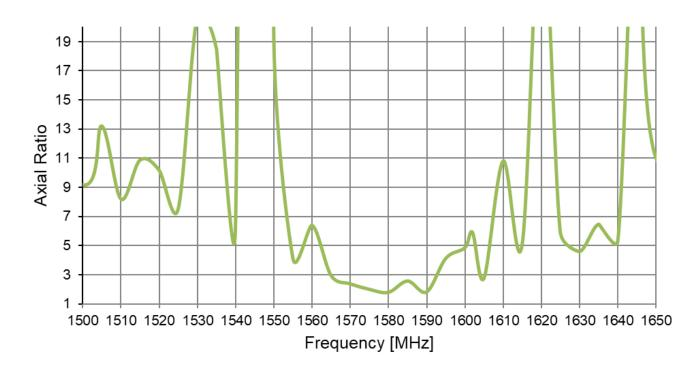




### 3.6. Average Gain




### 3.7. Axial Ratio





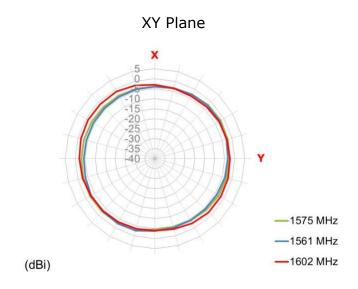
## 4. 2D Antenna Radiation

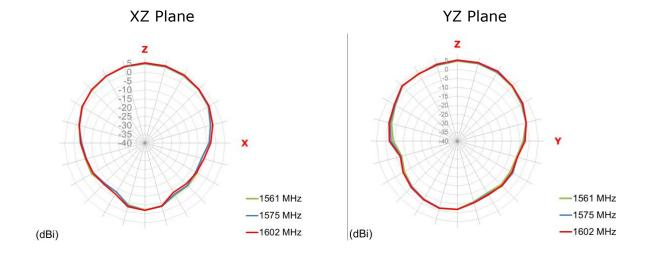
### 4.1. Test Setup





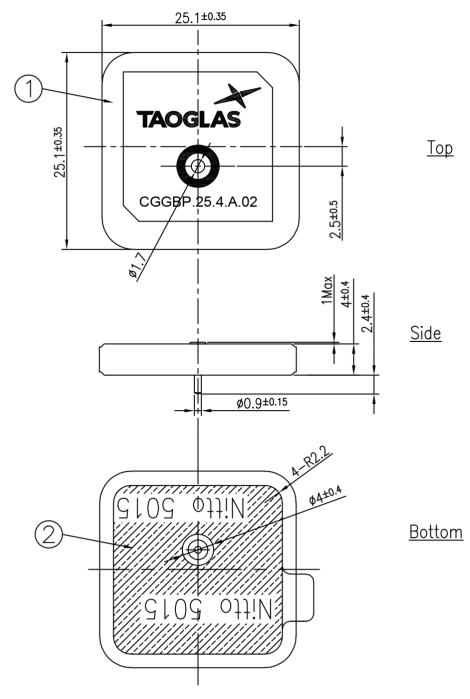
### 4.2. Radiation Patterns







# 5. Mechanical Drawing-Patch (Unit: mm)

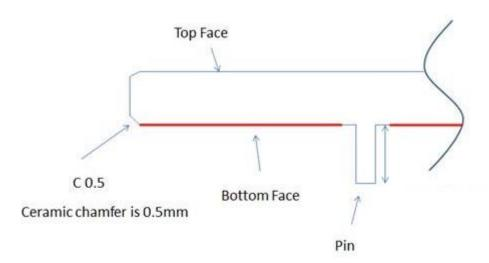


NOTES: 1. Double sided adhesive area. 2. Soldermask Area.

		Name	P/N	Material	Finish	QTY
F	1	Patch 25x25x4	001513E010007A	Ceramic	Clear	1
	2	Double sided Adhesive	001513E010007A	NITTO 5015	White Linter	1



### **5.1. Adhesive Thickness**

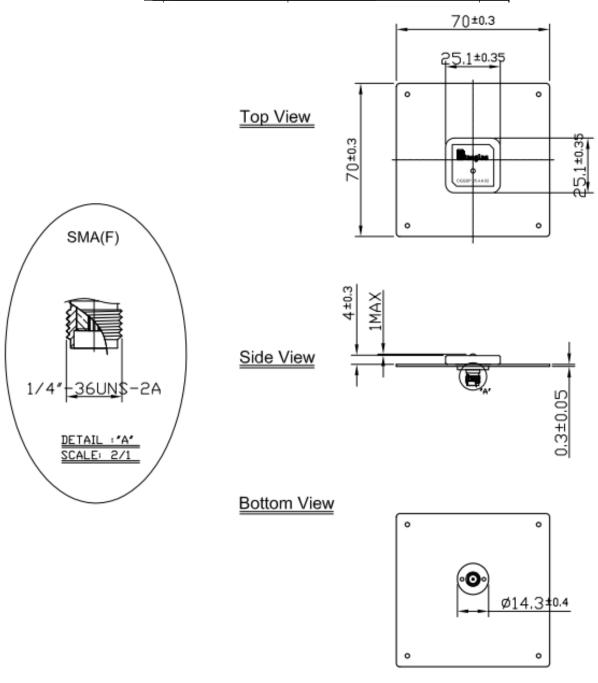


Red Line shows the adhesive without Liner – thickness  $0.08 \sim 0.1 \text{mm}$ 



### **5.2. CGGBPD.25.A EVB**

	Name	Material	Finish	QTY
1	Patch(25x25x4mm)	Ceramic	Clear	1
2	Ground-Plane(70x70x0.3mm)	Brass	Silver	1
3	SMA(F) ST	Brass	Gold	1





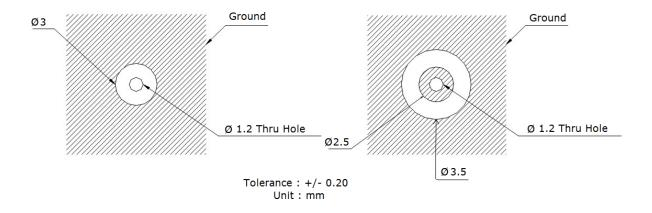




CGGBP.25.4.A.02 Patch on 70\*70mm Ground Plane



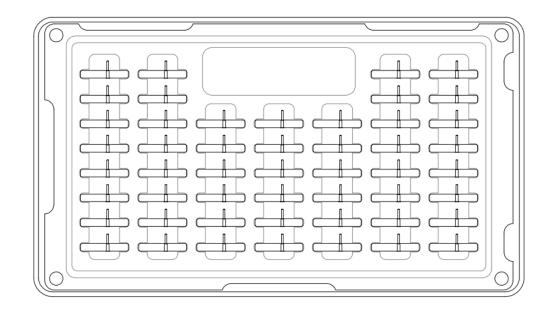
### **5.3. PCB Footprint Recommendation**

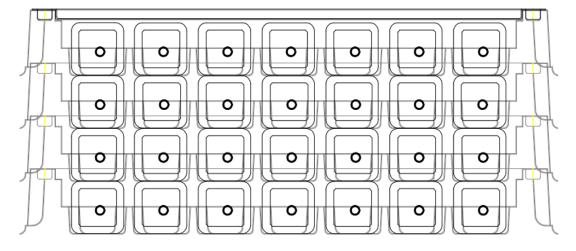




# 6. Packaging

### 6.1. Inner Tray



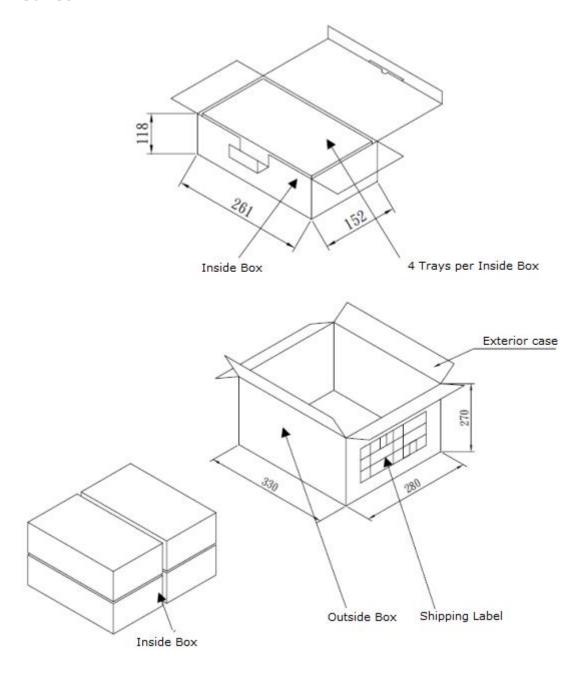


50 pieces per tray

- 4 Trays per Inside Box = 200
- 4 Inside Boxes per Outer Carton -Outer Carton contains 800 pieces



#### 6.2. Carton



Taoglas makes no warranties based on the accuracy or completeness of the contents of this document and reserves the right to make changes to specifications and product descriptions at any time without notice. Taoglas reserves all rights to this document and the information contained herein.

Reproduction, use or disclosure to third parties without express permission is strictly prohibited.

Copyright © Taoglas Ltd.