

SPECIFICATION

Part No. : **CGGBP.18.4.A.02**

Product Name : 18mm*18mm*4mm

GPS/GLONASS/Galleo/BeiDou

Embedded Patch Antenna

GPS-Galileo 1575MHz / BeiDou 1561MHz /

GLONASS 1602MHz

Feature : Dielectric Ceramic

Pin Mount

RoHS Compliant







1. Introduction

This 18mm*18mm square ceramic GPS/GLONASS/GALILEO/BEIDOU patch antenna's wide band of operation leads to excellent gain and radiation pattern stability on all three GNSS system bands.

Compared to using a smaller antenna, this will translate into the GNSS system having much higher location accuracy, improved reliability of lock in urban areas, better signal reception, with more satellites acquired and a quicker time to first fix.

The patch is mounted via pin and double-sided adhesive.



2. Specification


ELECTRICAL						
	BeiDou	GPS	GLONASS			
Frequency	1561.098MHz ± 2.046MHz	1575.42 ± 1.023MHz	1602 ± 5MHz			
VSWR	3.97 max.	1.97 max.	2.42 max.			
Efficiency	55%	83.7%	87.6%			
Peak Gain (dBi)	3.4 dBi typ.	4.9 dBi typ.	5.4 dBi typ.			
Average Gain (dB)	-2.58 dB	-0.77 dB	-0.57 dB			
Centre Frequency	1583MHz ± 3MHz					
Impedance	50 Ω					
MECHANICAL						
Dimensions	18*18*4mm					
Material	Ceramic					
Pin Diameter	0.9mm					
Pin Length	2.4mm					
ENVIRONMENTAL						
Operation Temperature	-40°C to 85°C					
Storage Temperature	-40°C to 105°C					
Humidity	Non-condensing 65°C 95% RH					

^{*}measured on a 70*70mm Ground Plane



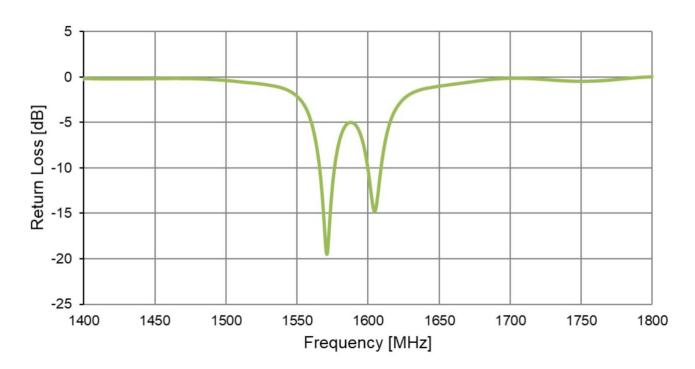
3. Antenna Characteristics

3.1. Test Setup

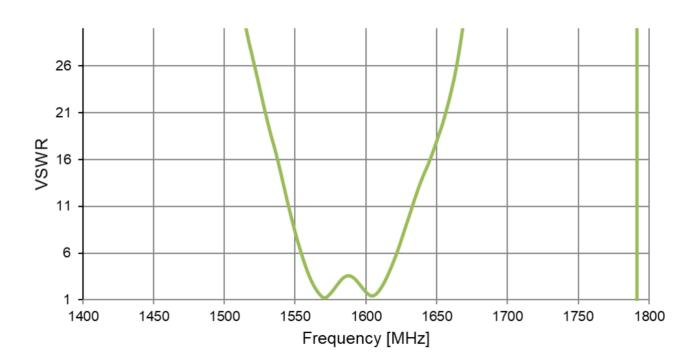




3.2. Return Loss

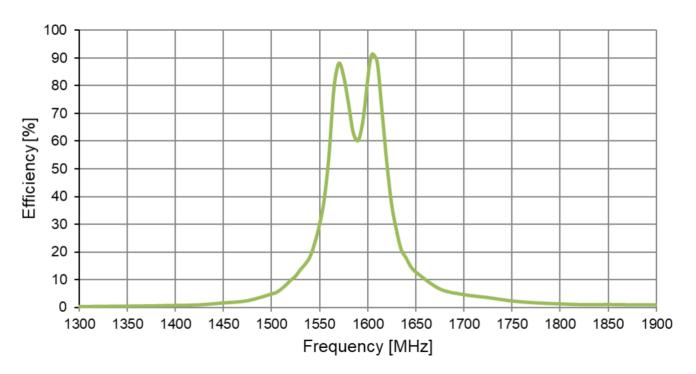


3.3. VSWR

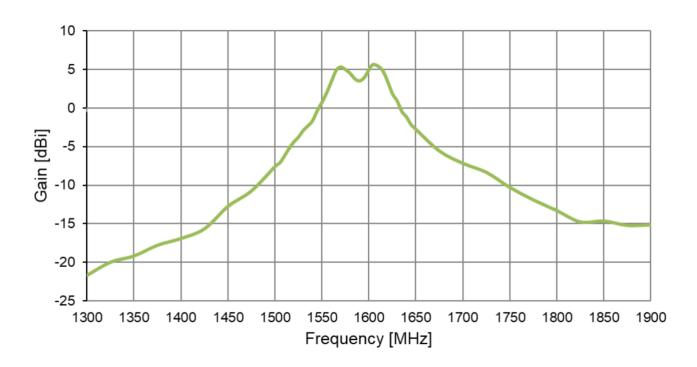




3.4. Efficiency

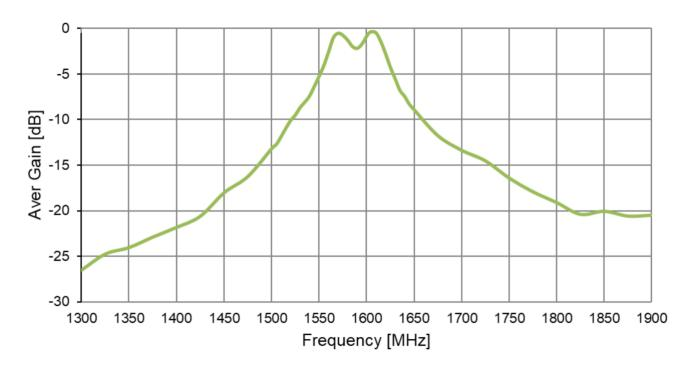


3.5. Peak Gain

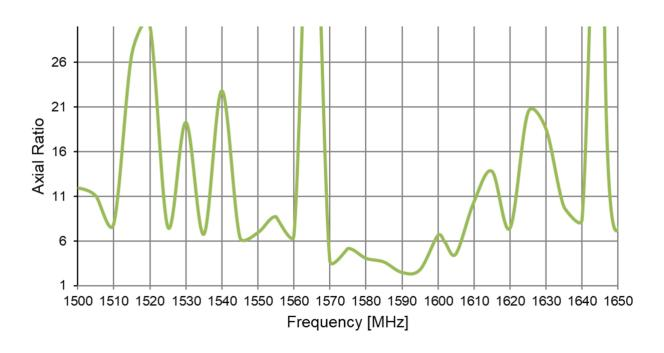




3.6. Average Gain




3.7. Axial Ratio





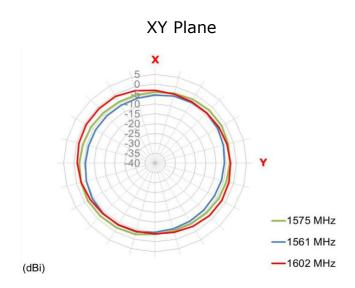
4. 2D Antenna Radiation

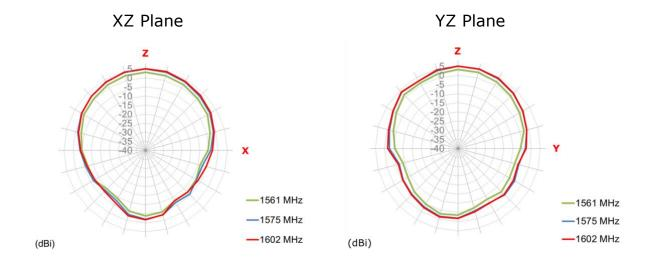
4.1. Test Setup





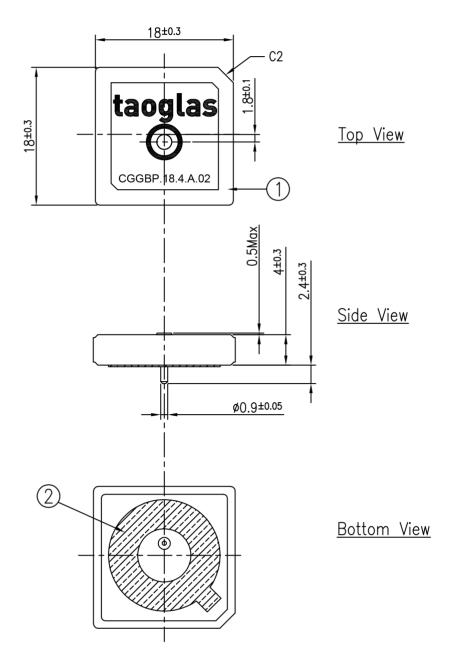
4.2. Radiation Pattern







5. Mechanical Drawing

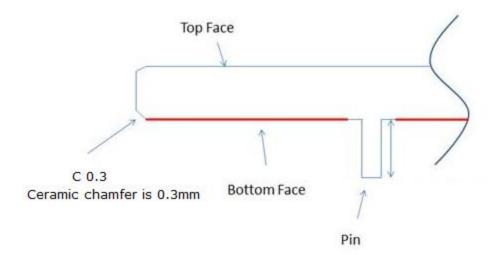


NOTES:
1. Double sided adhesive area.

	Name	P/N	Material	Finish	QTY
1	Patch 18x18x4	001514B000007A	Ceramic	Clear	1
2	Double sided Adhesive	001014B010007A	NITTO 5015	White Linter	1



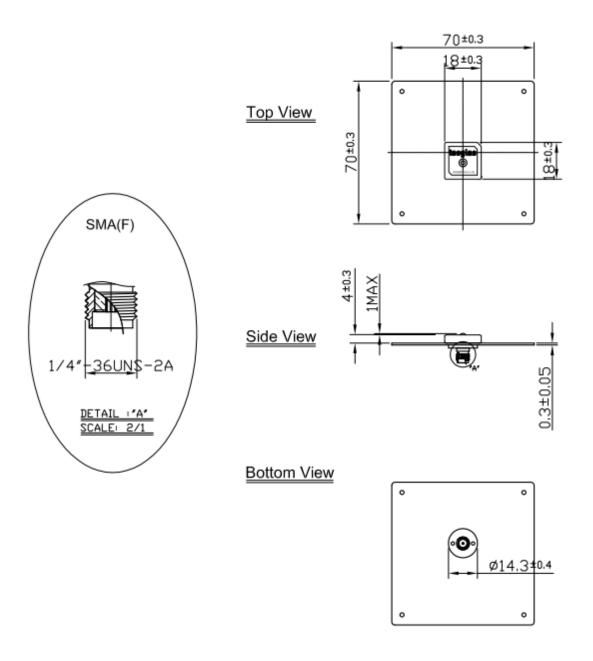
5.1. Adhesive Thickness



Red Line shows the adhesive without Liner – thickness $0.08 \sim 0.1 \text{mm}$



5.2. CGGBPD.18.A EVB



	Name	Material	Finish	QTY
1	Patch(18x18x4mm)	Ceramic	Clear	1
2	Ground-Plane(70x70x0.3mm)	Brass	Silver	1
3	SMA(F) ST	Brass	Gold	1

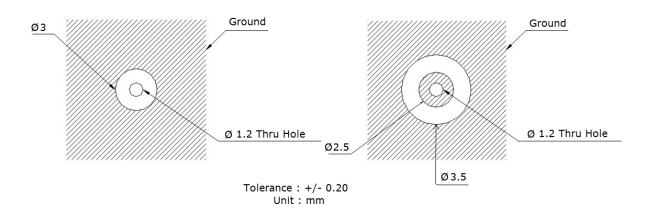






CGGBP.18.4.A.02 Patch on 70*70mm Ground Plane

5.3. PCB Footprint Recommendation

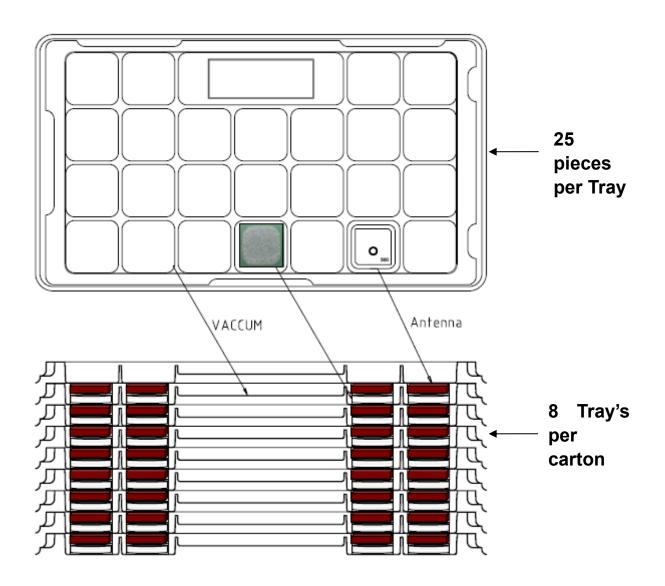




6. Packaging

6.1. Inner Tray

Per Tray: 25 pieces

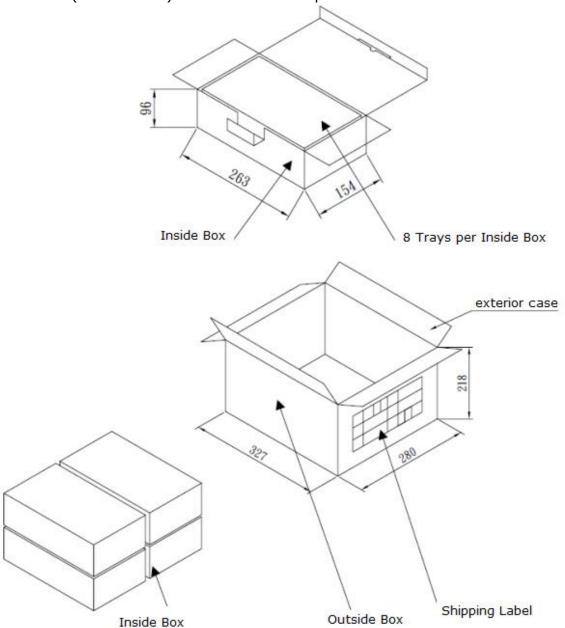




6.2. Carton

Per Carton (Inside Box) - 8 Trays = 200 pieces

Outer Carton (Outside Box) - 4 Cartons = 800 pieces



Taoglas makes no warranties based on the accuracy or completeness of the contents of this document and reserves the right to make changes to specifications and product descriptions at any time without notice. Taoglas reserves all rights to this document and the information contained herein.

Reproduction, use or disclosure to third parties without express permission is strictly prohibited.

Copyright © Taoglas Ltd.