

### **SPECIFICATION**

Part No. : **GW26.0151** 

Product Name : 2.4GHz Miniature Terminal Mount Monopole

Antenna

Feature : RP-SMA(M) Connector

IP65

Peak Gain Max 1.8dBi

Height 30.3mm Diameter 7.9mm

**ROHS Compliant** 





#### 1 Introduction

The GW.26 2.4GHz Monopole RP-SMA(M) terminal mount antenna is ideal for 2.4GHz wireless applications such as Bluetooth and Wireless LAN.

Many module manufacturers specify peak gain limits for any antennas that are to be connected to that module. Those peak gain limits are based on free-space conditions. In practice, the peak gain of an antenna tested in free-space can degrade by at least 1 or 2dBi when put inside a device. So ideally you should go for a slightly higher peak gain antenna than mentioned on the module specification to compensate for this effect, giving you better performance.

Upon testing of any of our antennas with your device and a selection of appropriate layout, integration technique, or cable, Taoglas can make sure any of our antennas' peak gain will be below the peak gain limits. Taoglas can then issue a specification and/or report for the selected antenna in your device that will clearly show it complying with the peak gain limits, so you can be assured you are meeting regulatory requirements for that module.

For example, a module manufacturer may state that the antenna must have less than 2dBi peak gain, but you don't need to select an embedded antenna that has a peak gain of less than 2dBi in free-space. This will give you a less optimized solution. It is better to go for a slightly higher free-space peak gain of 3dBi or more if available. Once that antenna gets integrated into your device, performance will degrade below this 2dBi peak gain due to the effects of GND plane, surrounding components, and device housing. If you want to be absolutely sure, contact Taoglas and we will test. Choosing a Taoglas antenna with a higher peak gain than what is specified by the module manufacturer and enlisting our help will ensure you are getting the best performance possible without exceeding the peak gain limits.

Connector mount is fully customizable.



# 2 Specification

| Wi-Fi 2.4GHz             |                       |  |  |  |
|--------------------------|-----------------------|--|--|--|
| Frequency                | 2400~2500MHz          |  |  |  |
| Bandwidth                | 100MHz                |  |  |  |
| Peak Gain                | 1.8dBi                |  |  |  |
| Radiation Efficiency     | > 40%                 |  |  |  |
| Radiation                | Omni-directional      |  |  |  |
| Polarization             | Vertical              |  |  |  |
| Power Handling 1W<br>Max | Power Handling 1W Max |  |  |  |
| Electrical Wave          | ½ Monopole            |  |  |  |
| Impedance                | 50Ω                   |  |  |  |
| Operating<br>Temperature | -40°C ~ +85°C         |  |  |  |
| Storage Temperature      | -40°C ~ +85°C         |  |  |  |

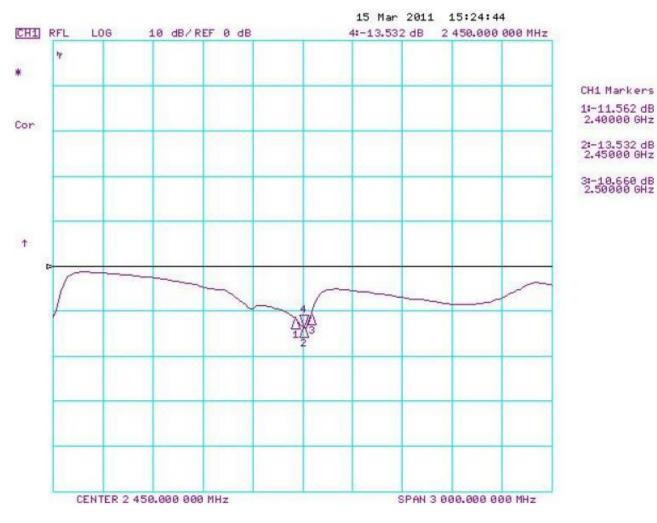
# **3 Mechanical Properties**

| Mechanical Properties |                 |  |  |
|-----------------------|-----------------|--|--|
| Colour                | Black and Green |  |  |
| IP rating             | IP-65           |  |  |
| Connector             | RP-SMA(M)       |  |  |



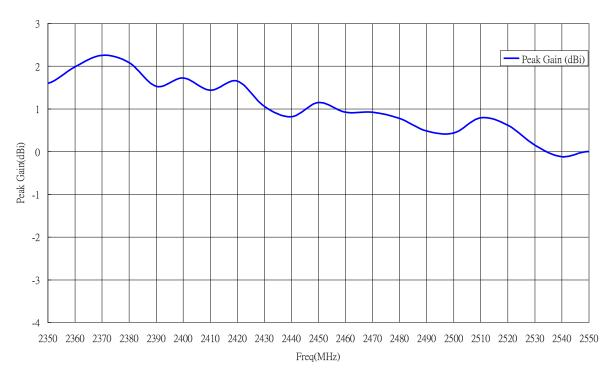
# **4 Antenna Characteristics**

#### 4.1 Antenna S11

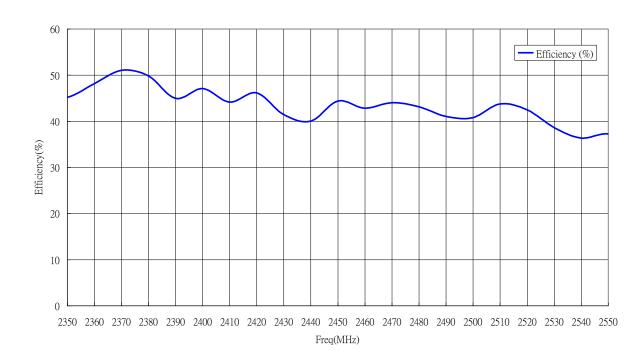




#### 4.2 Antenna Peak Gain




#### **4.3 Antenna Efficiency**



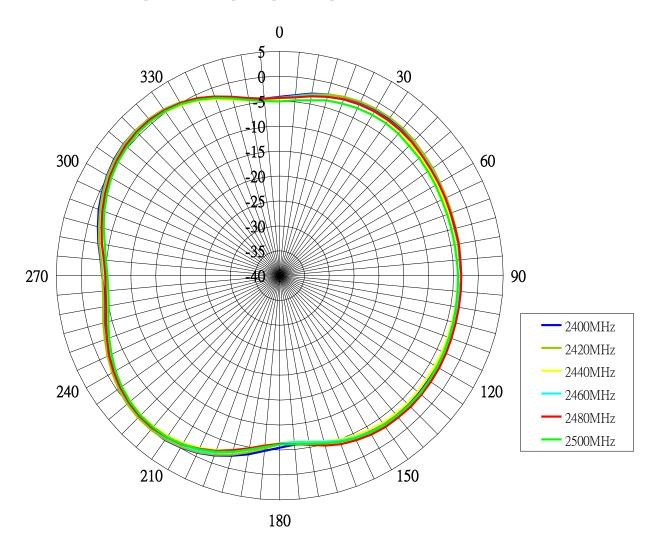


### 4.4 Antenna pattern (XY plane)



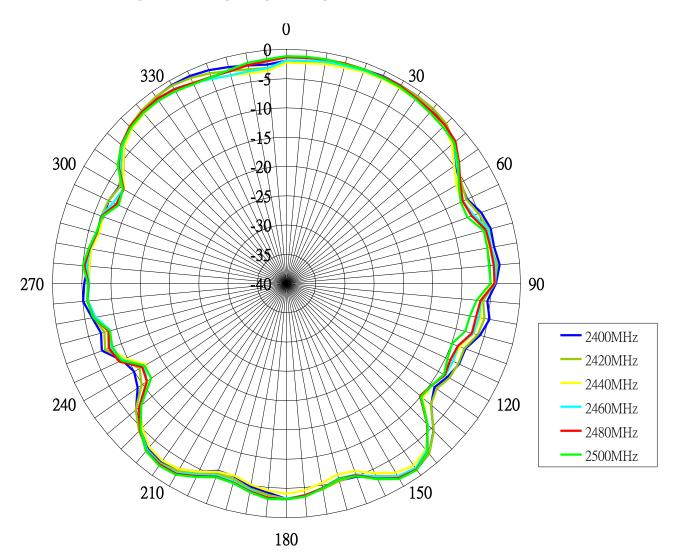


### 4.5 Antenna pattern (XY plane)



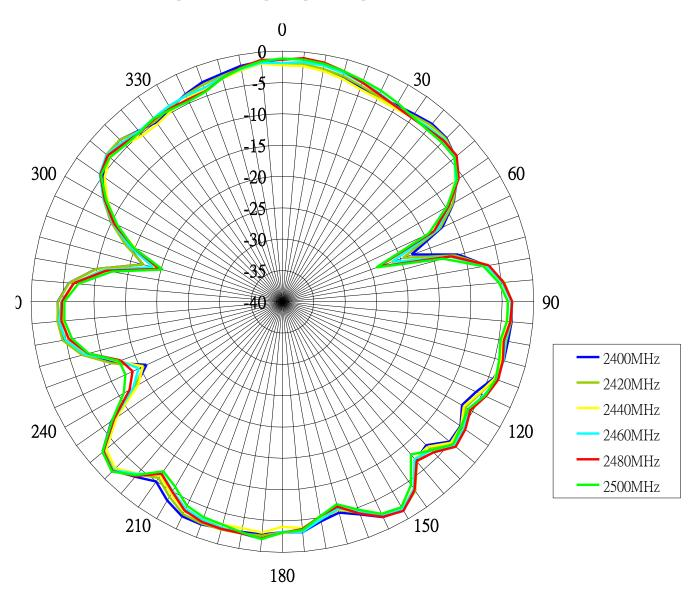


### 4.6 Antenna pattern (XZ plane)



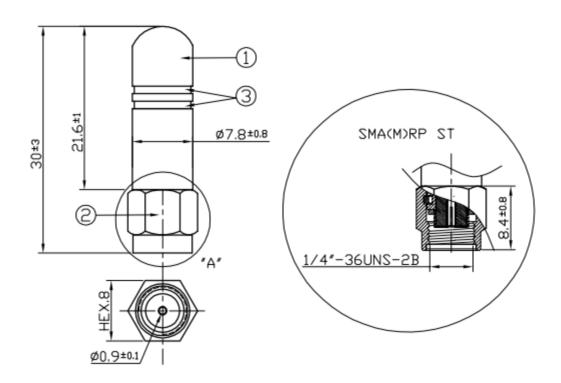


### 4.7 Antenna pattern (YZ plane)





# **5. Outline Drawings and Structure**



|     | Name            | Material      | Finish | QTY |
|-----|-----------------|---------------|--------|-----|
| 1   | Antenna Housing | TPEE          | Black  | 1   |
| (2) | SMA(M)RP ST     | Brass         | Gold   | 1   |
| 3   | Colour Stripes  | Acrylic Paint | Green  | 1   |



## 6. Packaging

#### GW.26.0151

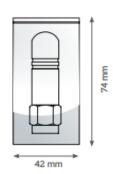
#### **Packaging Specifications**

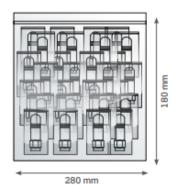
1 pcs GW.26.0151 per PE Bag Bag Dimensions - 74 x 42 mm Weight - 4g

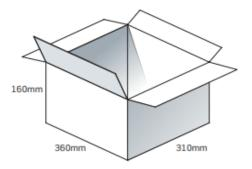
100 pcs GW.26.0151 per PE Large Bag Bag Dimensions - 280x 180mm Weight - 400kg

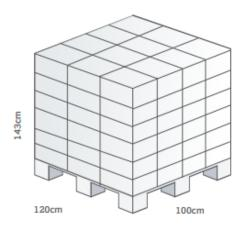
1500 pcs GW.26.0151 per carton Carton - 360x 310 x 160mm Weight - 6.5Kg

Pallet Dimensions 120x 100 x 143cm 72 Cartons per Pallet 12 Cartons per layer 6 Layers











Taoglas makes no warranties based on the accuracy or completeness of the contents of this document and reserves the right to make changes to specifications and product descriptions at any time without notice.

Taoglas reserves the rights to this document and the information contained herein. Reproduction, use or disclosure to third parties without express permission is strictly prohibited.

© Taoglas