SIEMENS

Data sheet 3RT2016-2AP01



Power contactor, AC-3 9 A, 4 kW / 400 V 1 NO, 230 V AC, 50 / 60 Hz, 3-pole, Size S00 Spring-type terminal

product brand name	SIRIUS
product designation	Power contactor
product type designation	3RT2
General technical data	
size of contactor	S00
product extension	
 function module for communication 	No
auxiliary switch	Yes
power loss [W] for rated value of the current at AC in hot operating state	2.1 W
• per pole	0.7 W
power loss [W] for rated value of the current without load current share typical	4.2 W
surge voltage resistance	
 of main circuit rated value 	6 kV
of auxiliary circuit rated value	6 kV
maximum permissible voltage for safe isolation between coil and main contacts acc. to EN 60947-1	400 V
shock resistance at rectangular impulse	
at AC	6,7g / 5 ms, 4,2g / 10 ms
shock resistance with sine pulse	
• at AC	10,5g / 5 ms, 6,6g / 10 ms
mechanical service life (switching cycles)	
 of contactor typical 	30 000 000
 of the contactor with added electronically optimized auxiliary switch block typical 	5 000 000
 of the contactor with added auxiliary switch block typical 	10 000 000
reference code acc. to IEC 81346-2	Q
Substance Prohibitance (Date)	01.10.2009 00:00:00
Ambient conditions	
installation altitude at height above sea level maximum	2 000 m
ambient temperature during operation	-25 +60 °C
ambient temperature during storage	-55 +80 °C
Main circuit	
number of poles for main current circuit	3
number of NO contacts for main contacts	3
operating voltage at AC-3 rated value maximum	690 V

operational current	20.4
 at AC-1 at 400 V at ambient temperature 40 °C rated value 	22 A
• at AC-1	
 up to 690 V at ambient temperature 40 °C rated value 	22 A
 — up to 690 V at ambient temperature 60 °C rated value 	20 A
• at AC-3	
— at 400 V rated value	9 A
— at 500 V rated value	7.7 A
— at 690 V rated value	6.7 A
 at AC-4 at 400 V rated value 	8.5 A
 at AC-5a up to 690 V rated value 	19.4 A
 at AC-5b up to 400 V rated value 	7.4 A
• at AC-6a	
 up to 230 V for current peak value n=20 rated value 	5.3 A
 up to 400 V for current peak value n=20 rated value 	5.3 A
 up to 500 V for current peak value n=20 rated value 	5.3 A
 up to 690 V for current peak value n=20 rated value at AC-6a 	5 A
— up to 230 V for current peak value n=30 rated value	3.5 A
 up to 400 V for current peak value n=30 rated value 	3.5 A
 up to 500 V for current peak value n=30 rated value 	3.6 A
— up to 690 V for current peak value n=30 rated value	3.3 A
minimum cross-section in main circuit at maximum AC-1 rated value	4 mm²
operational current for approx. 200000 operating cycles at AC-4	
at 400 V rated value	4.1 A
at 690 V rated value	3.3 A
operational current	
 at 1 current path at DC-1 	
— at 24 V rated value	20 A
— at 110 V rated value	2.1 A
— at 220 V rated value	0.8 A
— at 440 V rated value	0.6 A
— at 600 V rated value	0.6 A
 with 2 current paths in series at DC-1 	
— at 24 V rated value	20 A
— at 110 V rated value	12 A
— at 220 V rated value	1.6 A
— at 440 V rated value	0.8 A
— at 600 V rated value	0.7 A
 with 3 current paths in series at DC-1 	
— at 24 V rated value	20 A
— at 110 V rated value	20 A
— at 220 V rated value	20 A
— at 440 V rated value	1.3 A
— at 600 V rated value	1 A
operational current	
 at 1 current path at DC-3 at DC-5 	
— at 24 V rated value	20 A

— at 110 V rated value	0.1 A
 with 2 current paths in series at DC-3 at DC-5 	
— at 24 V rated value	20 A
— at 110 V rated value	0.35 A
 with 3 current paths in series at DC-3 at DC-5 	
— at 24 V rated value	20 A
— at 110 V rated value	20 A
— at 220 V rated value	1.5 A
— at 440 V rated value	0.2 A
— at 600 V rated value	0.2 A
operating power	
• at AC-3	
— at 230 V rated value	2.2 kW
— at 400 V rated value	4 kW
— at 500 V rated value	4 kW
— at 690 V rated value	5.5 kW
operating power for approx. 200000 operating cycles at AC-4	
at 400 V rated value	2 kW
at 690 V rated value	2.5 kW
operating apparent power at AC-6a	
up to 230 V for current peak value n=20 rated value	2 kV·A
 up to 400 V for current peak value n=20 rated value 	3.6 kV·A
• up to 500 V for current peak value n=20 rated value	4.6 kV·A
• up to 690 V for current peak value n=20 rated value	5.9 kV·A
operating apparent power at AC-6a	
up to 230 V for current peak value n=30 rated value	1.3 kV·A
 up to 400 V for current peak value n=30 rated value 	2.4 kV·A
 up to 500 V for current peak value n=30 rated value 	3.1 kV·A
 up to 690 V for current peak value n=30 rated value 	4 kV·A
short-time withstand current in cold operating state	
up to 40 °C	
up to 40 °C • limited to 1 s switching at zero current maximum	155 A; Use minimum cross-section acc. to AC-1 rated value
 limited to 1 s switching at zero current maximum 	
 limited to 1 s switching at zero current maximum limited to 5 s switching at zero current maximum 	111 A; Use minimum cross-section acc. to AC-1 rated value
 limited to 1 s switching at zero current maximum limited to 5 s switching at zero current maximum limited to 10 s switching at zero current maximum 	
 limited to 1 s switching at zero current maximum limited to 5 s switching at zero current maximum limited to 10 s switching at zero current maximum limited to 30 s switching at zero current maximum 	111 A; Use minimum cross-section acc. to AC-1 rated value 86 A; Use minimum cross-section acc. to AC-1 rated value
 limited to 1 s switching at zero current maximum limited to 5 s switching at zero current maximum limited to 10 s switching at zero current maximum limited to 30 s switching at zero current maximum limited to 60 s switching at zero current maximum 	111 A; Use minimum cross-section acc. to AC-1 rated value 86 A; Use minimum cross-section acc. to AC-1 rated value 66 A; Use minimum cross-section acc. to AC-1 rated value
 limited to 1 s switching at zero current maximum limited to 5 s switching at zero current maximum limited to 10 s switching at zero current maximum limited to 30 s switching at zero current maximum 	111 A; Use minimum cross-section acc. to AC-1 rated value 86 A; Use minimum cross-section acc. to AC-1 rated value 66 A; Use minimum cross-section acc. to AC-1 rated value
Imited to 1 s switching at zero current maximum Imited to 5 s switching at zero current maximum Imited to 10 s switching at zero current maximum Imited to 30 s switching at zero current maximum Imited to 60 s switching at zero current maximum Imo-load switching frequency	111 A; Use minimum cross-section acc. to AC-1 rated value 86 A; Use minimum cross-section acc. to AC-1 rated value 66 A; Use minimum cross-section acc. to AC-1 rated value 55 A; Use minimum cross-section acc. to AC-1 rated value
Imited to 1 s switching at zero current maximum Imited to 5 s switching at zero current maximum Imited to 10 s switching at zero current maximum Imited to 30 s switching at zero current maximum Imited to 60 s switching at zero current maximum Imoload switching frequency at AC	111 A; Use minimum cross-section acc. to AC-1 rated value 86 A; Use minimum cross-section acc. to AC-1 rated value 66 A; Use minimum cross-section acc. to AC-1 rated value 55 A; Use minimum cross-section acc. to AC-1 rated value
Imited to 1 s switching at zero current maximum Imited to 5 s switching at zero current maximum Imited to 10 s switching at zero current maximum Imited to 30 s switching at zero current maximum Imited to 60 s switching at zero current maximum Imoload switching frequency at AC operating frequency	111 A; Use minimum cross-section acc. to AC-1 rated value 86 A; Use minimum cross-section acc. to AC-1 rated value 66 A; Use minimum cross-section acc. to AC-1 rated value 55 A; Use minimum cross-section acc. to AC-1 rated value 10 000 1/h
Imited to 1 s switching at zero current maximum Imited to 5 s switching at zero current maximum Imited to 10 s switching at zero current maximum Imited to 30 s switching at zero current maximum Imited to 60 s switching at zero current maximum Ino-load switching frequency at AC operating frequency at AC-1 maximum	111 A; Use minimum cross-section acc. to AC-1 rated value 86 A; Use minimum cross-section acc. to AC-1 rated value 66 A; Use minimum cross-section acc. to AC-1 rated value 55 A; Use minimum cross-section acc. to AC-1 rated value 10 000 1/h 1 000 1/h
Imited to 1 s switching at zero current maximum Imited to 5 s switching at zero current maximum Imited to 10 s switching at zero current maximum Imited to 30 s switching at zero current maximum Imited to 60 s switching at zero current maximum Ino-load switching frequency at AC operating frequency at AC-1 maximum at AC-2 maximum	111 A; Use minimum cross-section acc. to AC-1 rated value 86 A; Use minimum cross-section acc. to AC-1 rated value 66 A; Use minimum cross-section acc. to AC-1 rated value 55 A; Use minimum cross-section acc. to AC-1 rated value 10 000 1/h 1 000 1/h 750 1/h
Imited to 1 s switching at zero current maximum Imited to 5 s switching at zero current maximum Imited to 10 s switching at zero current maximum Imited to 30 s switching at zero current maximum Imited to 60 s switching at zero current maximum Imited to 60 s switching at zero current maximum Imited to 60 s switching at zero current maximum Imited to 60 s switching at zero current maximum Imited to 60 s switching at zero current maximum Imited to 60 s switching at zero current maximum Imited to 1 s switching at zero current maximum Imited to 10 s switching at zero current maximum Imited to 10 s switching at zero current maximum Imited to 10 s switching at zero current maximum Imited to 10 s switching at zero current maximum Imited to 10 s switching at zero current maximum Imited to 10 s switching at zero current maximum Imited to 10 s switching at zero current maximum Imited to 10 s switching at zero current maximum Imited to 60 s switching at zero curren	111 A; Use minimum cross-section acc. to AC-1 rated value 86 A; Use minimum cross-section acc. to AC-1 rated value 66 A; Use minimum cross-section acc. to AC-1 rated value 55 A; Use minimum cross-section acc. to AC-1 rated value 10 000 1/h 1 000 1/h 750 1/h 750 1/h
Imited to 1 s switching at zero current maximum Imited to 5 s switching at zero current maximum Imited to 10 s switching at zero current maximum Imited to 30 s switching at zero current maximum Imited to 60 s switching at zero current maximum Imited to 60 s switching at zero current maximum Imited to 60 s switching at zero current maximum Imited to 60 s switching at zero current maximum Imited to 30 s switching at zero current maximum Imited to 30 s switching at zero current maximum Imited to 1 s switching at zero current maximum Imited to 10 s switching at zero current maximum Imited to 10 s switching at zero current maximum Imited to 10 s switching at zero current maximum Imited to 10 s switching at zero current maximum Imited to 10 s switching at zero current maximum Imited to 10 s switching at zero current maximum Imited to 10 s switching at zero current maximum Imited to 10 s switching at zero current maximum Imited to 60 s switching at zero curren	111 A; Use minimum cross-section acc. to AC-1 rated value 86 A; Use minimum cross-section acc. to AC-1 rated value 66 A; Use minimum cross-section acc. to AC-1 rated value 55 A; Use minimum cross-section acc. to AC-1 rated value 10 000 1/h 1 000 1/h 750 1/h 750 1/h
Imited to 1 s switching at zero current maximum Imited to 5 s switching at zero current maximum Imited to 10 s switching at zero current maximum Imited to 30 s switching at zero current maximum Imited to 60 s switching at zero current maximum Imoload switching frequency Implication at AC Imaximum Implication at AC-1 maximum Implication at AC-2 maximum Implication at AC-3 maximum Implication at AC-4 maximum Implication	111 A; Use minimum cross-section acc. to AC-1 rated value 86 A; Use minimum cross-section acc. to AC-1 rated value 66 A; Use minimum cross-section acc. to AC-1 rated value 55 A; Use minimum cross-section acc. to AC-1 rated value 10 000 1/h 1 000 1/h 750 1/h 750 1/h 250 1/h
Imited to 1 s switching at zero current maximum Imited to 5 s switching at zero current maximum Imited to 10 s switching at zero current maximum Imited to 30 s switching at zero current maximum Imited to 60 s switching at zero current maximum Imited to 60 s switching at zero current maximum Imited to 60 s switching at zero current maximum Imited to 60 s switching at zero current maximum Imited to 30 s switching at zero current maximum Imited to 60 s switching at zero current maximum Imited to 1 s switching at zero current maximum Imited to 10 s switching at zero current maximum Imited to 10 s switching at zero current maximum Imited to 10 s switching at zero current maximum Imited to 10 s switching at zero current maximum Imited to 10 s switching at zero current maximum Imited to 10 s switching at zero current maximum Imited to 10 s switching at zero current maximum Imited to 10 s switching at zero current maximum Imited to 60 s switching at zero current maximum Imited to 60 s switching at zero current maximum Imited to 60 s switching at zero current maximum Imited to 60 s switching at zero current maximum Imited to 10 s switching at zero current maximum Imited to 10 s switching at zero current maximum Imited to 10 s switching at zero current maximum Imited to 60 s switching at zero current maximum Imited to 60 s switching at zero current maximum Imited to 60 s switching at zero current maximum Imited to 60 s switching at zero current maximum Imited to 60 s switching at zero current maximum Imited to 60 s switching at zero current maximum Imited to 60 s switching at zero current maximum Imited to 60 s switching at zero current maximum Imited to 60 s switching at zero current maximum Imited to 60 s switching at zero current maximum Imited to 60 s switching at zero current maximum Imited to 60 s switching at zero current maximum Imited to 60 s switching at zero current maximum Imited to 60 s switching at zero current maximum Imited to 60 s switching at zero current maximum Imited to 60 s switching at zero curren	111 A; Use minimum cross-section acc. to AC-1 rated value 86 A; Use minimum cross-section acc. to AC-1 rated value 66 A; Use minimum cross-section acc. to AC-1 rated value 55 A; Use minimum cross-section acc. to AC-1 rated value 10 000 1/h 1 000 1/h 750 1/h 750 1/h 250 1/h
Imited to 1 s switching at zero current maximum Imited to 5 s switching at zero current maximum Imited to 10 s switching at zero current maximum Imited to 30 s switching at zero current maximum Imited to 60 s switching at zero current maximum Imited to 60 s switching at zero current maximum Imited to 60 s switching at zero current maximum Imited to 60 s switching at zero current maximum Imited to 60 s switching at zero current maximum Imited to 60 s switching at zero current maximum Imited to 10 s switching at zero curre	111 A; Use minimum cross-section acc. to AC-1 rated value 86 A; Use minimum cross-section acc. to AC-1 rated value 66 A; Use minimum cross-section acc. to AC-1 rated value 55 A; Use minimum cross-section acc. to AC-1 rated value 10 000 1/h 1 000 1/h 750 1/h 750 1/h 250 1/h AC
Imited to 1 s switching at zero current maximum Imited to 5 s switching at zero current maximum Imited to 10 s switching at zero current maximum Imited to 30 s switching at zero current maximum Imited to 60 s switching at zero current maximum Imited to 60 s switching at zero current maximum Imited to 60 s switching at zero current maximum Imited to 60 s switching at zero current maximum Imited to 60 s switching at zero current maximum Imited to 60 s switching at zero current maximum Imited to 60 s switching at zero current maximum Imited to 5 s switching at zero current maximum Imited to 5 s switching at zero current maximum Imited to 60 s switching at zero current maximum Imited to 5 s switching at zero current maximum Imited to 5 s switching at zero current maximum Imited to 60 s switching at zero current m	111 A; Use minimum cross-section acc. to AC-1 rated value 86 A; Use minimum cross-section acc. to AC-1 rated value 66 A; Use minimum cross-section acc. to AC-1 rated value 55 A; Use minimum cross-section acc. to AC-1 rated value 10 000 1/h 1 000 1/h 750 1/h 750 1/h 250 1/h AC
Imited to 1 s switching at zero current maximum Imited to 5 s switching at zero current maximum Imited to 10 s switching at zero current maximum Imited to 30 s switching at zero current maximum Imited to 60 s switching at zero current maximum Imited to 60 s switching at zero current maximum Imited to 60 s switching at zero current maximum Imited to 60 s switching at zero current maximum Imited to 60 s switching at zero current maximum Imited to 60 s switching at zero current maximum Imited to 60 s switching at zero current maximum Imited to 5 s switching at zero current maximum Imited to 5 s switching at zero current maximum Imited to 5 s switching at zero current maximum Imited to 5 s switching at zero current maximum Imited to 5 s switching at zero current maximum Imited to 60 s switching at zero current ma	111 A; Use minimum cross-section acc. to AC-1 rated value 86 A; Use minimum cross-section acc. to AC-1 rated value 66 A; Use minimum cross-section acc. to AC-1 rated value 55 A; Use minimum cross-section acc. to AC-1 rated value 10 000 1/h 1 000 1/h 750 1/h 750 1/h 250 1/h AC
Imited to 1 s switching at zero current maximum Imited to 5 s switching at zero current maximum Imited to 10 s switching at zero current maximum Imited to 30 s switching at zero current maximum Imited to 60 s switching at zero current maximum Imited to 60 s switching at zero current maximum Imited to 60 s switching at zero current maximum Imited to 60 s switching at zero current maximum Imited to 60 s switching at zero current maximum Imited to 60 s switching at zero current maximum Imited to 60 s switching at zero current maximum Imited to 60 s switching at zero current maximum Imited to 60 s switching at zero current maximum Imited to 5 s switching at zero current maximum Imited to 5 s switching at zero current maximum Imited to 5 s switching at zero current maximum Imited to 60 s switching at zero current	111 A; Use minimum cross-section acc. to AC-1 rated value 86 A; Use minimum cross-section acc. to AC-1 rated value 66 A; Use minimum cross-section acc. to AC-1 rated value 55 A; Use minimum cross-section acc. to AC-1 rated value 10 000 1/h 1 000 1/h 750 1/h 750 1/h 250 1/h AC 230 V 230 V
Imited to 1 s switching at zero current maximum Imited to 5 s switching at zero current maximum Imited to 10 s switching at zero current maximum Imited to 30 s switching at zero current maximum Imited to 60 s switching at zero current maximum Imited to 60 s switching at zero current maximum Imited to 60 s switching at zero current maximum Imited to 60 s switching at zero current maximum Imited to 60 s switching at zero current maximum Imited to 60 s switching at zero current maximum Imited to 60 s switching at zero current maximum Imited to 60 s switching at zero current maximum Imited to 5 s switching at zero current maximum Imited to 5 s switching at zero current maximum Imited to 5 s switching at zero current maximum Imited to 5 s switching at zero current maximum Imited to 60 s switching at zero current m	111 A; Use minimum cross-section acc. to AC-1 rated value 86 A; Use minimum cross-section acc. to AC-1 rated value 66 A; Use minimum cross-section acc. to AC-1 rated value 55 A; Use minimum cross-section acc. to AC-1 rated value 10 000 1/h 1 000 1/h 750 1/h 750 1/h 250 1/h AC 230 V 230 V 0.8 1.1
Imited to 1 s switching at zero current maximum Imited to 5 s switching at zero current maximum Imited to 10 s switching at zero current maximum Imited to 30 s switching at zero current maximum Imited to 60 s switching at zero current maximum Imited to 60 s switching at zero current maximum Imited to 60 s switching at zero current maximum Imited to 60 s switching at zero current maximum Imited to 60 s switching at zero current maximum Imited to 60 s switching at zero current maximum Imited to 60 s switching at zero current maximum Imited to 5 s switching at zero current maximum Imited to 5 s switching at zero current maximum Imited to 5 s switching at zero current maximum Imited to 5 s switching at zero current maximum Imited to 5 s switching at zero current maximum Imited to 5 s switching at zero current maximum Imited to 60 s switching at zero current maximum Imited to 60 s switching at zero current maximum Imited to 5 s switching at zero current maximum Imited to 5 s switching at zero current maximum Imited to 60 s switching at zero current maxim	111 A; Use minimum cross-section acc. to AC-1 rated value 86 A; Use minimum cross-section acc. to AC-1 rated value 66 A; Use minimum cross-section acc. to AC-1 rated value 55 A; Use minimum cross-section acc. to AC-1 rated value 10 000 1/h 1 000 1/h 750 1/h 750 1/h 250 1/h AC 230 V 230 V 0.8 1.1
Imited to 1 s switching at zero current maximum Imited to 5 s switching at zero current maximum Imited to 10 s switching at zero current maximum Imited to 30 s switching at zero current maximum Imited to 60 s switching at zero current maximum Imited to 60 s switching at zero current maximum Imited to 60 s switching at zero current maximum Imited to 60 s switching at zero current maximum Imited to 60 s switching at zero current maximum Imited to 60 s switching at zero current maximum Imited to 60 s switching at zero current maximum Imited to 60 s switching at zero current maximum Imited to 5 s switching at zero current maximum Imited to 60 s switching at zero curren	111 A; Use minimum cross-section acc. to AC-1 rated value 86 A; Use minimum cross-section acc. to AC-1 rated value 66 A; Use minimum cross-section acc. to AC-1 rated value 55 A; Use minimum cross-section acc. to AC-1 rated value 10 000 1/h 1 000 1/h 750 1/h 750 1/h 250 1/h AC 230 V 230 V 0.8 1.1 0.85 1.1
 limited to 1 s switching at zero current maximum limited to 5 s switching at zero current maximum limited to 10 s switching at zero current maximum limited to 30 s switching at zero current maximum limited to 60 s switching at zero current maximum no-load switching frequency at AC at AC operating frequency at AC-1 maximum at AC-2 maximum at AC-3 maximum at AC-4 maximum Control circuit/ Control type of voltage of the control supply voltage control supply voltage at AC at 50 Hz rated value operating range factor control supply voltage rated value of magnet coil at AC at 50 Hz at 60 Hz apparent pick-up power of magnet coil at AC at 50 Hz at 60 Hz 	111 A; Use minimum cross-section acc. to AC-1 rated value 86 A; Use minimum cross-section acc. to AC-1 rated value 66 A; Use minimum cross-section acc. to AC-1 rated value 55 A; Use minimum cross-section acc. to AC-1 rated value 10 000 1/h 1 000 1/h 750 1/h 750 1/h 250 1/h AC 230 V 230 V 0.8 1.1 0.85 1.1
 limited to 1 s switching at zero current maximum limited to 5 s switching at zero current maximum limited to 10 s switching at zero current maximum limited to 30 s switching at zero current maximum limited to 60 s switching at zero current maximum no-load switching frequency at AC at AC a maximum at AC-2 maximum at AC-3 maximum at AC-4 maximum control circuit/ Control type of voltage of the control supply voltage control supply voltage at AC at 50 Hz rated value at 60 Hz rated value at 50 Hz at 50 Hz at 60 Hz apparent pick-up power of magnet coil at AC at 50 Hz 	111 A; Use minimum cross-section acc. to AC-1 rated value 86 A; Use minimum cross-section acc. to AC-1 rated value 66 A; Use minimum cross-section acc. to AC-1 rated value 55 A; Use minimum cross-section acc. to AC-1 rated value 10 000 1/h 1 000 1/h 750 1/h 750 1/h 250 1/h AC 230 V 230 V 0.8 1.1 0.85 1.1
Imited to 1 s switching at zero current maximum Imited to 10 s switching at zero current maximum Imited to 10 s switching at zero current maximum Imited to 30 s switching at zero current maximum Imited to 60 s switching at zero current maximum Imited to 60 s switching at zero current maximum Imited to 60 s switching at zero current maximum Imited to 60 s switching at zero current maximum Imited to 60 s switching at zero current maximum Imited to 60 s switching at zero current maximum Imited to 60 s switching at zero current maximum Imited to 5 s switching at zero current maximum Imited to 60 s switching at zero curre	111 A; Use minimum cross-section acc. to AC-1 rated value 86 A; Use minimum cross-section acc. to AC-1 rated value 66 A; Use minimum cross-section acc. to AC-1 rated value 55 A; Use minimum cross-section acc. to AC-1 rated value 10 000 1/h 1 000 1/h 750 1/h 750 1/h 250 1/h AC 230 V 230 V 0.8 1.1 0.85 1.1

apparent holding power of magnet coil at AC	
• at 50 Hz	4.2 V·A
• at 60 Hz	3.3 V·A
inductive power factor with the holding power of the coil	
● at 50 Hz	0.25
● at 60 Hz	0.25
closing delay	
• at AC	9 35 ms
opening delay	
• at AC	3.5 14 ms
arcing time	10 15 ms
control version of the switch operating mechanism	Standard A1 - A2
Auxiliary circuit	
number of NO contacts for auxiliary contacts instantaneous contact	1
operational current at AC-12 maximum	10 A
operational current at AC-15	
• at 230 V rated value	10 A
• at 400 V rated value	3 A
• at 500 V rated value	2 A
at 690 V rated value	1 A
operational current at DC-12	
• at 24 V rated value	10 A
 at 48 V rated value 	6 A
 at 60 V rated value 	6 A
 at 110 V rated value 	3 A
 at 125 V rated value 	2 A
 at 220 V rated value 	1 A
at 600 V rated value	0.15 A
operational current at DC-13	
 at 24 V rated value 	10 A
 at 48 V rated value 	2 A
 at 60 V rated value 	2 A
 at 110 V rated value 	1 A
 at 125 V rated value 	0.9 A
 at 220 V rated value 	0.3 A
 at 600 V rated value 	0.1 A
contact reliability of auxiliary contacts	1 faulty switching per 100 million (17 V, 1 mA)
UL/CSA ratings	
full-load current (FLA) for 3-phase AC motor	
at 480 V rated value	7.6 A
at 600 V rated value	9 A
yielded mechanical performance [hp]	
 for single-phase AC motor 	
— at 110/120 V rated value	0.33 hp
— at 230 V rated value	1 hp
• for 3-phase AC motor	
— at 200/208 V rated value	2 hp
— at 220/230 V rated value	3 hp
— at 460/480 V rated value	5 hp
— at 575/600 V rated value	7.5 hp
contact rating of auxiliary contacts according to UL	A600 / Q600
Short-circuit protection	
design of the fuse link	
for short-circuit protection of the main circuit	
 with type of coordination 1 required 	gG: 35A (690V,100kA), aM: 20A (690V,100kA), BS88: 35A (415V,80kA)
— with type of assignment 2 required	gG: 20A (690V,100kA), aM: 16A (690V, 100kA), BS88: 20A (415V, 80kA)
	,

stallation/ mounting/ dimensions	
nounting position	+/-180° rotation possible on vertical mounting surface; can be tilted forward and backward by +/- 22.5° on vertical mounting surface
astening method	screw and snap-on mounting onto 35 mm standard mounting rail according to DIN EN 60715
side-by-side mounting	Yes
neight	70 mm
vidth	45 mm
lepth	73 mm
equired spacing	
with side-by-side mounting	
— forwards	10 mm
— upwards	10 mm
— downwards	10 mm
— at the side	0 mm
for grounded parts	
— forwards	10 mm
— upwards	10 mm
— at the side	6 mm
— downwards	10 mm
for live parts	
— forwards	10 mm
— upwards	10 mm
— downwards	10 mm
— at the side	6 mm
onnections/ Terminals	
ype of electrical connection	
for main current circuit	spring-loaded terminals
for auxiliary and control circuit	spring-loaded terminals
at contactor for auxiliary contacts	Spring-type terminals
of magnet coil	Spring-type terminals
ype of connectable conductor cross-sections	Opinig-type terminals
• for main contacts	
— solid	2v (0.5 4 mm²)
solid solid or stranded	2x (0.5 4 mm²)
	2x (0,5 4 mm²) 2x (0.5 2.5 mm²)
finely stranded with core end processing	
— finely stranded without core end processing	2x (0.5 2.5 mm²)
at AWG cables for main contacts connectable conductor cross-section for main contacts.	2x (20 12)
contacts	0.5 4 mm²
• solid	0.5 4 mm²
stranded finely stranded with core and processing	0.5 4 mm ²
finely stranded with core end processing finely stranded without core and processing	0.5 2.5 mm ²
finely stranded without core end processing	0.5 2.5 mm ²
connectable conductor cross-section for auxiliary contacts	
solid or stranded	0.5 4 mm²
finely stranded with core end processing	0.5 2.5 mm²
finely stranded without core end processing	0.5 2.5 mm²
ype of connectable conductor cross-sections	
for auxiliary contacts	
	2x (0,5 4 mm²)
— solid or stranded	
— solid or stranded	
— solid or stranded— finely stranded with core end processing	2x (0.5 2.5 mm²)
— solid or stranded	

20 ... 12 • AWG number as coded connectable conductor cross section for auxiliary contacts Safety related data B10 value with high demand rate acc. to SN 31920 1 000 000 proportion of dangerous failures • with low demand rate acc. to SN 31920 40 % • with high demand rate acc. to SN 31920 73 % failure rate [FIT] with low demand rate acc. to SN 31920 100 FIT product function • mirror contact acc. to IEC 60947-4-1 Yes; with 3RH29 T1 value for proof test interval or service life acc. to 20 y **IEC 61508** IP20 protection class IP on the front acc. to IEC 60529 touch protection on the front acc. to IEC 60529 finger-safe, for vertical contact from the front suitability for use safety-related switching OFF

Certificates/ approvals

General Product Approval









<u>KC</u>





Declaration of Conformity

Test Certificates

Marine / Shipping



Miscellaneous

Special Test Certificate Type Test
Certificates/Test
Report





Marine / Shipping















Confirmation

other



Confirmation

Further information

Information- and Downloadcenter (Catalogs, Brochures,...)

https://www.siemens.com/ic10

Industry Mall (Online ordering system)

https://mall.industry.siemens.com/mall/en/en/Catalog/product?mlfb=3RT2016-2AP01

Cax online generator

http://support.automation.siemens.com/WW/CAXorder/default.aspx?lang=en&mlfb=3RT2016-2AP01

Service&Support (Manuals, Certificates, Characteristics, FAQs,...)

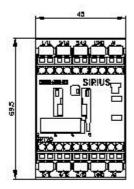
https://support.industry.siemens.com/cs/ww/en/ps/3RT2016-2AP01

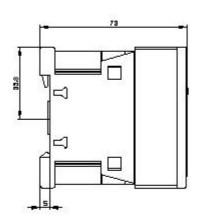
Image database (product images, 2D dimension drawings, 3D models, device circuit diagrams, EPLAN macros, ...)

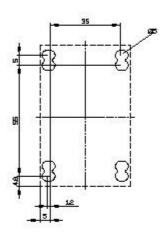
 $\underline{\text{http://www.automation.siemens.com/bilddb/cax_de.aspx?mlfb=3RT2016-2AP01\&lang=en}}$

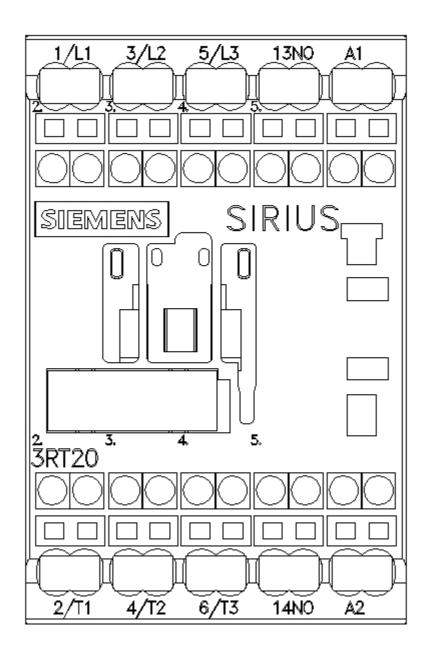
Characteristic: Tripping characteristics, I2t, Let-through current

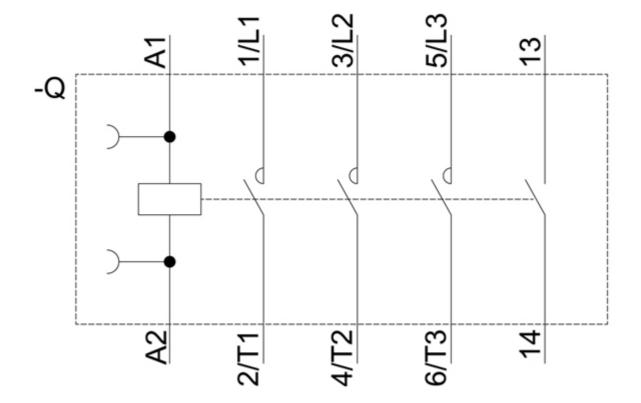
https://support.industry.siemens.com/cs/ww/en/ps/3RT2016-2AP01/char











last modified: 1/18/2021 ☑