# **RG Metal Cylinder Single-Phase Filters**



### **Overview**

The KEMET RG aluminum metal cylinder filters cover single-phase requirements. These filters are optimized for conduction noise. Their input/output terminals are Faston® type.

### **Applications**

- · Industrial equipment
- · Electronic equipment

### **Benefits**

- · Single-phase 250 VAC
- · Current 8 A
- Operating temperature range from -25°C to +55°C
- UL or UL and TÜV approved versions available
- · RoHS compliant

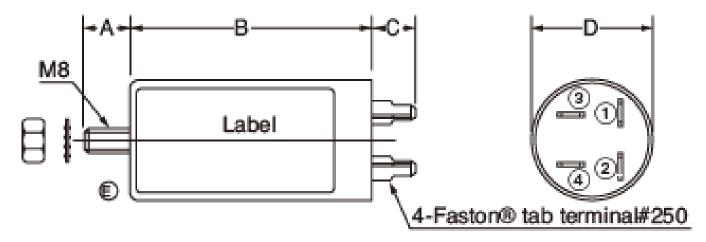


## **Part Number System**

RG-	2	08	F
Series	Phase	Rated Current (A)	Specification
RG	2 = Single-phase	0x = 0x A	F = High inductance F2 = Compact



### **Dimensions - Millimeters**



Faston® is a registered trademark of Tyco Electronics AMP.

Part Number	A	В	С	D
RG-208F	10	90	10	50
RG-208F2	12	60	13	

## **Environmental Compliance**

KEMET RG EMI-RFI Filters comply with EU RoHS Directive 2011/65/EU and (EU) 2015/863. Products that fall under the exemptions listed in below table are also included.



Part Number	RoHS Compliant	RoHS Exemption Code		
RG-208F	Yes	7(c)-I		
RG-208F2	Yes	7(c)-I		

Code	Exemption
7(c)-l	Electrical and electronic components containing lead in a glass or ceramic other than dielectric ceramic in capacitors, e.g. piezoelectronic devices, or in a glass or ceramic matrix compound



# **Approvals**

<b>Certification Body</b>	File Number	Part Number		
UL	E59551	RG-208F2		
TÜV Rheinland	R50006637	RG-208F		
Japan Ltd.	R50013629	RG-208F2		

### **Performance Characteristics**

Item	Performance Characteristics	
Rated Voltage	250 V	
Rated Current	8 A	
Withstanding Voltage	1,500 VAC (1 minute, line to ground)	
Insulation Resistance	300 MΩ minimum at 500 VDC (1 minute, line to ground)	
Leakage Current	1 mA maximum at 250 V/60 Hz	
Input/Output Terminal Type	Faston®	
Operating Temperature Range	-25°C to +55°C (not including self temperature rise)	

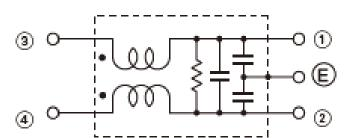
# Table 1 - Ratings & Part Number Reference

Part Number	Phase	Rated Voltage AC/DC (V)	Rated Current AC/DC (A)	Leakage Current at 250 V/60 Hz (mA) Maximum	Temperature Rise (K) Maximum	Operating Temperature Range	Terminal Type	Approval	Weight (g)
RG-208F	Single-phase	250	8	1	55	-25°C to +55°C	Faston®	ΤÜV	320
RG-208F2	Single-phase	250	8	1	55	-25°C to +55°C	Faston®	UL and TÜV	220

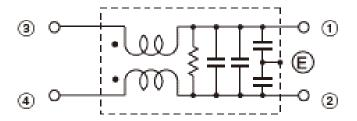


## **Circuit Diagram**

#### **RG-208F**

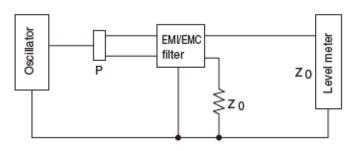


#### **RG-208F2**



Note: (E) represents a screw installation porion (M8)

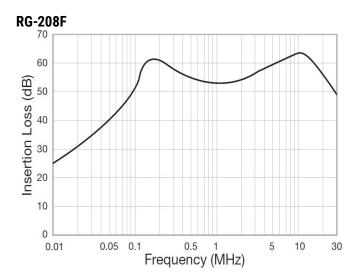
### **Measuring Circuit - Common Mode**

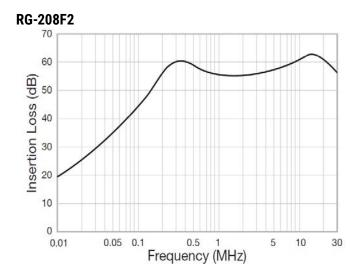


P: Power divider Z 0:50Ω



### **Attenuation (Static Characteristics)**





### **Packaging**

Part Type	Packaging Type	Pieces per Box	
RG-2**F*	Tray	25	

## **Handling Precautions**

#### **Precautions for product storage**

EMI-RFI Filters should be stored in normal working environments. While the filters themselves are quite robust in other environments, solderability will be degraded by exposure to high temperatures, high humidity, corrosive atmospheres, and long term storage.

KEMET recommends that maximum storage temperature not exceed 40°C, maximum storage humidity not exceed 70% relative humidity, and atmospheres should be free of chlorine and sulfur bearing compounds. Temperature fluctuations should be minimized to avoid condensation on the parts. Also, avoid storage near strong magnetic fields as this might magnetize the product.

EMI-RFI Filters' stock should be used promptly, preferably within 12 months of receipt.



### **KEMET Electronics Corporation Sales Offices**

For a complete list of our global sales offices, please visit www.kemet.com/sales.

#### **Disclaimer**

All product specifications, statements, information and data (collectively, the "Information") in this datasheet are subject to change. The customer is responsible for checking and verifying the extent to which the Information contained in this publication is applicable to an order at the time the order is placed. All Information given herein is believed to be accurate and reliable, but it is presented without guarantee, warranty, or responsibility of any kind, expressed or implied.

Statements of suitability for certain applications are based on KEMET Electronics Corporation's ("KEMET") knowledge of typical operating conditions for such applications, but are not intended to constitute – and KEMET specifically disclaims – any warranty concerning suitability for a specific customer application or use. The Information is intended for use only by customers who have the requisite experience and capability to determine the correct products for their application. Any technical advice inferred from this Information or otherwise provided by KEMET with reference to the use of KEMET's products is given gratis, and KEMET assumes no obligation or liability for the advice given or results obtained.

Although KEMET designs and manufactures its products to the most stringent quality and safety standards, given the current state of the art, isolated component failures may still occur. Accordingly, customer applications which require a high degree of reliability or safety should employ suitable designs or other safeguards (such as installation of protective circuitry or redundancies) in order to ensure that the failure of an electrical component does not result in a risk of personal injury or property damage.

Although all product-related warnings, cautions and notes must be observed, the customer should not assume that all safety measures are indicted or that other measures may not be required.

When providing KEMET products and technologies contained herein to other countries, the customer must abide by the procedures and provisions stipulated in all applicable export laws and regulations, including without limitation the International Traffic in Arms Regulations (ITAR), the US Export Administration Regulations (EAR) and the Japan Foreign Exchange and Foreign Trade Act.